

Industry Internet of Things Security Framework (IISF)

An Industry IoT Framework Publication

Version 2.0-2023-06-12

Keao Caindec (Farallon Technology Group), Marcellus Buchheit (Wibu-Systems), Bassam Zarkout (IGnPower), Sven Schrecker (Amazon Web Services), Frederick Hirsch (Upham Security), Isaac Dungana (Red Alert Labs), Robert Martin (MITRE), Mitch Tseng (Tseng Info)



CONTENTS

Part I: Introduction

1	Overview	11
	1.1 Purpose	11
	1.2 Scope	12
	1.3 Audience	12
	1.4 Terms and Definitions	12
	1.5 Conventions	12
	1.6 Relationship with Other IIC Resources and Activities	
2	Motivation	15
3	Key System Characteristics Enabling Trustworthiness	18
	3.1 Assurance of Key System Characteristics	18
	3.2 Security	
	3.3 Safety	
	3.4 Reliability	
	3.5 Resilience	
	3.6 Privacy	
	3.7 Trustworthy Systems	
_	• •	
4	Distinguishing Aspects of Securing the IIoT	
	4.1 Convergence of Information Technology and Operational Technology	
	4.2 Security Evolution in IT and OT	
	4.3 Regulatory Requirements and Standards in IT and OT	
	4.4 Brownfield Deployments in OT	
	4.5 Cloud Systems in the IIoT	
	4.6 Implications for Securing the IIoT	28
Pa	art II: The Business View	
5	Managing Risk	30
	5.1 Security Programs	
	5.2 Risk Assessments	
	5.2.1 OWASP IoT Attack Vectors	35
	5.2.2 STRIDE Threat Model	36
	5.3 Communicating Risk	37
	5.4 Ongoing Business Attention	
	5.5 Metrics and Key Performance Indicators	
	5.6 Management Considerations	
6	Permeation of Trust in the IIoT System Lifecycle	42
U	6.1 System Lifecycle	
	6.2 Roles in the Permeation of Trust	
	·	
	6.4 Trust at System Builder Roles	
	6.5 Trust at Component Builder Roles	4/

Part III: The Functional and Implementation Views

7	IISF F	uncti	onal View	52
	7.1	Secui	rity Building Blocks	. 52
	7.2	IIoT S	System, IIRA Functional View and IISF Functional View	. 53
	7.3	Endp	oint Protection	. 54
	7.4	Comr	munications and Connectivity Protection	. 56
	7.5	Secui	rity Monitoring and Analysis	. 58
	7.6	Secui	rity Configuration And Management	. 59
	7.7	Data	Protection	. 61
	7.8	Secui	rity Model and Policy	. 62
	7.9	From	Functional to Implementation View	. 64
8	Prote	ecting	Endpoints	66
	8.1	Secui	rity Threats and Vulnerabilities on Endpoints	. 67
	8.2		tectural Considerations for Protecting Endpoints	
	8.2	2.1	Endpoint Security Lifecycle	
	8.2	2.2	Hardware versus Software	. 71
	8.2	2.3	Brownfield Endpoint Considerations	. 73
	8.3	Endp	oint Physical Security	. 74
	8.4	Estab	olish Roots of Trust	. 75
	8.5	•	oint Identity	
	8.6	Endp	oint Access Control	. 77
	8.6	5.1	Endpoint Authentication	. 78
	8.6	5.2	Endpoint Communication Authorization	. 78
	8.7	Endp	oint Integrity Protection	
	8.7	7.1	Boot Process Integrity	
		7.2	Runtime Integrity	
	8.8	Endp	oint Data Protection	
		8.1	Data Confidentiality	
		8.2	Data Integrity	
	8.9	•	oint Monitoring and Analysis	
	8.10	-	oint Configuration and Management	
	8.11		tography Techniques for Endpoint Protection	
			tion Techniques for Endpoint Protection	
			Process isolation	
		12.2	Module Isolation	
		12.3	Virtual Isolation	
		12.4	Physical Isolation	
			urce-Constrained Device Considerations	
9	Prote		Communications and Connectivity	
	9.1	Crypt	tographic Protection of Communications & Connectivity	
		1.1	Security Controls in Communication and Connectivity Protocols	
	_	1.2	Building Blocks for Protecting Exchanged Content	
		1.3	Connectivity Standards and Security	
		1.4	Cryptographic Protection for Different Communications and Connectivity Paradigms .	
	9.2		mation Flow Protection	
	9.2	2.1	Controlling Information Flows in Brownfield Deployments	. 96

9.	2.2	Network Data Isolation	96
9.	2.3	Network Segmentation	97
9.	2.4	Gateways and Filtering	
9.	2.5	Network Firewalls	
9.	2.6	Unidirectional Gateways	101
9.	2.7	Network Access Control	
9.	2.8	Using Security Gateways To Protect Legacy Endpoints And Communication	
9.3	Wirele	ess considerations	
9.4		ty Model and Policies for Protecting Communication	
10 Secu	rity Mo	onitoring and Analysis	109
10.1	Monit	or	10 9
10	0.1.1	Capturing and Monitoring Security Data	111
10	0.1.2	Brownfield Monitoring	112
10	0.1.3	Supply Chain Integrity Monitoring	112
10	0.1.4	Secure Remote Logging	114
	10.1.4	.1 Logging And Event Monitoring	114
	10.1.4	.2 Protecting Sensitive Data	114
10.2	Analy	ze	114
10.3	-	115	
10	0.3.1	Prediction and pro-active management	115
10	0.3.2	Reactive Detection and Recovery	
10	0.3.3	Forensics and Root Cause Analysis	116
11 Cocu	rity Co	nfiguration and Management	
	_	ty Management Considerations in IT and OT	
		curity Management	
		urity Management	
		ty Policy Management	
	.4.1	Policy Authoring and Definition	
	L.4.1 L.4.2		
		Policy Assignment and Delivery	
	-	oint Security Configuration and Management	
		Operational Responsibility for Software Updates	
		Secure Software Updates	
		nunications Configuration and Management	
		Security Communications Channels	
	L.6.2	Key Management & Endpoint Identity Management	
	L.6.3	Key Management	
	L.6.4	Identity Management	
	L.6.5	Enrollment Phase	
		Credential Management Phase	
	L.6.7	Entity Authentication Phase	
11.7	•	oint Security Configuration Lifecycle	
11.8		ction of Security Configuration and Management Data	
11.9	Mode	l and Policy for Security Management	139
12 The I	Future	of IIoT Security	140
12.1	Edge (Computing	140
12.2	Decen	tralized Security Management	141

12.3 Industrial AI, Machine Learning and Analytics	142
12.4 Quantum Computing	143
12.5 Distributed Ledger	
12.6 Zero Trust Architecture	144
12.7 Summary	146
Annexes	
Annex A Industrial Security Standards	147
A.1 Role of Standards and Compliance in Security	147
A.2 Common Standards and Regulation	148
A.3 Methodologies to Assess Security Programs	149
A.4 Standards for Evaluating Security Products	150
A.4.1 Common Criteria	150
A.4.2 Federal Information Processing Standard (FIPS)	151
A.5 Safety Standards and Their Relationship with Security	151
A.6 Privacy Standards, Frameworks and Regulation	152
A.6.1 ISO/IEC AND NIST Privacy Standards	152
A.6.2 Privacy Frameworks	152
A.6.3 Privacy Regulations	153
A.7 Protocol Resources	153
A.8 Cloud Security Standards	154
A.9 Standard Repositories	155
A.10 Supply Chain Integrity Resources	155
Annex B Security Capabilities and Techniques Tables	157
Annex C Revision History	162
Annex D Acronyms	163
Annex E Glossary	167
Annex F References	168
Authors and Legal Notice	189
Index	190

FIGURES

Figure 1-1: IIC Resources and Activities Organization	13
Figure 2-1: Convergence of IT and OT Trustworthiness	16
Figure 3-1: Trustworthiness of an IIoT System	23
Figure 4-1: IT/OT Convergence	25
Figure 5-1: IoT Security Maturity Model Domains, Subdomains and Practices	33
Figure 5-2: IoT Security Maturity Model Comprehensiveness Levels	34
Figure 5-3 Trustworthiness Management Considerations	40
Figure 6-1: Permeation of Trust	42
Figure 6-2: Trust Relationship between Actors	43
Figure 6-3: Trust Relationship between Component Builders	48
Figure 7-1: Security Framework Functional Building Blocks	52
Figure 7-2: Alignment of IISF, IIRA Functional and IIoT System Views	54
Figure 7-3: Functional Breakdown for Endpoint Protection	55
Figure 7-4: Functional Breakdown for Communications and Connectivity Protection	57
Figure 7-5: Functional Breakdown for Security Monitoring and Analysis	58
Figure 7-6: Functional Breakdown for Security Configuration and Management	60
Figure 7-7: Functional Breakdown for Data Protection	61
Figure 7-8: Functional Breakdown for Security Model and Policy	63
Figure 8-1: Functional Breakdown for Endpoint Protection	66
Figure 8-2: Threats and Vulnerabilities to IIoT Endpoints	68
Figure 8-3: Hardware Root of Trust Options	72
Figure 8-4: Example of Tokenization in a Medical Record (pseudonymization)	83
Figure 8-5: Endpoint and Module Isolation Techniques	87
Figure 8-6: Virtual Isolation	89
Figure 9-1: Functional Breakdown for Communications and Connectivity Protection	92
Figure 9-2: Communication and Connectivity Layers	93
Figure 9-3: Example of IIoT core Communication & Connectivity Standards	95
Figure 9-4: Hierarchical Communication Channels between IIoT Endpoints	97
Figure 9-5: Unidirectional Plant Historian Replication	102

Figure 9-6: A Reversible Unidirectional Gateway	103
Figure 9-7: Protecting Legacy Endpoints and Communication Links Using Gateways	106
Figure 10-1: Functional Breakdown for Security Monitoring and Analysis	109
Figure 10-2: Security Monitoring Special Considerations	112
Figure 10-3: Security Monitoring Data Analysis Variants	115
Figure 11-1: Functional Breakdown for Security Configuration and Management	118
Figure 11-2: Security Management for OT and IT	120
Figure 11-3: Operational and Security Management in OT	121
Figure 11-4: Policy Relationship	122
Figure 11-5: IIoT Management and Monitoring Feedback Loop	124
Figure 11-6: Hierarchical Communication Channels with Security	129
Figure 11-7: IIoT Identity Management Lifecycle	132
Figure 11-8: Endpoint Security Configuration Lifecycle	136
Figure 11-9: Users and Roles	137
Figure 11-10: Hierarchical Communication Channels with Security Controllers	138
Tables	
Table 8-1: Endpoint Objectives, Functions and Techniques (Chapter 8 Outline)	67
Table B-1: Cryptographic Techniques, their Objectives and Requirements	157
Table B-2: Techniques and Processes for Enabling System Integrity	158
Table B-3: Techniques and Processes for Enabling System Availability	159
Table B-4: Techniques and Processes for Enabling System Confidentiality	160
Table B-5: Techniques and Processes for Enabling System Access Control	161

This document is a revision to the 'Industrial Internet of Things, Industrial Internet Security Framework' (IISF). that was originally published in 2016. This document builds upon a detailed framework intended to create broad industry consensus on how to secure Industry Internet of Things (IIoT) systems.

This revised document includes updates to modernize IIoT security systems and approaches, see details in chapter 1, page 11.

The IIoT is being shaped by many participants from the energy, healthcare, manufacturing, transportation and public sectors, each of which needs to consider security. To avoid security hazards, especially as systems from different sectors interoperate and exploitation attempts are made in the gaps between them, it is important and urgent to build early consensus among the participants on IIoT security.

This work builds on 'Industry IoT Consortium (IIC): The Industrial Internet Reference Architecture' (IIRA)¹ that lays out the most important architecture subsystems, how they fit together and how they influence each other. Each of these subsystems must be made secure, as must the key system characteristics that bind them together into a trustworthy system.

This document extends naturally from a chapter in the IIRA describing security concerns. It moves into security-specific territory to ensure security is a fundamental part of the architecture, not bolted onto it.

This document has several parts that do not mirror the IIRA document structure exactly. Part I examines key system characteristics, how they should be assured together to create a trustworthy system, and what makes IIoT systems different from traditional IT systems.

Part II reviews security assessment for organizations, architectures and technologies. It outlines how to evaluate attacks as part of a risk analysis and highlights the many factors that should be considered, ranging from the endpoints and communications to management systems and the supply chains of the elements comprising the system. Different roles are identified that should be considered in conjunction with the key characteristics, including operational user, system and component builders. Each role offers different risk management perspectives that affect the decisions regarding security and privacy. This is related to the IoT Security Maturity Model, that provides a detailed model and guidance for IoT stakeholders to establish security maturity targets, perform assessments and create roadmaps to address maturity gaps in IoT systems. This allows them to make sense of the myriad governance, technical and operational considerations to manage security effectively that involves the various stakeholders.

Part III covers the functional and implementation view of the IIRA (and subsumes its usage view). It describes good practices for achieving confidentiality, integrity and availability, and considerations for trusting data when it is communicated and stored, as well as establishing trust in the code and overall execution environment. It also includes patterns for protecting against and limiting risks, including firewalls, separation of networks, separation of privilege,

¹ See [IIC-IIRA2022]

unidirectional gateways, identity management, cryptography, public key infrastructure and trusted execution environment.

The annexes cover topics that apply to specific segments of the security domain. Annex A at page 147 convers numerous guidelines, standards and regulations relating to protection of industry internet systems and discusses the role of standards and compliance in industy internet security. Annex B at page 157 lists some security techniques and processes, their mapping to important security objectives and their high-level requirements.

Part I: Introduction

An *Industry Internet of Things* (IIoT) system connects and integrates industrial control systems with enterprise systems, business processes and analytics. An IIoT system enables significant advances in optimizing decision-making, operations and collaborations among a large number of increasingly autonomous control systems.

These systems differ from traditional industrial control systems by being connected extensively to other systems and people, increasing their diversity and scale. They also differ from traditional information technology (IT) systems in that they use IoT Devices, endpoints that interact with the physical world through sensing and actuating in an industry environment. These are typically systems that interact with the physical world where uncontrolled change can lead to hazardous conditions. This potential risk increases the importance of safety, reliability, privacy and resiliency beyond the levels expected in many traditional IT environments. Such IIoT systems may also have data flows that include multiple intermediary organizations, requiring security approaches beyond simple approaches such as link encryption. Having long lifetimes, IIoT systems include legacy installations and are regulated because human health and safety is at risk. The cultures of operational and information technology worlds differ, leading to a need to integrate these cultures for IIoT systems. All of these differences have implications on how these systems need to be secured.

Part I examines key system characteristics, clarifying how they should each be assured and assured together to create a trustworthy system appropriate for IIoT systems, taking into account what makes these systems different.

1 OVERVIEW

This document provides enhancements to existing implementations and new implementations. It provides guidance for improving organizational approaches, processes and the use of technologies for creating a trustworthy system.

This revised document includes the following updates to modernize IIoT security systems and approaches:

- Additional content regarding trustworthiness based on the IIC Industrial IoT Trustworthiness Framework Foundations (2021)¹,
- Further explanation of the IIC IoT Security Maturity Model (SMM) to help organizations to improve confidence in their security systems and processes,
- More detailed guidance on endpoint protection, including information on hardwarebased security, key and certificate management and secure boot,
- Additional guidance on securing wireless communications,
- Significant expansion of the considerations and guidance for security and configuration management of IT and OT security systems,
- Future considerations for securing IIoT systems,
- Significant modernization of diagrams based on updated considerations,
- Refreshed references.

Subsequent revisions of this document may consider additional details or topics as needed.

1.1 Purpose

The purpose of this document, 'Industry Internet of Things: Security Framework' (<u>IISF</u>) is to identify, explain and position security-related architectures, designs and technologies, as well as identify procedures relevant to trustworthy Industry Internet of Things (<u>IIoT</u>) systems. It describes their security characteristics, technologies and techniques that should be applied, methods for addressing security, and how to gain assurance that the appropriate mix of issues have been addressed to meet stakeholders' expectations.

This document is also a reference for the Industry IoT Consortium's testbeds that already span verticals such as smart grid, transportation, industrial maintenance and others. The security evaluations of these testbeds will provide continuous feedback that will be used to update the information here in subsequent revisions of this document.

¹ See [IIC-TWFF2021]

1.2 SCOPE

This work is an expansion of the discussion on security in 'Industrial Internet Reference Architecture' (IIRA)¹. Readers should familiarize themselves with that document, as many of the terms and concepts used here are defined there.

This security framework identifies and explains how risks associated with security and privacy threats may be identified, evaluated and mitigated using technologies and processes. Privacy and other system characteristics are mentioned where it relates to specific security concerns within the document, but this document is not intended to be a tutorial on privacy, safety or other characteristics defined in the <u>IIRA</u>.

This document is informational in nature and not a normative technical specification. It does not contain specifications for conformance or compliance. Implementations may use a variety of mechanisms to address the concerns noted in the document.

1.3 AUDIENCE

The audience for this document includes owners, operators, system builders (system integrators or solution providers), component builders, business-decision makers, architects and any stakeholder with interest in security and related key system characteristics. Business decision makers can use this document to guide the development of interoperable technologies and solutions related to security, balancing it with other stakeholder requirements. Owner, operators and system and component builders can use it as a common starting point of system conception and design related to security.

1.4 TERMS AND DEFINITIONS

The '<u>IIC</u> Vocabulary'² provides terminology and definitions for this document and other <u>IIC</u> documents. All acronyms are listed in Annex D and are hyperlinked in the text, marked with dotted underlines.

The document refers to multiple standards' development organizations most commonly known by their acronyms. These include International Standards Organization (<u>ISO</u>), Institute of Electrical and Electronic Engineers (<u>IEEE</u>), International Electrotechnical Commission (<u>IEC</u>), Internet Engineering Task Force (<u>IETF</u>) or National Institute for Standards and Technology (<u>NIST</u>).

1.5 CONVENTIONS

Given that the document is non-normative, all 'must', 'may' and 'should' statements are to be interpreted as English language and not as in RFC 2119³.

¹ See [IIC-IIRA2022]

² See [IIC-IIV2022]

³ See [IETF-RFC2119]

1.6 RELATIONSHIP WITH OTHER IIC RESOURCES AND ACTIVITIES

The 'Industry Internet of Things Security Framework' (<u>IISF</u>) is one of many framework documents that extend from the <u>IIRA</u>¹. It provides a cohesive perspective of security behavior across the <u>IIRA</u> reference architecture views.



Figure 1-1: IIC Resources and Activities Organization

As shown by in Figure 1-1 the Security Framework (<u>IISF</u>) is part of a series of resources covering reference architecture, business strategy, frameworks, best practices, practitioner's guides, and use cases. The <u>IISF</u> addresses security as a key system characteristic within the context of trustworthiness and as a cross-cutting concern. This figure also shows how other activities complement the IISF in covering security related issues in the respective areas.

¹ See [IIC-IIRA2022]

Security design and implementation issues are covered in each of the technology specific documents, such as The Industrial Internet Reference Architecture (IIRA)¹, Connectivity Framework², Software Trustworthiness Best Practices³, Data Protection Best Practices⁴, Endpoint Security Best Practices, Trustworthiness Framework Foundations⁵ and IoT Security Maturity Model⁶ documents. Additionally, all security related terms used in this document and their respective definitions are provided in a common 'Industry Internet of Things: Vocabulary⁷ document.

¹ See [IIC-IIRA2022]

² See [IIC-IICF2022]

³ See [IIC-STBP2020]

⁴ See [IIC-DPBP2019]

⁵ See [IIC-TWFF2021]

⁶ See [IIC-SMMD2020] and [IIC-SMMP2020]

⁷ See [IIC-IIV2022]

2 MOTIVATION

<u>IIoT</u> systems connect and integrate industrial control systems with enterprise systems, business processes and analytics. This includes different types of control systems, a combination of control components that act together to exercise control in the physical world¹ and IoT Device endpoints.

Endpoints are components that have computational capabilities and network connectivity¹. IoT devices are endpoints that interact with the physical world through sensing or actuating¹. IoT sensors, also referred to as sensors, are IoT devices that observe properties of the physical world and convert them into a digital form¹. IoT actuators, also referred to as actuators, are IoT devices that can change a property of a physical entity in response to an input¹. IIoT systems differ from traditional industrial control systems by being connected extensively to other systems and people, increasing the diversity and scale of the systems. It is important to understand that even simple actuators and sensors become part of the IoT system when connected and can thus be open to attack.

Security is important to industrial systems. It is the property of being protected from unintended or unauthorized access, change or destruction ensuring availability, integrity and confidentiality¹. Historically, security in trustworthy industrial systems relied on physical separation and network isolation of vulnerable components, and on the obscurity of the design and access rules for critical control systems. Security was, and still is, enforced through physical locks, alarm systems and in some cases armed guards. The potential for human error or misuse was primarily through direct access and concerns focused on disrupting the safety and reliability of the system, with those risks mitigated by good design, analysis and reviews, thorough testing and training. Designers and operators rarely considered that these systems might one day be exposed to a global network, remotely accessible by many, from legitimate users to rogue nation-states. An attacker, a person deliberately exploiting vulnerabilities in technical and non-technical security controls in order to capture information without authorization or compromise information systems and networks, or to compromise <u>availability</u> to legitimate users of information system and network resources¹ is now a greater concern to industrial systems as well as IT systems.

Over the past few decades, increasingly affordable computing power, ubiquitous connectivity and evolving data analytics techniques have opened the door to convergence of control systems, business systems and the internet and Information Technology (IT) systems, comprising the entire spectrum of technologies for information processing, including software, hardware, communications technologies and related services. This convergence started small, initially being used for remote monitoring and management of systems, but quickly expanded to include mining and analyzing operations data for performance metrics to predict failures, optimize across fleets and perform remote software upgrades. This convergence has increased productivity, efficiency and performance of the existing operational processes and enabled the creation of new ways of leveraging operations data, thus delivering business value now and into the future.

¹ See [IIC-IIV2022]

But with these gains come risks. Operational Technology (OT) systems are hardware and software that detects or causes a change through the direct monitoring and/or control of physical devices, processes and events in the enterprise¹. Such systems that were originally designed to be isolated are now exposed to attacks of ever-increasing sophistication and the design assumptions of existing operational technology (OT) systems no longer apply. A successful attack on an <u>IloT</u> system has the potential to be as serious as the worst industrial accidents to date (e.g., Chernobyl and Bhopal), resulting in damage to the environment, injury or loss of human life. There is also risk of secondary damage such as disclosure of sensitive data, interruption of operations and destruction of systems during such an attack. The results of attacks on <u>IloT</u> systems may be widespread and comparable to large natural disasters but stemming from malicious intent. This will result in damage to brand and reputation, material economic loss and potential damage to critical infrastructure. With a geographically distributed <u>IloT</u> system, care must be taken to ensure that disruption of an isolated system does not cascade to have global effects.

Organizations must take these risks seriously; they must use their expertise to make their <u>IIoT</u> systems trustworthy. The use of sensors and actuators in an industry environment is not the typical Information Technology (<u>IT</u>) experience, nor are systems that span many organizations and organizational systems. <u>IT</u> and <u>OT</u> prioritize system characteristics differently. For example, resilience in <u>IT</u> is less important than in <u>OT</u>, and security is less important in <u>OT</u> than in <u>IT</u>, as illustrated in Figure 2-1. These characteristics interact with each other and can conflict with each other. In <u>IIoT</u> systems, these system characteristics must converge and be reconciled with each other into overall system *trustworthiness*. More detail on trustworthiness than given in this framework is provided in the IIC Trustworthiness Framework Foundations document.²

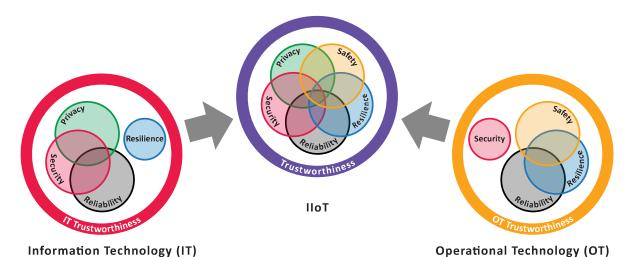


Figure 2-1: Convergence of IT and OT Trustworthiness

<u>IIoT</u> organizations must place increased importance on safety and resilience beyond the levels expected in many traditional <u>IT</u> environments. <u>IIoT</u> systems may also have data flows that include intermediaries and involve multiple organizations, requiring more sophisticated security

¹ See [IIC-IIV2022]

² See [IIC-TWFF2021]

approaches than, for example, link encryption. Unfortunately, IT departments rarely speak the same language as those concerned with control systems and OT. The two perceive risk differently, and they cannot be combined for positive gain without a balanced consideration of their differing motivations.

The highest priority of many <u>OT</u> systems is to ensure the safety of human life and the environment. The second and third priorities are often quality of production and meeting production targets, which depend on the reliability and resilience of the system. Reliability and resilience are required to prevent the interruption of society-critical services such as providing power, clean water, communications and transportation. Security is considered in <u>OT</u>; however, many systems have depended on physical security controls and complete network isolation, called an air gap. As systems are being connected to IoT devices and the cloud, security and privacy are increasing in importance.

By contrast, the highest priority of <u>IT</u> systems is security and privacy, together with reliability. Safety is rarely an issue, and resilience is reserved for specialized systems where business continuity is a motivating factor, for example for financial transactions.

This document offers a framework to balance the security-relevant considerations of the two different cultures, <u>OT</u> and <u>IT</u>. As each culture endeavors to create trustworthy systems that deal with their functional needs, environment, possible disturbances, system faults, human errors and attacks, the considerations need to be made explicit so that members of each can understand and appreciate the needs and motivations of the other.

3 Key System Characteristics Enabling Trustworthiness

An Industry Internet of Things (<u>IIoT</u>) system exhibits end-to-end characteristics that emerge as a result of the properties of its various components and the nature of their interactions. The five characteristics that most affect the trust decisions of an <u>IIoT</u> deployment are security, safety, reliability, resilience and privacy. These are referred to as *key system characteristics*. Others, for example, scalability, usability, maintainability, portability or composability may be important in general too but are not considered "key" in respect to trustworthiness. Each key system characteristic must be assured in its own way, but there are some common techniques.

3.1 ASSURANCE OF KEY SYSTEM CHARACTERISTICS

Assurance requires the collection and analysis of evidence that supports the design, construction, deployment and test of the system, and its activities in operation. The evidence must support the claim that the right mixture of innate system capabilities and compensating security controls to mitigate risks has been put in place.

Assurance includes risk analysis to identify hazards and prevent incidents or accidents. *Risk*, the effect of uncertainty on objectives, takes into consideration the likelihood of an event occurring along with the impact of that event if it were to occur. Rigorous product and system design, including design reviews and testing, intends to prevent faulty operations and improve system resilience to potential events identified in the risk analysis.

When making claims about what has been done to address specific attacks and weaknesses, public knowledge sources¹ should be used when possible so that discussion of these aspects can be grounded in common terminology and the same reference source(s).

Assurance cases structure the reasoning behind claimed security behavior, features or absence of vulnerability. They provide evidence about removal of weaknesses by means of protection mechanisms and security features and provide arguments supporting claims that key system characteristics have been met. Assurance cases demonstrate to stakeholders that their expectations for each key system characteristic have been met.²

An *abuse case* is a test that provides inappropriate inputs to determine how the system responds. Abuse cases are similar to use cases in that they make an interaction explicit; they differ in that the result of the interaction is harmful.³ Abuse tests that fail are evidence to support the claims. With appropriate misuse and abuse testing included in the assurance case, the stakeholders can gain confidence that attackers' influence has been limited. These cases can be used both for requirements analysis and testing.

A *threat model* is a systematic approach to the definition of potentially hazardous events and malicious attacks to the system. It begins with identifying the most important ways in which system behavior may be compromised. The types of security violations are then elaborated into

¹ Example of public sources include [CWE], [CAPEC], [OWASP], [WASC], [ATT-CK] and [CVE]

² See [NIST-7608]

See [ivi

concrete threats, and they may be validated using abuse cases. This top-down approach reveals other threats so that comprehensive security measures can be developed during system design, implementation, configuration and maintenance.

3.2 **SECURITY**

Security is the condition of the system being protected from unintended or unauthorized access, change or destruction.

The secure behavior of a system is a continuum, not a Boolean state. No <u>IIoT</u> system can behave securely in every context so the specific contexts deemed relevant must be explicitly stated along with the secure behavior that the stakeholders expect.

Assurance of security is often assessed in terms of risk. Elements of security risk include a threat (someone or something that is attempting to do harm), the targeted asset (that has a value), a potential vulnerability or weakness of the asset that the threat will exploit, and countermeasures that attempt to reduce the likelihood and impact of any security incidents.

The elements that need be upheld to provide the security of information and system assets are confidentiality, integrity and availability, often referred to by the acronym <u>CIA</u>.

Confidentiality is the property that information is not made available or disclosed to unauthorized individuals, entities or processes. Breaches of confidentiality can occur by word of mouth, printing, copying, emailing, or through software vulnerabilities that allow attackers to read or exfiltrate data. Data exfiltration is the unauthorized transfer of data read through exploits at another location under the control of the attacker. This data may be used for blackmailing or other purposes. Confidentiality controls include access control and encryption technologies.

Integrity ensures that improper information modification or destruction is guarded against. Integrity controls include hashes, checksums, anti-virus functionality, allowlisting and code signing that ensure there have been no changes to the system, code and elements controlling the physical processes of the system. Data integrity is the property that data has not been altered or destroyed in an unauthorized manner¹. Similarly, software application and device integrity must be protected to ensure the integrity of the system.

Availability is the property of on-demand, timely and reliable access to and use of information by an authorized user. The systems responsible for controlling the physical process should provide continuous control and oversight by human operators of the physical process. A human may need to intervene in the case of an attack, for example to shut the system down. Availability controls generally involve redundancy and engineering change control. Sometimes they include security activities that find and mitigate software vulnerabilities that create unreliable execution, visualization or resource consumption that negatively affect the systems.

¹ See [IIC-IIV2022]

In traditional operational technology (\underline{OT}) systems, availability has been considered paramount, followed by integrity, with confidentiality generally being the last consideration, leading to the acronym AIC (also known as the *security triad*).

3.3 SAFETY

Safety is the condition of the system operating without causing unacceptable risk of physical injury or damage to the health of people, either directly or indirectly, as a result of damage to property or to the environment.

Assurance of safety endeavors to eliminate both systematic and probabilistic failures. Traditional <u>OT</u> safety-assessment techniques focus on physical items and processes, then combine empirically derived component failure probabilities into total system risk. Risk analysis to identify hazards intends to prevent faulty operations and improve system resilience to unexpected events.

However, a software component always behaves exactly as it is programmed; it is not possible to make useful statistical characterizations of software failures. If a software component has never misbehaved during testing, it may not have been exposed to a sequence of inputs that would have uncovered the defect. Test coverage does not necessarily correlate to failure rate. Approaches for managing probabilistic failures do not address threats because adversaries will be able to exploit security-related systematic failures reliably once those vulnerabilities have been discovered.

Traditional efforts for industrial software focused on functional correctness and did not assume that an adversary was involved. In today's connected systems, a remote attacker is able to exploit weaknesses 1 to drive the system into an unsafe state. This contrasts sharply with traditional \underline{IT} security, where a security analysis of the threat and threat-actor skills and capabilities is used to determine the likelihood of weaknesses that can be exploited.

Many of the same tools, techniques and practices used to produce safety-critical software can also identify, remove and mitigate potential security weaknesses. Many safety regulations and guidance documents² require that the software used in safety-critical systems is rigorously validated and verified using, for example, full branch-coverage testing or even formal methods to uncover security issues. Rigorous software development practices can help developers identify and eliminate potential safety issues and security vulnerabilities.

3.4 RELIABILITY

Reliability is the ability of a system or component to perform its required functions under stated conditions for a specified period of time.

Reliability and availability are related. Reliability is the fraction of actual availability over scheduled availability, as affected by scheduled maintenance, updates, repairs and backups.

¹ For a public collection of weaknesses, see [CWE]

² For example, Positive Train Control (PTC), see [CFR-236]

These reduce availability, but they do not reduce reliability if properly scheduled. Reliability reflects how much a company can count on a system working when it's scheduled and expected to be working.

Assurance of reliability requires detailed understanding of the operational environment, the system's composition and how it was engineered and pre-fielded to establish the likelihood of failure. The parameters, configuration settings and physical attributes are needed for each element. Verification activities that test whether the planned values for these are implemented are also required. Uptime requirements and mean-time-to-failure are apportioned across the system and its components and captured in an assurance case. Operation of the system can compare the actual reliability of the system against claimed reliability.

Adding a connection to the internet can invalidate some security assumptions from when the original design was made. In addition, it can introduce new and potentially more complex interactions with other systems. Approaches that manage purely probabilistic-related reliability failures will fail to address threats because adversaries will be able to exploit security-related systematic failures reliably once those vulnerabilities have been discovered. By considering which reliability aspects an attacker could influence and designing the system and its security to address those types of attacks, the reliability of the system can be improved.

3.5 RESILIENCE

Resilience is the ability of a system or component to maintain an acceptable level of service in the face of disruption.

Often, resilience is achieved by designing the system so that failures are compartmentalized. If a single function fails it should not cause other functions to fail, and there should be alternate ways of performing the failed function in the design that can be invoked automatically, immediately and reliably.

Assurance of resilience adds physical or logical redundancy for elements and interconnections and provides for transfers to the alternate elements and connections when needed. Testing should be performed for normal and abnormal scenarios and examined as to whether an attacker could purposely disrupt a combination of components.

Software must also be able to transfer over to alternate functionality, implementations, configurations, locations or network segments that may have different weaknesses, so the same threats and hazards are not as disruptive to the replacement capabilities.¹

3.6 PRIVACY

Privacy is the characteristic that the access, usage and retention of information pertaining to a person or group of people are restricted.²

¹ See [NIST-800-160]

² An updated definition of that in [IIC-IIV2022] as suggested by the IIC vocabulary team at begin of 2023.

Assurance of privacy depends on whether stakeholders expect, or are legally required, to have information protected or controlled from certain uses. It is important to stay up to date with regulations and standards, such as the new framework for transatlantic data flows called the <u>EU-US</u> Privacy Shield and the <u>EU General Data Protection Regulation (GDPR)</u>¹.

In the <u>US</u>, the Federal Trade Commission (<u>FTC</u>) maintains many guidelines that apply in commercial environments. Rules apply to firms in healthcare, finance, education, auto sales, direct marketing, entertainment and consumer credit. In each case, firms must abide by specific guidelines. For example, in healthcare environments <u>HIPAA</u>² rules must be followed when handling patient-related information.

Care needs to be taken to minimize the use of data and to address risks associated with establishing the identity of parties when those identities should not be revealed. Identity might be revealed through the examination of metadata associated with the party (e.g. device fingerprinting) or the correlation of data about the party. Integrating <u>!!oT</u> systems might increase this risk. Security systems themselves might increase privacy risks by increasing the amount of data collected and associated with a party.

Privacy risks may increase as industrial systems are interconnected with other systems that contain sensitive data. For example, if a customer relationship management (<u>CRM</u>) system is integrated with a manufacturing system then information about the items produced for certain customers might be revealed through a security breach of either system. Additional risks may involve the inappropriate sharing and distribution of information by third parties, should they decide to share the sensitive data.

There are a number of frameworks that may apply, depending on regulation, but all may be useful in understanding privacy effects on business models. Examples are <u>GAPP</u> from <u>AICPA</u>, <u>PPTF</u> from <u>OECD</u>, <u>FIPPS</u> from <u>FTC</u> and 'Regulation 2016/679' from <u>EU</u>.³

3.7 TRUSTWORTHY SYSTEMS

A main stakeholder goal for a system is that it be trustworthy in respect to the key system characteristics. The importance of each key system characteristic to a given deployment is unique to each system and achieving one can conflict with achieving another. Interactions between the key system characteristics must be understood based on drivers such as regulatory compliance, business process and industry norms, not in isolation.

3 - -

¹ See [EU-GDPR]

² See [HHS-HIPAA]

³ See[AICPA-PMF], [OECD-PPTF], [FTC-FIPPS] and [EU-2016/679]

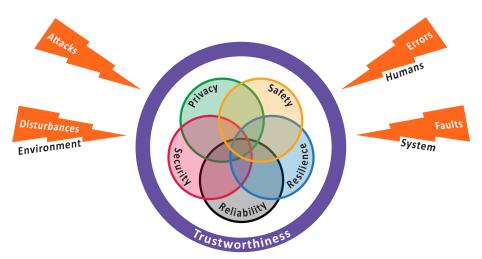


Figure 3-1: Trustworthiness of an IIoT System

Trustworthiness¹ is the degree of confidence one has that the system performs as expected with characteristics including <u>safety</u>, <u>security</u>, <u>privacy</u>, <u>reliability and resilience</u> in the face of environmental disturbances, human errors, system faults and attacks². The needs of <u>IT</u> and <u>OT</u> must both be met.

¹ Originally defined in [Schneider1998], again defined also in [NIST-CPS]

² See [IIC-IIV2022]

4 DISTINGUISHING ASPECTS OF SECURING THE HOT

Traditionally, the security of Information Technology (<u>IT</u>) and Operational Technology (<u>OT</u>) systems has been evaluated independently, but an Industry Internet of Things (<u>IIoT</u>) system is more than a simple merge of the two. Trustworthy <u>IIoT</u> systems require their security functions, processes and governance to be evaluated end-to-end across both <u>IT</u> and <u>OT</u>.

Aligning IT and OT security requires understanding the differences between them and their approaches to evaluating and protecting systems. Security, regulations and standards must evolve in both worlds and together to be effective. They can no longer focus narrowly.

4.1 Convergence of Information Technology and Operational Technology

In the past, there has been a strong separation between <u>IT</u> and <u>OT</u>. <u>IT</u> covers computer and communication systems common across industries. Software applications are people-centric, and risks are often low. Real-time behavior is usually bounded by human interaction times, for example, how long someone will wait for information to be displayed.

<u>OT</u>, on the other hand, is a combination of hardware (initially) and software (more recently) that collects information and causes changes in the physical world through the direct monitoring and control systems. Control of physical systems, unlike <u>IT</u> systems, are task-specific, customized, automated and require less user interaction. In <u>OT</u>, real-time behavior can be essential for correctness, which may affect the type of security controls implemented.

IT/OT convergence is the process of interweaving information technology (IT) and operational technology (OT) to create industry internet of things (IIoT) systems¹. Converging IT and OT involves a complex merge of their key system characteristics. Though many industrial systems are combining IT and OT to control devices by software, these systems are usually isolated on the OT side. Bringing these systems together modifies the security implementation both in IT and OT. For example, preserving information integrity stored in the cloud may affect OT system reliability and so becomes a matter of safety. If the control information stored in an IT system is modified without authorization due to incorrect security implementations, the OT system relying on these data may fail.

Convergence of <u>IT</u> and <u>OT</u> also brings different drivers and attitudes. Few <u>IT</u> specialists consider safety in their designs, while safety is the top priority in <u>OT</u>. <u>IT</u> generally focuses on cost reduction once quality requirements of the system are met and may not have the resources to improve the safety quality of the system. More generally, key system characteristics and their assurance have different priorities in the two worlds that must be reconciled.

This convergence requires that the various functions that execute in the <u>IIoT</u> system always be considered together. It is for that reason that the 'Industrial Internet Reference Architecture' merged <u>IT</u> and <u>OT</u> functions into a set of functional domains (control, operation, information,

¹ See [IIC-IIV2022]

² See [IIC-IIRA2022]

application and business) that cover what needs to be done, rather than where it has been done in the past.

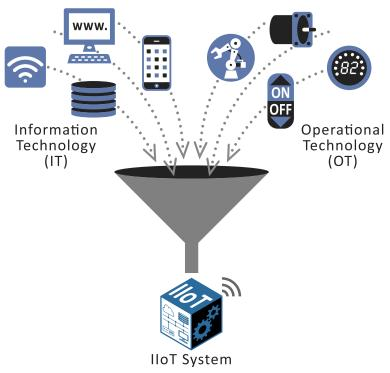


Figure 4-1: IT/OT Convergence

4.2 SECURITY EVOLUTION IN IT AND OT

Security approaches to date has been mostly <u>IT</u>-centric. This view comes with some implicit assumptions about how risk is managed, that is, endpoints are adequately secured and communications between machines are protected. <u>IT</u> often assumes a client-server model, where clients and servers run multiple processes, and communicate using a well-known set of protocols such as <u>IP</u>, <u>TCP</u> or <u>HTTPS</u>. Because of this homogeneity, security controls and monitoring assume a range of well-known attacks and attack models. And IT security controls and monitoring do not address traditional industrial protocols, headless devices and constrained loT devices.

The evaluation of risk in <u>IT</u> systems depends on the probability of a successful attack and the damage that would be caused, but this damage usually involves money or reputation and rarely accounts for other outcomes such as safety threats. As a result, from business decisions to implementation, <u>OT</u> security is overlooked. Attack types that are common in <u>OT</u>, such as physical attacks, are not part of policy, and network elements do not account for industrial protocols.

But now consumers are adding new devices, such as light bulbs or televisions, to <u>IT</u> networks using protocols from industrial systems that have been repurposed to control home appliances. These 'internet of things' systems focus on usability rather than safety, so while the technology

drivers are the same as for the *industry* internet of things, the business drivers and key system characteristic requirements are different.

<u>OT</u> systems in the meantime have added more <u>IT</u> components, in particular consoles that run device-management software. Even control systems not connected to a network are subject to <u>IT</u> attacks, such as software viruses on removable media.

4.3 REGULATORY REQUIREMENTS AND STANDARDS IN IT AND OT

Given the risks, it is unsurprising that governments have put in place wide-ranging regulations and require compliance. Regulatory and compliance rules mandate controlling access to financial systems, protecting credit card information, upholding privacy expectations and protecting critical infrastructure. Decisions on the implementation and operation of an <u>IIoT</u> system must account for these externally imposed business policies, including strict safety requirements.

Many <u>IIoT</u> systems are subject to external regulations that require compliance, and these compliance requirements may include IT and OT regulations as discussed in Annex A.

A wider view of regulations will be needed. Those from the <u>OT</u> environment will have to expand their view beyond safety to include a broad view of security for widely networked systems. Those with an <u>IT</u> background will have to consider safety regulations, as well as considering how <u>IIOT</u> systems relate to security regulations. In addition, privacy regulations are of increasing importance as data is collected and shared for storage and analysis.

New legislation will likely impose additional types of audit, assurance and compliance requirements on both <u>OT</u> and <u>IT</u> to cover <u>IIoT</u>. An audit is an independent review and examination of records and activities to assess the adequacy of system controls, to ensure compliance with established policies and operational procedures and to recommend necessary changes in controls, policies or procedures¹.

For example, <u>HIPAA</u>² in healthcare focuses on protecting patient data privacy, but probably fails to cover endpoint protections, including <u>X-ray</u> machines and insulin pumps, which now are connected to the network and can be target of attacks, or even used to pivot into restricted networks.

Compliance requirements are based on standards that are heavily fragmented into \underline{IT} and \underline{OT} . Annex A in the appendix describes a wide range of standards and regulations that may apply to IIoT deployments.

4.4 Brownfield Deployments in OT

The term *brownfield* describes an existing industrial system targeted for new functionality without operational disruptions an environment where new solutions and components must co-

¹ See [IIC-IIV2022]

² See [HHS-HIPAA]

exist and interoperate with existing solutions. The term is used in contrast to *greenfield*, a new industrial system without operational disruption concerns.¹

<u>OT</u> systems are often deployed as brownfield due to the size and capital expense involved in building and retrofitting the industrial processes they encompass. Physical assets tend to have long live cycles and reflect massive investments in operational, reliability and safety testing. It is therefore neither economically nor technically feasible to replace existing equipment and applications wholesale with newer alternatives in the short- or medium-term.

Most industrial installations contain equipment that by <u>IT</u> and security standards is "old" or "out of date." Such equipment is at greater risk of attacks than equipment with the latest versions of security features and the latest security updates applied, deeply affecting security.

Many systems today still rely on physical security (locked doors and guards), isolation of <u>OT</u> networks and the obscurity of industrial protocols to compensate for a lack of cyber-security. But security is more complex with IIoT systems because the network extends past physical boundaries and traditional physical controls such as doors and walls. This means that security can be breached through wired and wireless networking.

From the attacker perspective, legacy \underline{OT} systems are now a desirable target. Many industrial systems are routinely breached² due to out-of-date security protections. Eventually attackers will devise blueprints for monetizing \underline{OT} breaches and the rate of attacks will increase dramatically. Attack payloads for complex \underline{OT} endpoints (such as nuclear centrifuges) have only been available to nation-state players, but that may also change.

Finally, traditional <u>OT</u> systems were designed to operate industrial processes safely and reliably without any communication to any external network. As <u>IIoT</u> systems incorporate <u>OT</u> components and subsystems created without security in mind, they may have unpredictable behaviors due to reuse or repurposing of their components. <u>IIoT</u> practitioners need to consider feature and function interactions carefully to address these concerns. Implementing security for existing brownfield <u>OT</u> environments should be as non-invasive as possible. Network perimeter protections such as firewalls, unidirectional gateway (see 9.2.6, page 101) and routers, and passive network intrusion detection technologies that detect undesired activities, must be carefully deployed to enforce isolation between the <u>OT</u> control environment and networks external to the control systems.

4.5 CLOUD SYSTEMS IN THE IIOT

One of the benefits of the <u>IIoT</u> is the possibility of analysis and control of the <u>OT</u> infrastructure using external networked computing power. Cloud computing is a paradigm for enabling <u>network</u> access to a scalable and elastic pool of shareable physical or virtual resources with self-service provisioning and administration on-demand³. Organizations such as the Cloud Standards Council

² See [SANS-SSCS]

¹ See [IIC-IIV2022]

³ See [IIC-IIV2022]

and the Cloud Security Alliance¹ offer ample guidance on the architecture and security of cloud computing. We focus here on the distinguishing aspects cloud systems need to account for in IIOT systems.

In a typical <u>IIoT</u> system, thousands of devices communicate with a cloud system, and possibly store data on them. Using shared third-party service providers creates a number of *trust boundaries* that can affect security and privacy. Information must be protected for security and privacy. Information flowing into control systems must be adequately secured to protect the safety and resilience of physical processes. For example, stolen credentials may allow attackers to control physical infrastructure remotely and facilitate attacks on many of the vendor's customers simultaneously. Moreover, attacks on other cloud customers or the platform may propagate, allowing attacks on the process owner.

4.6 IMPLICATIONS FOR SECURING THE HOT

There is a need for an evolution in both business and implementation as it relates to security. From the business perspective, we look more closely at how risk is managed. Regulatory constraints apply to both <u>OT</u> and <u>IT</u> safety and security systems, and equipment that involves human or environmental safety must be certified at some cost in time and money. New attacks and threat models must be evaluated, and security programs should include all stakeholders. These stakeholders may have complex roles in securing <u>IIoT</u> systems, with different systems' boundaries implying different business models—and risk models. When single operational users controlled an isolated system, there was one boundary with clear security concerns. In <u>IIoT</u> systems, increased connectivity requires exposing more interfaces and that implies risk.

Most <u>OT</u> systems depend on infrastructure with lifetimes measured in decades, while <u>IT</u> systems can be upgraded frequently at little or no cost. In the upcoming years, these systems need to be integrated into an evolving landscape of endpoint, communication, monitoring and management systems that provide the required security. Safety-critical systems now are connected to the cloud for management and analysis of collected data.

¹ See [CCSS-AIOT] and [CSA-IOT]

Part II: The Business View

Effective business decision-making is an important component of industrial security programs. Security risks, as well as the costs and benefits of different defensive postures, should be communicated to business decision makers, especially as they are often unfamiliar with the details of security risks and countermeasures.

<u>IIOT</u> system manufacturers, system builders, owners and operators should establish and maintain a security program that provides governance, planning and sponsorship for the organization's security activities. These activities should align with the overall business objectives and risk strategy of the organization. Such a security program should keep policies, mechanisms and associated security processes up to date in response to changes in business priorities and resource availability, new risks and new protection goals.

Investment in <u>IIoT</u> systems and their operations must be protected against the risk of damage. This damage may include interruption or stoppage of operations, destruction of systems, and leaking sensitive business and personal data resulting in loss of intellectual property, harm to the business reputation, and loss of customers. But heightened security may lead to additional investment and greater times to deploy. It may affect user experience negatively. These additional costs must be justified to stakeholders by reference to the business risks they are taking, and the costs saved by averting damages.

Industrial systems security engineering protects systems from errors, mischance and malice by consistent, comprehensive and well-defined operational procedures and protection policies. These policies must be informed by protection goals, risk strategy and business priorities with protection mechanisms to realize them with high assurance.

An evaluation framework enables organizations to evaluate security capabilities consistently, communicate the capability levels meaningfully and prioritize security investments. (This framework is used internally and is different from a security audit.)

Managing risk is an important goal of a security (and privacy) program. This often consists of deriving an adversary model, then evolving a threat model and finally defining the security controls and capabilities to manage the risk taking into account the lifetime of the system. These models and decisions should consider the parties with different roles in the system (i.e., operational user, system builder or component builder).

5 Managing Risk

Maintaining business value requires safeguarding the business investment in Industry Internet of Things (<u>IIoT</u>) systems and protecting their operations from risk. *Risk*, the effect of uncertainty on objectives, takes into consideration the likelihood of an event occurring along with the impact of that event were it to occur. Elements of security risk that address the likelihood of an event occurring include threats and threat actors that may attempt to exploit vulnerabilities in the system unless countermeasures are deployed to mitigate the risk. A countermeasure is an action, device, procedure, technique or other measure that is designed to minimize <u>a vulnerability</u>)¹. Threats may be inadvertent (from hazards) or intentional (from attackers). Several elements of risk define the impact of an event, including the value of the asset (for example, the replacement cost of equipment or the revenue loss from equipment downtime), reputation damage, potential liability concerns, and physical and safety consequences of operating physical processes outside their intended parameters.

As it is not feasible to eliminate all risk from a system, we must manage risk, so security investments are balanced against the effect of undesirable outcomes. This balancing must be grounded in a realistic assessment of the threats, the risks they pose and how they might prevent the system from fulfilling its intended functions. Costs must be evaluated, and a rational selection of implementation choices made to deliver an acceptable return on investment. And what are deemed acceptable and tolerable risks are highly dependent on the industry vertical and use case, the jurisdictions where the system is located, and the regulations and laws that apply in those jurisdictions.

It is possible to proceed with no security and accept all the risk. It is also possible to spend exorbitant sums on security to the point that it no longer justifies the security gains. To manage risks, the organization should evaluate them, decide which parts of a security program in which to invest, deploy and periodically reevaluate both risks and the effectiveness of the program.

Security risk can be addressed in a variety of ways:

Risk avoidance seeks to eliminate the risk entirely to avoid all exposure. Often, complete risk avoidance can only be achieved by removal of the functionality causing the risk.

Risk mitigation implements compensating measures to reduce the impact of unavoidable threats. Mitigation is the most applicable strategy when risk avoidance cannot be achieved. It is implemented with a systematic approach to software security, audit and patch management.

Risk transferal transfers risk to a third-party. Most commonly this is in the form of insurance, where the risk is accepted by the third-party in return for payment. Transferring risk is a common technique for high-impact, low-frequency incidents that have unacceptably high mitigation costs. Risk transfer may also be achieved by passing the costs on to customers, or as an aspect of outsourcing.

¹ See [IIC-IIV2022]

Risk acceptance does not reduce the risk; it simply means one accepts it. This strategy is usually applied when the cost of the mitigation exceeds the cost of an adverse incident, should such an incident occur.

Residual risk is the risk that remains after all countermeasures have been implemented. When all known vulnerabilities are removed, there are still unknown ones. Risk may remain due to incorrect assumptions about system security or trusted personnel. Residual risk must be tracked to prioritize additional security operations, justify the security choices made and determine when a balance has been struck in cost versus effectiveness of security controls. Applicable metrics help observe shortcomings continuously to create and apply corrective actions in a timely and efficient manner. In turn, the metrics may also change.

Effective business decision-making is an important component of industrial security programs. Security risks, as well as the costs and benefits of different defensive postures, should be communicated effectively to business decision makers, especially as they are frequently not familiar with the details of security risks or of countermeasures.

5.1 SECURITY PROGRAMS

Security programs encompass a range of technologies and activities essential to a comprehensive, robust security posture. One example is the <u>NIST</u> 'Framework for Improving Critical Infrastructure Cybersecurity' which has been adopted across many industrial sectors internationally. It identifies five essential program activities:

- *Identify*: Develop the organizational understanding to manage security risk to systems, assets, data and capabilities.
- *Protect*: Develop and implement the appropriate safeguards to ensure delivery of critical infrastructure services.
- *Detect*: Develop and implement appropriate activities to identify the occurrence of a security event.
- Respond: Develop and implement the appropriate activities to take action regarding a detected security event.
- *Recover*: Develop and implement the appropriate activities to maintain plans for resilience and to restore any capabilities or services impaired due to a security event.

In this model, risk management is primarily a business process, while implementation is a technical and operational one. The implementation process provides asset, vulnerability and experience inputs to the risk management process, and the risk management process provides priorities, policy and budget decisions to the implementation process.

Risk is not static. The process to assess risk needs to be performed periodically. Changes in risk can come from:

changes in the concept, value, or criticality of the system,

¹ See [NIST-FICIC] and [NIST-FFAQ]

- changes in the physical composition of the system,
- changes in the threats to the system,
- adding assessment activities and addressing the findings from those assessments and
- adding new features or changing existing capabilities.

System designers frequently have to choose between several options of technical, procedural and operational controls to address attacks. The decision process and metrics used in making the tradeoffs should be documented to support reexamination and independent verification. Decisions should be made based on future requirements across the lifetime of the system as well as the current threat landscape of today.

Deployment of security solutions needs to consider the legal ownership of the deployed <u>loT</u> components and support systems. For example, the IoT sensors or IoT actuators may be deployed and owned by one legal entity, the <u>IT</u> components by another, while the data may be owned by yet another. In addition, a distributed deployment may be under multiple jurisdictions. Therefore, challenges posed by the ownership of equipment and data by multiple legal entities also need to be considered in assessing risks to the security of the deployed systems.

Deployment of security solutions must also consider operations, since security implementations that hinder them tend to be circumvented by operators, rendering the security measures ineffective. Security controls that frequently generate false-positive security alerts, require repeated user authentication or prevent the user from operating in the expected manner impede business productivity and should be discarded lest the installer be asked to remove the offending security controls. Security capabilities must be efficient, accurate and provide demonstrable value in contributing to defensive postures.

Other security programs may organize specific capabilities into different groups or elements based on traditional methodologies used in a specific sector or organization. For example, the North American Electric Reliability Corporation's Critical Infrastructure Protection standard (NERC-CIP standard¹), which lays out the security program approach for electric providers in their jurisdiction, has organized the activities into eleven elements, some of which are unique to securing an electric system. Another example is European Union Agency for Network and Information Security (ENISA)'s Security Framework for Governmental Clouds² that offers four high-level phases with fourteen elements spread across them.

Several methodologies exist to assess security programs, the security posture of organizations and their process for secure development and maintenance of their products. The IIC has developed the IoT Security Maturity Model (SMM) that enables organizations to achieve confidence that they have appropriate security maturity for their systems of interest. Maturity is distinguished from security levels as it is about the appropriate degree of fit to the risk and business need rather than the strength of a control. The SMM offers a holistic view, integrating governance, technical considerations and operations into one model and is designed to be extended with guidance appropriate for various industry verticals. It also allows for mappings of

¹ See [NERC-CIP]

² See [ENISA-SFGC]

SMM guidance to other existing resources, such as the ISA/IEC 62443¹ standards and the NIST Cybersecurity Framework².

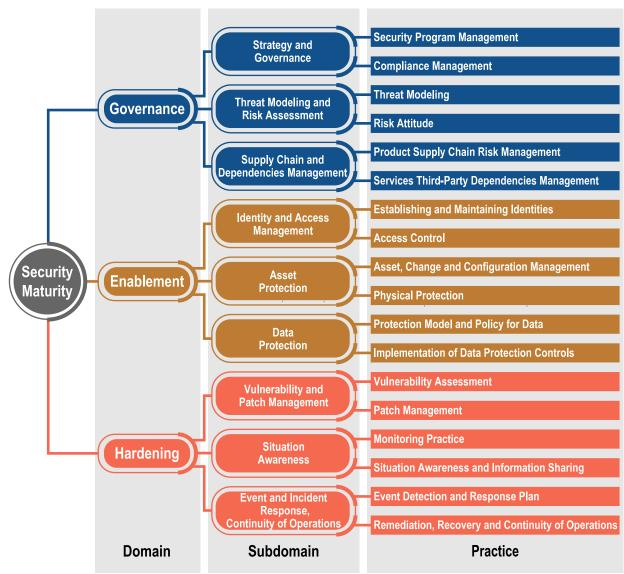


Figure 5-1: IoT Security Maturity Model Domains, Subdomains and Practices

The SMM provides a hierarchical structure as shown in Figure 5-1. This structure enables a top-down view starting with high level domains and subdomains suitable for business discussions as well as more detail at the practice level. The model also defines comprehensiveness levels that define different levels of maturity and provides detailed guidance on what they are, what needs to be done to achieve them, and what the indicators are of accomplishment for each, for each practice, as shown in Figure 5-2. In addition, the SMM defines scope that enables the practices

¹ See [IEC-62443-33]

² See [NIST-FFAQ]

to include information relevant to an industry for the practice comprehensiveness levels at both an industry and system or device level.

<practice-name></practice-name>	<practice-name></practice-name>			
<practice description=""></practice>				
	Comprehensiveness Level 1 (Minimum)	Comprehensiveness Level 2 (Ad Hoc)	Comprehensiveness Level 3 (Consistent)	Comprehensiveness Level 4 (Formalized)
Objective	Objective Description	Objective Description	Objective Description	Objective Description
General	Level Description	Level Description	Level Description	Level Description
considerations	What needs to be done to achieve this level?	What needs to be done to achieve this level?	What needs to be done to achieve this level?	What needs to be done to achieve this level?
	Considerations	Considerations	Considerations	Considerations
	Indicators of accomplishment	Indicators of accomplishment	Indicators of accomplishment	Indicators of accomplishment
	Considerations	Considerations	Considerations	Considerations

Figure 5-2: IoT Security Maturity Model Comprehensiveness Levels

Comprehensiveness levels and scope can be used to set targets for each of the relevant practices and then to perform assessments, allowing a gap analysis to be performed. A roadmap to address gaps may then be created and detailed information about the practices and other guidance may then be used to improve the maturity of the system.

The IIC SMM Overview document gives an overview suitable for business stakeholders and the IIC SMM Practitioners guide² provides full details on the model, its use, the detailed tables for each practice and case studies.

5.2 RISK ASSESSMENTS

Business risk is defined by IIC as "the effect of uncertainty on objectives" and information security risk as the "potential that a given threat will exploit vulnerabilities of an asset or group of assets and thereby cause harm to the organization." Information security uses the term threat instead of the more general term *uncertainty*.

A risk assessment is the process by which risk, and specifically information security risk, is characterized. Approaches to information systems risk assessment are documented in many standards. IIoT risk assessments are unique in that they include physical consequences of errors and attacks as well as classic information systems risk.

The most commonly discussed threats come from malicious attackers who wish to disrupt a system, capture information without authorization or cause harm or fear, but even an adequately

¹ See [IIC-SMMD2020]

² See [IIC-SMMP2020]

³ See [IIC-IIRA2022]

secured system must account for failures in the operating environment, such as extreme environmental or weather conditions. The term *threat*, then, should be interpreted broadly to include any influence or incident that would interfere with the normal, intended use of the underlying system.

While it is not practical to anticipate every possible threat, a strong security model that contemplates broad changes in the operating environment can mitigate the impact of many unplanned situations.

Identifying threats and consequences requires an understanding of the overall system and its implementation. The elements and interactions of a system that are vulnerable to attack are called its *attack surface*¹. Growth in the number of technologies and increased complexity both increase the attack surface and vulnerabilities of the system, increasing risk.

Each of these elements may be vulnerable via an *attack vector*, a path or means (e.g., viruses, e-mail attachment, web pages) by which an <u>attacker</u> can gain access to an <u>entity</u>. Attack vectors include physical attacks, network attacks, attacks against software, attacks on operators and attacks on the supply chains of the elements that comprise the system. Each industry has a specific set of attack vectors, as does each class of technology. The impact of each type of attack depends on the system's industry, design and business priorities.

Practitioners carrying out risk assessments should consider the physical consequences of threats related to safety and the consequences of tampering with physical control equipment, as well as threats to analog and digital control systems.

The existence of some physical components may increase the attack surface by being more susceptible to tampering. For example, equipment exposed to the public has a greater attack surface than equipment behind security perimeters at dedicated industrial sites. Moreover, digital systems designed to prevent equipment damage or injury to workers will warrant increased attention in the risk assessment process, especially when safety risks are not mitigated with additional physical protections.

Physical safety systems may mitigate some attacks. Examples include over-pressure valves, flare stacks, berms and containment systems. Some of the work of assessing the effectiveness of these physical safety systems in light of attack scenarios may already have been carried out as part of the system's safety engineering assessment.

Modern attacks span a wide range of possible means and motives. Approaches to enumerate cyber threats and attack methods include lists of attack vectors such as <u>OWASP</u>, or the <u>STRIDE</u> threat identification approach and threat modeling.

5.2.1 OWASP IOT ATTACK VECTORS

A non-exhaustive collection of potential attack vectors for <u>IoT</u> systems has been compiled from various sources by the <u>OWASP</u>² IoT project, which also compiles attack vectors for web

¹ See [IIC-IIV2022]

² See [OWASP]

applications. Each organization, depending on risk tolerance, needs to evaluate the list below to understand which vectors are applicable. Countermeasures and mitigations to address these attacks need to be confirmed by formal evaluations that may include static analysis, dynamic testing, fuzz testing and penetration testing.

The OWASP IoT Top Ten List¹ includes:

- 1. Insecure web interface
- 2. Insufficient authentication/authorization
- 3. Insecure network services
- 4. Lack of transport encryption
- 5. Privacy concerns
- 6. Insecure cloud interface
- 7. Insecure mobile interface
- 8. Insufficient security configurability
- 9. Insecure software/firmware
- 10. Poor physical security

This list is a good starting point for questions and analysis and to understand the relevant attack types, but it is not complete and consequences of attacks between IoT and IIoT differ.

5.2.2 STRIDE THREAT MODEL

<u>STRIDE</u>², developed by Microsoft, models risks and evaluates threats for the <u>IT</u> environment. The <u>STRIDE</u> model has also been extended to incorporate <u>IoT</u> threats³ that are applicable to <u>IIoT</u> systems. The <u>STRIDE</u> model comprises several elements:

An *adversary* (<u>STRIDE</u>'s term for an attacker) is a malicious entity whose goal is to prevent an asset from working as designed to compromise the integrity, availability or confidentiality of a system or its data. Adversaries exploit vulnerabilities in assets. This process comprises a threat. The threat model describes the set of possible attacks on an asset. These threats are then classified based on severity, and the potential countermeasures can be evaluated.

Spoofing identity: This is a type of threat where a person or device is using another person's credentials such as login and password. A device can use a spoofed device ID.

Tampering with data: Altering the data related to a device or traversing the network.

Repudiation: Denial that a person or device was involved in a particular transaction or event. This refers to the ability (or lack thereof) to trace which person or device was responsible for an event.

Information disclosure: Exposure of information to individuals who are not supposed to have access to it. In the Industry Internet, this could mean IoT sensor data for a smart city in the hands

² See [MS-STRIDE]

¹ See [OWASP-IOT]

³ See [MS-STRIDE-IOT]

of persons with intentions to launch an attack on the city.

Denial of service: The prevention of authorized access to resources or the delaying of time-critical operations¹. Making a particular service unavailable is often through resource consumption or unreliable execution.

Elevation of privilege: An unprivileged user gains sufficient access to compromise or destroy an entire system. In elevation of privilege threats, an attacker has penetrated all system defenses and become part of the trusted system itself, a dangerous situation indeed.

These last six items make up the acronym <u>STRIDE</u>.

5.3 COMMUNICATING RISK

Effective business decision-making is an important component of industrial security programs. The costs and benefits of different security risks and defensive postures should also be clearly communicated to business decision makers, especially as they are often unfamiliar with the details of security risks and countermeasures.

There are three basic methods for communicating risk:

- Quantitative risk assessment expresses the risk of an incident as the product of probability of that incident occurring and the cost of consequences of the incident. This approach works well for high-frequency, low-impact events. Systems with large numbers of devices, where the cost of compromise is comparatively low, and system compromise occurs frequently enough to produce statistically significant estimates of probability, are well-served by quantitative risk assessment. Quantitative risk assessment is much less effective for communicating the risk associated with low-frequency, high-impact events. For example, in IIOT system where the cost of compromise is high, and there is no way to make statistically significant predictions of the probability of such a disaster occurring in the future.
- Qualitative risk assessment uses surrogates for cost or probability estimates and expresses risk as a mathematical function of these qualitative surrogates. For example, the French ANSSI standards² calculate the importance of an industrial system by assigning rating small integer to each of consequences, likelihood. system complexity/functionality, connectivity, exposure and accessibility. These rankings are combined arithmetically to produce a number between one and three describing the importance of an industrial control system. Minimum-security measures are then prescribed for each class of control system. Other qualitative systems assign and calculate qualitative metrics for individual risks and kinds of incidents.
- Systematic approaches develop models of possible consequences and possible attacks. Fault-tree analysis is a method for understanding how lower-level events might combine

-

¹ See [IIC-IIV2022]

² See [ANSSI-CMKM]

into significant undesirable outcomes. *Attack-tree analysis* is a method for understanding how attack vectors exposed in individual <u>IIoT</u> components might be combined to bring about a specific compromise.

Risks due to low-frequency, high-impact events can be difficult for business decision makers to evaluate. Qualitative risk scores are used widely to evaluate such risks, but qualitative scores can be difficult to relate to security budgets, return-on-investment and the risk appetite of an organization.

Some security teams communicate such risks by selecting and communicating a representative set of attack scenarios with significant adverse consequences that are not defeated with a high degree of confidence, given the organization's current security posture. Business decision makers often find specific, representative attack scenarios easier to understand and evaluate than abstract qualitative scores. Specific representative attack scenarios allow them to select those they believe should be better addressed by the security program, and to compare the cost of upgrading security systems to the cost of the consequences of those specific scenarios.

Communicating about risk must also address situations of industrial security violation. Depending on the scope of the application and the legal and regulatory compliance requirements that are in effect in the vertical and jurisdiction, there are several levels of risk and compliance communication to consider and implement:

- define and formally publish security policies for stakeholders to access,
- notify stakeholders about these policies (and their updates),
- configure the systems in compliance with these policies,
- implement methods and procedures to systematically enforce these security policies on the systems and stakeholders and
- implement methods and procedures for timely detecting security violations and notifying internal and external stakeholders about these violations and remedies taken.

5.4 ONGOING BUSINESS ATTENTION

Updates to security-related technologies are often overlooked as organizations focus on desired functionality. Ongoing attention to the key system characteristics of the system as they are used in operations must be adequately planned for, resourced and managed.

Because attacks change over time, security should be subject to periodic review. The rate of change in the techniques, maturity and focus of attacks varies across various types of technologies and the business sectors and verticals they support. The maximum reasonable interval for these reviews should be selected during the system design process based on the business model appropriate for the kind of system under construction. Periodic reassessments and changes may be needed to address issues found during those reviews. More frequent reviews and updates of security countermeasures may be required based on the emergence of new threats or regulatory changes on top of the operational updates and product revisions driven by vendor's release of software fixes and updates.

The periodic security reviews should follow the same process as that used in the original conceptualization, design, creation and deployment activities for the system. The original lists of significant threats to the operations, usability, safety and other business needs should be revalidated and updated if necessary. Existing countermeasures should be revalidated against current industry best practices.

With an accurate record of the original design decisions made to meet the claimed capabilities and the evidence used to support the architecture, design and technology choices made, this review will take minimal effort.

5.5 Metrics and Key Performance Indicators

Business decision makers should monitor reports on the security of their <u>IIoT</u> systems from the moment the systems are conceived, through their design and creation, and throughout their operation. This should be at the same depth as they monitor other characteristics such as performance, throughput, cost and efficiency. The correct measures and metrics inform decision makers, operators and other stakeholders. The interests and needs of key stakeholders, legal responsibilities from laws, regulations and contracts, as well as norms of behavior in the industrial sectors of the system, should all be taken into consideration in establishing appropriate metrics and baselines (metrics define quantitative results against a baseline and measurements describe an absolute observation). All of these considerations should be reviewed periodically for possible adjustment.

Some of the metrics and measures will be common across verticals; others will be unique. As an example of the former, most industries track security metrics such as the number of detected attack attempts, and the breakdown of those attempts, as well as characterizing successful attacks, incidents, close calls, policy violations and anomalies that have merited investigation. For the latter, in the utility and energy industry, it is important to collect metrics on remote terminal units (RTUs) and IoT sensor outages. The function of those metrics is to identify an outage in an RTU quickly, visualize it on a display and set up a process to investigate whether the outage was malicious or an accident.

Clear and accurate representations (dashboards and other visualizations) of security metrics, including data sources, communications and system capabilities, as well as key performance identifiers allow operational and business personnel to make improved business decisions. Security then becomes a valuable part of the operational process, and its value can be quantified in terms of the costs saved by averting wrong decisions.

Security metrics can help identify areas of risk, increase accountability, improve security effectiveness, demonstrate compliance with laws and regulations and provide quantifiable inputs for effective decision making. Such metrics help identify security problems early and assist in faster and more efficient management and governance. Key performance indicators selected for each application also improve the quality of service as issues such as the number of times a capability is disrupted can be identified early, and corrective or compensating measures taken. Dashboards and other visualizations displaying security metrics collected through continuous feedback loops are desirable, but not essential to conduct periodic risk assessments.

5.6 Management Considerations

Managing risk balances the threats against the <u>IIoT</u> system with the security responses that counteract those threats and the risk they represent. Risk management involves *ongoing action* for making the appropriate decisions based on the security evidence from metrics and key performance indicators (<u>KPIs</u>) as well as monitoring data to prioritize security tasks. Building out a feedback loop to identify security issues attest that those issues have been correctly addressed is highly recommended.

Managing <u>HoT</u> security involves *coordinated action* within the organization and focus on *rapid response* to ensure timely execution of security tasks.

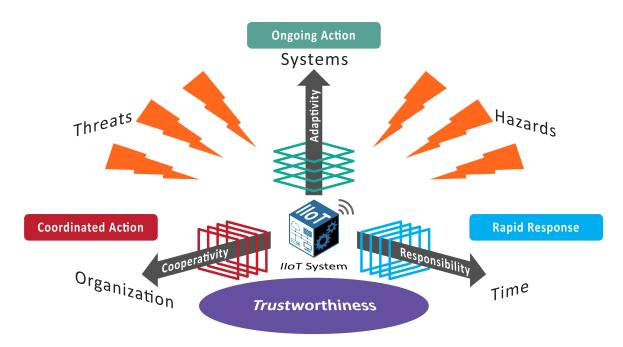


Figure 5-3 Trustworthiness Management Considerations

There is considerable complexity in orchestrating security responses, and the problem space quickly becomes a multidimensional challenge. Security measures should be able to adapt as needed to continually changing threats and system configurations (adaptivity), provide responses that will minimize the impact on the <u>HoT</u> system if a security threat does materialize (responsivity), and enable different organizations work together to ensure the early identification of security threats (cooperativity).¹

Security must be adaptable to maintain effectiveness over time. Security management must adapt to the changes in the environment, new threats to which the system is exposed, and new vulnerabilities that are found. Threats should be dealt with before they materialize.

To achieve this, management, engineering, operations and human resources need to cooperate continually. In addition to choosing the improvements to make based on systematically

¹ See [HIT-ISA-65-5] and [IEC-FOTF]

identifying the new threats and other changes to which the system is exposed and assessing the risks they present, they must establish improvement practices for cyberspace, physical space, and operational management, and formulate implementation plans based on these improvement practices. An important factor in this work is risk assessment.

Formulation of a rapid response when an incident occurs, based on an assessment of the scope of the security threat, is important to protect systems and minimize damage.

6 Permeation of Trust in the Hot System Lifecycle

Security is a characteristic of trustworthiness (see chapter 3, page 18) and must be considered within the context of trustworthiness, which heavily influences the design and operation of any IIoT system. This chapter explains the principal structure of a system being trusted, including its components, sub-systems, actors and their respective roles.

A typical Industry Internet of Things (<u>IIoT</u>) system is a complex assembly of system elements. The trustworthiness of the system depends on trust in all of these elements, how they are integrated and how they interact with each other. *Permeation of trust* is the hierarchical flow of trust within a system from its overall usage to all its components. A component is modular, deployable and replaceable part of a system that encapsulates implementation and exposes a set of interfaces¹.

Each <u>IIoT</u> system has a unique permeation of trust. Each element has *actors* (designers, developers, operators, users etc.) that execute the various roles in the creation, integration and usage of the hardware and software of an <u>IIoT</u> system. These roles cut across multiple organizations, each with its own interests.

Permeation of trust cuts across the complete system lifecycle, not only operation. It depends on the integrity of the *chain of custody* of each element of the system and its data. Everything from supply chain, commissioning, provisioning, regular usage and end-of-life decommissioning must be carefully monitored to ensure the initial trustworthiness is preserved throughout.

6.1 System Lifecycle

Figure 6-1 shows the permeation of trust from an industrial operator, such as a hospital or a nuclear power plant, throughout the hardware and software that makes up the system. This trust should be explicitly described, verified, controlled and supervised and not be based only on the reputation of the vendors, without validation that the trust is warranted.

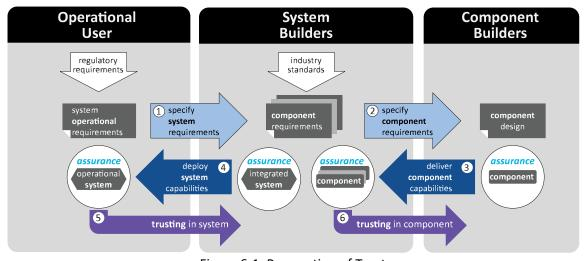


Figure 6-1: Permeation of Trust

¹ See [IIC-IIV2022]

The trust lifecycle starts with the specification of requirements that result in the delivery of capabilities. The assurance that these capabilities meet the stated requirements becomes the basis of trust in the system.

The operational user of the system instigates the building of trust by specifying trust-related requirements as part of the operational system requirements. These requirements are then issued to the system builders as part of the system specification. System builders in turn break them down into specific trust requirements for each of the components of the system. Component builders respond to these requirements by delivering components that meet the specified requirements.

Compliance of the delivered component capabilities to their specifications is a part of assurance performed by the vendors prior to delivery, by system builders on receipt and probably by (potentially independent) third-party agencies. System builders are responsible for integrating all the assured components and assuring that together, they meet the specified requirements for the integrated system. The delivered system capabilities are verified and assured in the operational context by the owner or operator, or an independent third party.

Once operational assurance is achieved, trust is initiated in the system and permeates down from the operational user across the system builders to the component builders.

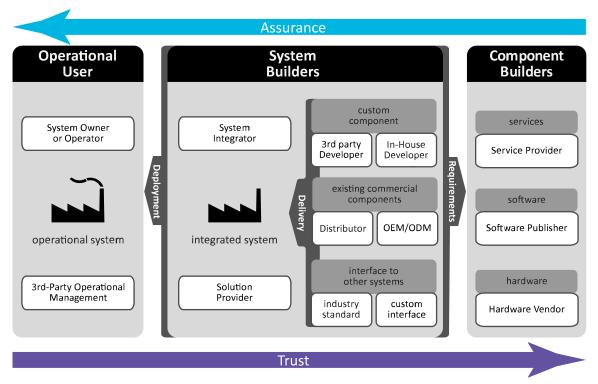


Figure 6-2: Trust Relationship between Actors

Trust flows down from the operational user to all parts of the system, but trust must be built from the bottom up. Figure 6-2 also shows the case where the operational user may assign the overall operation management of the system to a third party. Either way, the operational user is

responsible for ensuring the delivered system continues to deliver its business purpose while meeting operational requirements and maintaining stated levels of trustworthiness.

To establish the trust relationship, the receiving actor delivers requirements, so defining the expected capabilities that will be delivered by the delivering actor below. This process may face numerous challenges:

- Requirements may be difficult to elicit and hard to describe for exceptional situations.
- Requirements may change during the design phase or during the lifecycle of the system.
- Background knowledge and technical terminology may be different; in international relationships the communication language can lead to confusion.
- Small mistakes in defining the requirements for subcomponents can escalate during the permeation of trust to large problems for the whole IIOT system.

Standards, provided by organizations like <u>ISO</u>, <u>IEEE</u>, <u>UL</u>, <u>IEC</u> and government organizations simplify the communication. Requirements and capabilities are clearly documented, so reference to one or more well-described standards can define the system. Over time, the standards should define the expectations on implementing trust sufficiently in the system.

It is important to identify missing requirements and define them. There are explicit and implicit requirements. *Explicit requirements* define features that are needed by the system, such as when a water pump stops due to achieving a certain water pressure. *Implicit requirements* are characteristics of the system, such as quality, composability, manageability, security, resiliency. An example for an explicit requirement is a low price; an example of an implicit requirement is high trustworthiness. A practical example for an explicit requirement in a modern air conditioning system is that the temperature can be controlled via the internet; an implicit requirement is that internet access cannot be abused by hackers. Receiving actors focus on explicit requirements and tend to neglect implicit requirements that can lead to a compromise of trust. Most standards focus on implicit requirements; another reason to use standards while defining the requirements.

Since the delivering actor provides the capabilities, the trust that the capabilities entirely fulfill the requirements is based on assurance. The receiving actor should assure the trustworthiness of the system by carefully studying the documentation describing the capabilities, and then validate them through thorough practical tests in an environment similar to the intended environment for actual operation. This process can be expedited by consulting an independent third party, for example a qualified test laboratory, to verify the assurance within the design.

Unfortunately, receiving actors frequently neglect such systematic confirmation of the capabilities because of limited time or resources. Trust is then based on the existing relationship to the delivering actors or even the history and "good name" of the deliverer only.

Since the trustworthiness of the system depends directly on the implementation of the trust mechanisms at each step in the process, the trustworthiness is the composition of the key system characteristics implemented in each component *and the assurance thereof*.

6.2 Roles in the Permeation of Trust

Permeation of trust can be structured in terms of the role a specific actor has, in one of three different layers that are shown as rows in Figure 6-2:

- The *operational user* is the *system owner or operator* that uses the components, solutions or services for their intended purposes.
- System builders are system integrators and solution providers who integrate or adapt these built components in usage-specific individual solutions or service capabilities.
- *Component builders* are hardware vendors, software publishers and service publishers who provide specific capabilities as a standardized product or service.

Once again, hardware, software and service components are built upon other components, so trust permeates from a base component up to higher-level components.

System builders are responsible for integrating components from multiple sources properly. The components may be delivered through many delivery mechanisms: custom development, commercial off the shelf (COTS) integration or integration of another system. Each of these approaches has their respective processes for assuring trust. For some types of equipment, such as medical, aeronautics, and railroad, well-founded and defendable assurance is addressed by assurance cases and supporting evidence.¹

Trust in custom development environments relies on in-house or third-party developers to build components that comply with specified requirements. <u>COTS</u> integration requires verification for compliance of existing products with trust requirements. If the <u>COTS</u> components are not capable of delivering on those requirements, then system builders may encapsulate or isolate the <u>COTS</u> components in environments capable of delivering the required level of trust. Integration of other systems depends on defining clear interface specifications or interface standards-coupled *service level agreements* (<u>SLAs</u>) that meet the specified trust requirements.

In each of these system-building approaches, system builders will need to integrate hardware, software and services components. The component builders must show that their respective components meet the specified trust requirements. When these components are an aggregation of other components, the builder of the main component is responsible for assuring that all the components and their integration meet the specified trust requirements.

The operational user of the <u>IIOT</u> must trust that each prior step in the process has been implemented correctly to support the trust assumptions in the layers above him.

Each layer of the trust model depends on the one below it: Each actor builds a *trust relationship* with the actor below, following the schema of Figure 6-2. Trust is achieved in the operational system when assurance that the operational requirements of the system have been met. This trust then permeates back down through all levels of actors, which created, integrated or supplied components or sub-systems of the operational system.

¹ See [AAMI-TIR2014] and [NASA-CR2015]

The trustworthiness of the operational system produced by the manufacturers and vendors is transferred to the trustworthiness of the capabilities the system builders provide. These capabilities again are based on trustworthiness in the integrated technical components.

There are cases where the boundary between the roles is less distinct. Members of one role may take on characteristics of an adjacent role. For example, some manufacturers may wish to maintain control over and manage the devices they produce. Device management, security management and predictive maintenance are example use cases where the manufacturer may wish to play the role of the system builder, specifically the third-party operational management provider or the service publisher, in addition to the manufacturer role.

Similarly, some operational users of equipment may wish to purchase directly from the manufacturer and integrate the equipment directly into their environment. In that case, the operational user is acting as the in-house system integrator, potentially even developing their own solutions in-house.

6.3 Trust at the Operational User Roles

The *operational user* as owner or operator is the starting point of the permeation of trust. The operational user of the system must assure at regular intervals (see section 5.4, page 38):

- that the system meets the stakeholder needs,
- all threats to the deployed system are assessed,
- the risk to the deployed system is quantified and approved and
- updates, countermeasures and mitigating controls are implemented to manage this risk during the whole lifecycle.

Sometimes operational users take their role as owners of the system to a level that was never intended by the system builder, for example by disassembling a system and reusing its components somewhere else. The operational user should always be aware that the trust in a system is limited to the delivered capabilities that depend on the specified requirements. This realization would guickly exclude such an abuse of the system.

All capabilities of the <u>IIoT</u> system are finally delivered here and all trust in the system begins here. The operational user of the system carries the risk of the operational process. Any failures in the system trustworthiness, due to poor security, safety, reliability, resilience or privacy, will directly affect the operational user's business.

Failing in these assurances can threaten the existence of an operational user. History shows that most of the damage, lost revenue, litigation payments and responsibility for serious injury or death were assigned to the operational user because its trust into the delivery was too high and the requirements were not well-enough specified to hold the deliverer responsible.

6.4 Trust at System Builder Roles

A component builder can stretch the cost of development and rigorous testing of sold components over time. A system builder, on the other hand, delivers an operation-specific

system that must be cost-effective with the first design. As a result, it is common for the system builder to create a framework that allows various technical components to be integrated into a platform to be resold at scale across several equipment users.

Because the design from a system builder is more customized than that of a technical component builder, it may be possible to address trust issues in specific components by applying mitigating controls. This does not eliminate the risk if the weakness were to occur during operation, but it reduces the likelihood. For example, a software component that is no longer updated by the software publisher (and without an alternative vendor) may contain a well-known security weakness from a network attack vector. This component may require network-based countermeasures such as firewalls, strict access controls, network intrusion detection or behavioral anomaly detection to ensure the component is not compromised.

While a technical component builder should never deliver an untested product to a customer, the system builder should perform external tests and certifications so uncovered weaknesses can be addressed with design modifications. The system builder is in the position to address trust issues that may have been delivered by technical component builders.

System builders have similar challenges as component builders. They have to ensure that their built system fulfills the expectations during the whole lifespan of the system. Initially they are paid only for the design, installation and successful setup and sometimes to assure the continuation of the running system, but a system builder must be able to deliver functionality across the expected lifespan of the system. This includes not only replacing failed components but also keeping and maintaining the knowledge about the built system over this lifespan.

In many cases, an operational user buys technical components and just uses them. The usage of combined components is still a role of the system builder, but it has been merged with the role of operational user and named *in-house developer* in Figure 6-2. In larger companies, such inhouse system building is frequently delegated to a department that has only one "customer" (the operational user). But if this department is dissolved, required maintenance cannot be performed and the system risks instability, uselessness and danger.

6.5 Trust at Component Builder Roles

Manufacturers and vendors develop technical components to sell as standard. They can be adapted for specific usage, but this is the responsibility of the system builder. The deliverer of the component is responsible for delivering the capabilities that fulfill the anticipated and implicit requirements over the lifecycle of the component. The receiver of the component is responsible for assuring its trustworthiness at the next level of the trust hierarchy.

Trust must permeate down through all the components and their subcomponents, as shown in Figure 6-3. Component builders must ensure that trust requirements are applied to each of the subcomponents and their integration.

Hardware component builders must provide trust requirements and assure their compliance down the chain through the decomposition of all the subcomponents. For example, the *original* equipment manufacturer (OEM) delivering a controller is responsible for ensuring the trust of all

the components ranging from the microprocessor, memory, peripherals, power supply and enclosure.

Some of these components might be delivered as integrated hardware and software subcomponents. For an example, a device may be delivered with a board that integrates the application processor, memory module, graphics processor and integrate *unified extensible firmware interface* (<u>UEFI</u>) firmware.¹ Once again, the component builder responsible for the aggregated components is responsible for assuring compliance with the trust requirements.

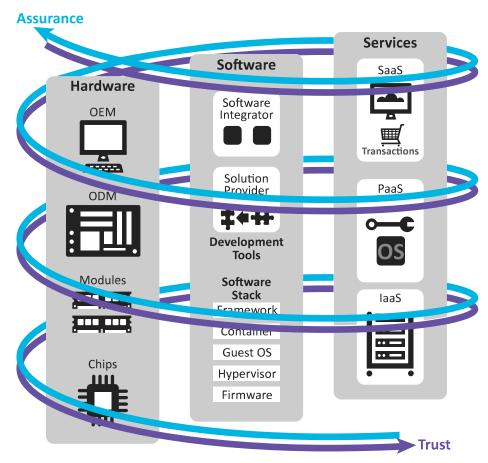


Figure 6-3: Trust Relationship between Component Builders

These components may be delivered in the form of a service integrating and exposing both hardware and software components. The trust in service components is assured by the fulfillments of the requirements of the <u>SLAs</u> by these components and their subcomponents. For infrastructure as a service (<u>IaaS</u>) such subcomponents may include hardware and low-level software components such as firmware and hypervisors. Platform as a service (<u>PaaS</u>) usually includes as subcomponents operating systems, system components such as databases and application frameworks. Finally, software as a service (<u>SaaS</u>) may have other software subcomponents running on a third-party platform. In all three of these service offerings, the main

¹ See [UEFI]

component builder is responsible for the permeation of trust through all the subcomponents of the service.

Vendors and manufacturers seek to implement incremental value-adds to products already in the market, and so maintain the return on investment on the research and development required to implement trust. However, if the manufacturer and vendor do not implement appropriate trust mechanisms, it is difficult for the system builders and operational users of equipment to implement those mechanisms later. The trust must be designed in from the beginning.

The trustworthiness of a technical component is not just defined as the sum of the trustworthiness of its subcomponents. It is the responsibility of the component developer to assure that the subcomponents are working correctly together with their specified capabilities. Weakness of a single subcomponent may lead to the loss of trust in the whole system. For example, one incorrectly selected hardware component with a smaller temperature range than specified for the system may lead to a complete system failure as soon the system temperature exceeds that component's temperature range. Or a single software component with limited security behavior may compromise the security of other software components and finally the entire system.

In operational technology (<u>OT</u>), safety certification requires the fulfillment of national and international standards and national law, which generally requires rigorous tests, typically confirmed by authorized independent test laboratories.

In information technology ($\underline{\Pi}$), it is less common to implement rigorous safety compliance tests. However, it is becoming more common for components designed for the consumer market to be applied to industrial purposes, but their resilience may not be up to industrial standards. Moreover, the lifespan of products for consumer markets is usually much shorter than required in industrial usage. In either case, any shortcomings in the $\underline{\Pi}$ element's trustworthiness may have unacceptable negative effect on the $\underline{\Omega}\underline{\Pi}$ process. Industrial-grade products are available, but they must be explicitly sought out.

When software publishers include software subcomponents, a patch may not be available because the publisher of the subcomponent no longer supports it. Even if the source code is available, it may be difficult to understand and limited access to the required elements in the code-build environment may inhibit fixing any bugs.

Many software products have *application programming interfaces* (APIs) that other software products depend on. Software publishers and <u>SaaS</u> publishers must keep such interfaces consistent or at least backwards compatible during the lifespan of *all* <u>IIoT</u> systems that use them.

Many <u>SaaS</u> services are <u>IT</u>-based and human-interaction oriented. Small and frequent changes in user interfaces are easily accepted by must human users, but making such changes in remote <u>API</u> can diminish the trust in the <u>SaaS</u> publisher.

Replacing hardware components or updating software components during the lifetime of a system involves the risk of non-authentic copies, including illegal chips from gray markets or malicious modification of software during the update delivery process. The former can be

addressed by adding unique serial numbers, registered with specific production dates, while integrity protection works well in keeping software updates authentic.

Part III: The Functional and Implementation Views

An implementation of an Industry Internet of Things (<u>IIoT</u>) system must provide end-to-end security from the edge to the cloud. This includes hardening of endpoint devices, protecting communications, managing and controlling policies and updates, and using analytics and remote access to manage and monitor the entire security process.

Ideally, security and real-time situational awareness should span Information Technology (IT) and Operational Technology (OT) subsystems seamlessly without interfering with any operational business processes. Security must be built into the design and risks should be evaluated early, rather than trying to bolt-on security as an afterthought.

But greenfield deployments using the most current and secure technologies are not always feasible. Since the average lifespan of an industrial system is currently 19 years¹, security technology must often be wrapped around an existing set of legacy systems that are difficult to change. In both greenfield and brownfield deployments, all affected parties—operational users of equipment, system builders and component builders—must be engaged to create a more secure and reliable <u>lloT</u> system.

As there is no single "best way" to implement security and achieve adequately secure behavior, technological building blocks should support a defense-in-depth strategy that maps logical defensive levels to security tools and techniques. Due to the highly segregated nature of industrial systems, security implementation needs to be applied in multiple contexts. Multiple sub-networks and differing functional zones may have different operating technologies and security requirements. Security tools and techniques built for IT environments may not always be well suited for OT environments.

<u>IIOT</u> systems may have constrained system resources that need to meet various requirements such as system safety and real-time execution. These factors may not allow implementing all security measures and controls to their fullest extent (as required by defense-in-depth strategy). The security program implementation considerations should take into account all the required functional and non-functional aspects of the system behavior, including their relative priorities.

<u>IIOT</u> system security should rely on automation as much as possible, but people must be able to interact with the security implementation to monitor status, review analytics, make decisions when needed and plan modifications and improvements. Usable management and control systems may contribute to security by reducing operator errors.

-

¹ See [NIST-800-82]

7 IISF FUNCTIONAL VIEW

7.1 SECURITY BUILDING BLOCKS

The functional view of the security framework comprises six interdependent building blocks, as shown in Figure 7-1, that should be addressed. The building blocks are organized into three layers. The top layer comprises the four core security functions: endpoint protection; communications and connectivity protection; security monitoring and analysis; and security configuration and management. These four functions are supported by a data protection layer and a system-wide security model and policy layer. These three layers comprise the functional view of the industry IoT security framework.

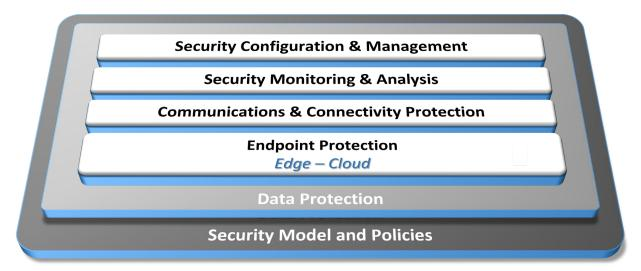


Figure 7-1: Security Framework Functional Building Blocks

Endpoint Protection implements defensive capabilities on devices at the edge and in the cloud. Primary concerns include physical security functions, cyber security techniques and an authoritative identity. Endpoint Protection alone is insufficient, as the endpoints must communicate with each other, and communications may be a source of vulnerability.

Connectivity is the ability of a system or application to communicate with other systems or applications via network(s). Communications & Connectivity Protection uses the authoritative identity capability from endpoint protection to implement authentication and authorization of the traffic. Cryptographic techniques for integrity and confidentiality as well as information flow control techniques protect the communications and connectivity.

Once endpoints are protected and communications secured, the system state must be preserved throughout the operational lifecycle by *security monitoring and analysis* and controlled *security configuration management* for all components of the system.

These first four building blocks are supported by a common *data protection* function that extends from Data-at-rest in the endpoints to data-in-motion in the communications. It also encompasses

¹ See [IIC-IIV2022]

all the data gathered as part of monitoring and analysis function and all the system configuration and management data.

Security Model and Policies governs how security is implemented and the policies that ensure confidentiality, integrity and availability of the system throughout its lifecycle. It orchestrates how all the functional elements work together to deliver cohesive end-to-end security.

We describe each of these functional building blocks and their interactions in this chapter. The specific implementation details, including security mechanisms and techniques, are covered in the implementation view, chapters 8 to 11.

7.2 **IIOT SYSTEM, IIRA FUNCTIONAL VIEW AND IISF FUNCTIONAL VIEW**

The functional view in 'Industrial Internet Reference Architecture' (IIRA)¹ describes the functional building blocks in the architecture of an <u>IIoT</u> system, how they interact and how they interface with the outside world. The functional view is an architecture view that frames the concerns related to the functional capabilities and structure of industry internet of things (IIoT) system and its components².

The building blocks include IoT actuators and IoT sensors that are connected to the physical assets at the edge, and optional business domain elements in the cloud (shown in blue as the middle layer of Figure 7-2). The edge is defined as the boundary between the pertinent digital and physical entities, delineated by IoT devices¹.

These functional building blocks are implemented end-to-end from the edge to the cloud and supported by connectivity spanning both OT and IT (shown at the lower layer in green).3 As shown by the top layer with a blue contour, the <u>IISF</u> building blocks address security end-to-end across all the functional domains described in the IIRA.

¹ See [IIC-IIRA2022]

² See [IIC-IIV2022]

³ Although cloud deployment is called out, IIC does not endorse any specific deployment model and actual deployment of applications can occur anywhere in an IIoT architecture.

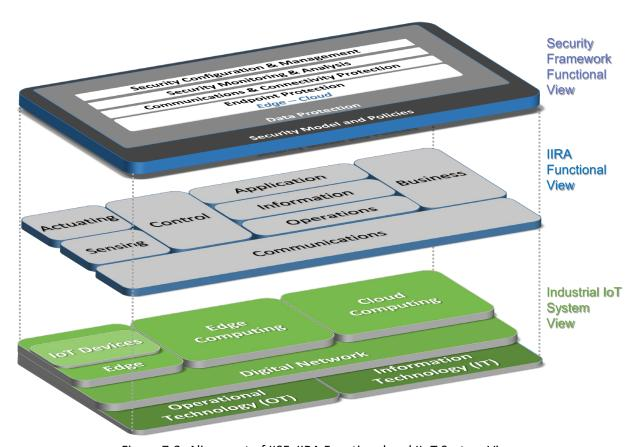


Figure 7-2: Alignment of IISF, IIRA Functional and IIoT System Views

7.3 ENDPOINT PROTECTION

Endpoints are any element of an <u>IIoT</u> system that has both computation and communications capabilities and exposes functional capabilities. These may be edge devices, intelligent edge devices, communications infrastructure, cloud servers or anything in between. Each endpoint has different requirements and hardware constraints that affect the level of protection that can be achieved. Security mechanisms and techniques should be applied to the endpoints depending on their specific function and security requirements.

Endpoint Protection Endpoint Monitoring Endpoint Endpoint & Analysis Integrity Access **Endpoint Secure Protection** Control **Configuration & Management Endpoint Identity Endpoint Root of Trust Endpoint Physical Security Endpoint Data Protection Security Model and Policies**

Figure 7-3: Functional Breakdown for Endpoint Protection

Endpoint Protection assures the availability, confidentiality and integrity of the functionality performed by the endpoint. Endpoint protection should consider at least these security functions:

Endpoint Physical Security provides physical protection of the endpoint with anti-tampering and theft prevention mechanisms to prevent uncontrolled changes or removal of the endpoint.

Endpoint Root of Trust provides a foundation to secure other functions at the endpoint, from the hardware to applications including firmware, virtualization layer, operating system, execution environment and application. It also provides confidence in the endpoint identity.

Endpoint Identity is based on the inherent properties of an endpoint that distinguishes it from other endpoints. Endpoint identity needs to be supported with credentials. A credential is evidence or testimonials that support a claim of identity or assertion of an <u>attribute</u> and usually is intended to be used more than once.¹

Endpoint Integrity Protection ensures the endpoint is in the configuration required to perform its functions predictably.

Endpoint Access Control ensures that proper identification, authentication and authorization is performed prior to granting any resources or services.

Endpoint Secure Configuration and management controls updates of security policy and configuration at the endpoint, including upgrades and patches of known vulnerabilities.

¹ See [IIC-IIV2022]

Endpoint Monitoring and Analysis includes integrity checking, detecting malicious usage patterns, denial of service activities, enforcement of security policies and analytics that track security performance indicators.

Endpoint Data Protection provides controls to preserve the integrity, confidentiality and availability of its data.

Endpoint Security Model and Policy governs the implementation of security functions on the endpoint.

Endpoint Protection relies on Endpoint Physical Security and establishing the Endpoint Root of Trust. The root of trust determines the confidence in the system and its identity and ensures integrity and access control to its resources. Once established, the endpoint state must be maintained and tracked in accordance with the system model and policy.

Endpoint Monitoring & Analysis is responsible for ensuring the prevention, detection and recovery from any activity deviant from policy, while Endpoint Configuration & Management ensures that all changes made to the endpoints are performed in a controlled and managed manner.

Endpoint Data Protection is responsible for protecting access and preventing tampering with data-at-rest and data-in-use on the endpoint through encryption, isolation and access control. Data protection spans all data on the endpoint, including configuration, monitoring, and operational data.

The overall security of endpoint is defined in the security policy and enforced through the security model for all controls.

7.4 COMMUNICATIONS AND CONNECTIVITY PROTECTION

Protection of communications and connectivity provides physical security of the endpoint connectivity to the network, protecting Information Flow in the Network, and Cryptographic Protection of communications between endpoints. The network is in fact, a collection of communicating endpoints¹. These two functions, in Figure 7-4, are supported by areas that traverse the four building blocks at the top layer: *Network Configuration & Management, Network Monitoring & Analysis, Communicating Endpoint Protection* and *Physical Security of Connections*.

¹ See [IIC-IIV2022]

Communications & Connectivity Protection

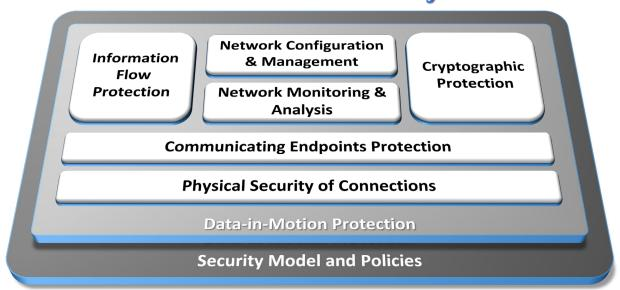


Figure 7-4: Functional Breakdown for Communications and Connectivity Protection

Communication and connectivity security should consider the following functions for protecting and controlling data-in-motion.

Physical Security of Connections ensures that the physical connectivity layer (cables, radios) to the network is protected.

Communicating Endpoints Protection provides some of the functional security building blocks, such as cryptographic keys, to secure communication between endpoints.

Cryptographic Protection uses cryptographic technologies to protect authenticity of communicating parties and integrity and confidentiality of exchanged data and metadata.

Information Flow Protection ensures that only permitted kinds of messages and content reach sensitive systems and networks by isolating network flows using network segmentation and perimeter protection technologies.

Network Configuration and Management controls updates to all network elements and provides enforcement of security policy and configuration for the communications, including network segmentation, cryptographically protected communications settings, and configuration of gateways and firewalls.

Network Monitoring and Analysis collects network data for analysis and includes intrusion detection, network access control, deep packet inspection and network log analysis.

Data-in-Motion Protection provides controls to preserve the integrity, confidentiality and availability of its data.

Communications and Connectivity Security Model and Policies govern the implementation of security functions on communications.

The functions listed above are interdependent and interact with each other to deliver security capabilities. For example, to establish secure communication, the communicating endpoints themselves must be secure and apply Cryptographic Protection.

The policy for data-in-motion protection across all of the functions ensures the confidentiality, integrity, and availability of all data travelling between two endpoints. In addition, the Security Policies for Communications and Connectivity Protection define how elements in the network are allowed to communicate with each other. Both policies must be comprehensive, consistent with each other and account for other key system characteristics including safety, privacy, reliability and resilience to protect availability, integrity and confidentiality of communications.

7.5 SECURITY MONITORING AND ANALYSIS

Security monitoring and analysis is responsible for capturing data on the overall state of the system from the endpoints and connectivity traffic then analyzing it to detect possible security violations or potential system threats. Once detected, a broad range of actions derived from the system security policy should be executed. This Monitor-Analyze-Act cycle may complete in real-time or execute later to identify usage patterns and detect potential attack scenarios.

Security Monitoring & Analysis Monitor Analyze Act **Endpoints &** Behavioral Proactive/ Communication **Analysis Predictive** Reactive Detection Secure Remote Rule-Based Logging Analysis & Recovery Supply Root Cause/ Chain **Forensics Monitoring & Analysis Data Protection Security Model and Policies**

Figure 7-5: Functional Breakdown for Security Monitoring and Analysis

Security monitoring and analysis falls into three top-level functions:

Monitor. As determined by the security model and policy, monitoring captures and aggregates data from each of the sources in the system:

 Endpoints & Communications: Monitoring data is gathered by a local agent running on each of the endpoints and communications in the system obtaining information on the implementation of security controls in accordance with the system security policy.

- Secure Remote Logging: The sending and receiving of log messages using secure communications.
- Supply Chain: Collecting data from all system and component builders in the supply chain to assure that security requirements are met.

Analyze. Analysis uses looks for events (for example, violation of security thresholds) and trends that may uncover certain system security vulnerabilities or threats. This phase stores and saves the information for audit or other mining purposes. There are two types of analysis:

- Behavioral Analysis observes the usage patterns in the system and learns what is appropriate behavior for the system.
- Rule-Based Analysis monitors for violations of predefined policy rules that define events that should never occur in the system.

Act. Having analyzed events and trends, action must be taken. There are three types:

- *Proactive/Predictive* attempts to mitigate threats before the attack begins by observing leading indicators of an imminent attack.
- Reactive Detection & Recovery provides manual and automated responses to attacks in progress and tries to mitigate them to recover and return to normal runtime state.
- Root Cause/Forensics analysis and forensics investigates the underlying vulnerabilities and exploits after the attack.

Monitoring is supported by the other functions in this layer. Monitoring requires protection for the collecting agents at the endpoint, and that the communication between the monitoring and analysis agent, if required, is also protected. Monitoring encrypted channels may not be possible, so monitoring of data-in-motion requires coordination with the policy defining the level of protection of communication between endpoints.

The data collected is protected according to the monitoring and analysis data policy. This policy may be more restrictive than policies for other data types, as it contains aggregated and sensitive information about the system. The security model and policy determine the data captured describing the overall state of the system that is input to the analysis phase.

7.6 SECURITY CONFIGURATION AND MANAGEMENT

Security Configuration & Management is responsible for the control of changes to both the operational functionality of the system (including reliability and safety behavior) and the security controls ensuring its protection. For example, security configuration and management provide stability to the system by ensuring that all changes to the system are performed in a secure, controlled and trusted way.

Security Configuration & Management Endpoint Identity Management Endpoint Configuration & Security Management Communications Configuration & Management Security Model Change Control Configuration & Management Data Protection Security Model and Policies

Figure 7-6: Functional Breakdown for Security Configuration and Management

Security configuration management includes following functions:

- Secure Operational Management is responsible for managing the secure and controlled changes to all aspects of the operational system, except for security controls for which it is performed separately by Security Management.
- Security Management is responsible for ensuring and executing the secure and controlled changes to the security policy and functions throughout the system. It should remain separate from Secure Operational Management.
- Endpoint Identity Management generates, updates and revokes machine (and user) principals and cryptographic materials (keys, certificates, etc.) used in the identification of the endpoint.
- Endpoint Configuration & Management is responsible for configuring and managing secure and controlled changes to the endpoint including both endpoint operational and security function. This function may be performed by a local agent on the endpoint or through a shared trusted central facility.
- Communications Configuration & Management configures and manages the security controls specifically for communications and the network.
- Security Model Change Control is the process by which changes to the security model and security policy are managed in the configuration and management process.
- Configuration & Management Data Protection is the function that is responsible for protecting all data (at rest, in use and in motion) related to the configuration & management of the system.
- Security Model and Policies is the process that governs security configuration management functions.

To change the configuration on security controls, the security model should be transformed into actionable settings in the security policy, including the identification and configuration for the endpoints and their connectivity. The level of granularity for configuration and management of the system varies depending on the systems and trust requirements captured in system security model and policy.

7.7 DATA PROTECTION

This section focuses on the security aspects of data protection.

It is worth noting that the term "data protection" is more encompassing in scope than the "data security", yet it is often used interchangeably with it. Data protection covers adjacent domains such as integrity, privacy, confidentiality, and sovereignty. These domains utilize security mechanisms to implement and enable their methods and procedures, however they are broader in scope and tend to be tied to specific legal and regulatory requirements. For example, in the jurisdictions where the EU GDPR¹ privacy regulation applies, security mechanisms such as encryption (data-in-motion, data-at-rest and data-in-use) are used to implement anonymization and pseudonymization. However, GDPR covers a broader scope of requirements, many of which are process-based, for example informed consent and the right to be forgotten.

Data is pervasive throughout the <u>IIoT</u> system. Each set of data has a different lifecycle, time of relevancy and potential risk associated with its compromise. The threat may result from its modification, interception or duplication. The effects of attacks on data vary from immediate change in system behavior to more subtle negative behavior in the future.

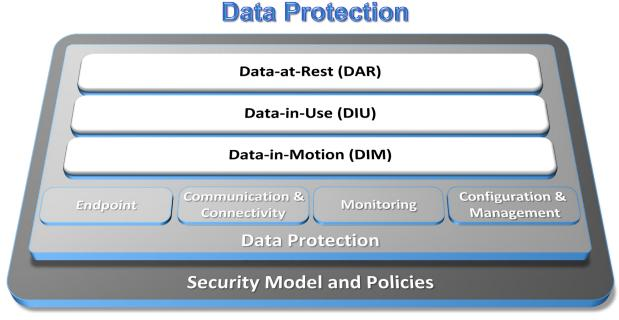


Figure 7-7: Functional Breakdown for Data Protection

¹ see [EU-GDPR]

Figure 7-7 shows a functional breakdown of the building blocks for data protection in the security framework. Different types of data to protect include:

- Endpoint Data Protection refers to operational and security related data used, stored or moved through the endpoint.
- Communications & Connectivity Data Protection addresses all data pertaining to the operations of the network communications and connectivity and the data transmitted across these connections between endpoints.
- Monitoring Data Protection refers to all data generated by the system in response to tracking current state and changes of key system parameters, indicators and activities relevant in ensuring system trustworthiness.
- Configuration & Management Data Protection is all the data relating to the security or operational configuration of the system including all endpoints and connections.

The data protection strategies for each type of data fall into three categories¹:

- Data-at-Rest (<u>DAR</u>) is stored data that is neither being processed nor transferred. DAR may be stored in databases, data lakes and applications, residing on persistent storage media such as network-attached storage drives, storage area networks, cloud-based storage drives,, on a local <u>USB</u> drive or in a solid-state disk (<u>SSD</u>) in an endpoint (see chapter 8, page 66).
- Data-in-Use (<u>DIU</u>) is data being processed, for example placed in non-persistent storage such as random access memory (<u>RAM</u>) and <u>CPU</u> caches and registers.
- Data-in-Motion (DIM) is data being transferred from one location to another.

Data, whether in-motion, in-use, or at-rest, must be protected against unauthorized access and uncontrolled changes by applying functions such as confidentiality controls, integrity controls, access control, isolation and replication. The level of protection should be commensurate with the impact of data loss or falsification.

7.8 SECURITY MODEL AND POLICY

The Security Model & Policy covers regulatory, organizational and machine levels of security (see Figure 7-8). The Security Policy describes the security objectives of the system, and the Security Model is a formal representation of security policies enforced in the system. Various security models may be applicable in a system, and the scope of these models may address different security functions or security domains within it. Security Model & Policy encompasses all security aspects of the system including how to protect endpoints, communications and data. It also defines what is to be monitored, analyzed and recovered and who and how changes may be made to all aspects of the system.

_

¹ See [IIC-IIV2022]

Data Protection Security Policy Configuration & Management Security Policy Monitoring & Analysis Security Policy Communication & Connectivity Security Policy Endpoint Security Policy Security Model Security Policy System Security Objectives

Figure 7-8: Functional Breakdown for Security Model and Policy

System Threat Analysis

The key functions provided in security model and policy are as follows:

- System Threat Analysis function is responsible for performing the iterative and continuous process of identifying the threat capabilities, the threat's possible access to the system and assessing the system's vulnerability to attack.
- System Security Objectives building block is responsible for setting the security objectives
 of the system in terms of the confidentiality, integrity, availability and accountability
 requirements for the system. These objectives serve to guide in the creation of the
 specific security policy for the <u>IIoT</u> system.
- Security Model is the function that provides formal representation for specifying and enforcing the security policies for the IIOT system.
- Security Policy for the system is the living document that defines the processes, rules, security measures and controls to be enforced throughout the <u>IIoT</u> system.
- Endpoint Security Policy is the function responsible for defining and communicating the security policy for all endpoints in the <u>!loT</u> system and ensuring that it is executed in a secure and controlled fashion through the respective Endpoint Secure Configuration & Management function.
- Communications & Connectivity Security Policy is responsible for defining and communicating the security policy for all communications and connectivity in the <u>IIoT</u> system and ensuring that it is enforced system-wide via the Network Configuration & Management function.

- Monitoring & Analysis Security Policy is the function block responsible for defining and communication the security policy for all monitoring and analysis activities in the <u>IIoT</u> system and making sure that it is enforced system-wide via the Monitoring & Analysis function.
- Configuration & Management Security Policy is responsible for setting and communicating the security policy for the processes and controls associated with configuration change and management in the <u>IIoT</u> system. The Security Management capability is responsible for ensuring that this policy gets communicated to all the endpoints and communications capabilities of the system.
- Data Protection Security Policy is the building block responsible for defining security policies pertaining to protecting the availability, integrity and confidentiality of data in all forms in the IIoT system.

The Security Policy includes policies for the system and sub-policies for the endpoint protection, communications and connectivity protection, security monitoring and analysis, security configuration and management and data protection (see individual sections 7.3 to 7.7, starting at page 54). The system threat analysis enables the creation of the security objectives for the system, derived from regulations and standards. From these objectives, the applicable security policies are selected based on the industry vertical, customer base, geographic location and other considerations. The security policy describes the overall business-risk considerations and defines the guidelines for securing the day-to-day proper functioning of the system. This policy is then transformed into a security model and determines and drives requirements to the functionality of the building blocks of the security framework. For example, each machine-level security policy specifically covers the security policies associated with the endpoint and the devices it may be connected to or in control of.

7.9 From Functional to Implementation View

The functional view presented the six key building blocks for <u>IIoT</u> security. These functions serve as guidance for implementing security end-to-end across <u>IIoT</u> systems in the context of trustworthiness. A set of security design principles should guide the capabilities and techniques employed in the implementation view of a specific implementation.

As per Saltzer and Schroeder,¹ implementers should consider eight design principles prior to implementation of security capabilities for their <u>HoT</u> system:

- Principle of economy of mechanism: keep the design as simple and small as possible.
- Principle of fail-safe defaults: base access decisions on permission rather than exclusion.
- Principle of complete mediation: every access to every object must be checked for authority.

¹ See [Saltzer1974]

- *Principle of open design*: a design should not be secret. The mechanisms should not depend on the ignorance of potential attackers, but rather on the possession of specific, more easily protected, keys or passwords.
- Principle of separation of privilege: where feasible, a protection mechanism that requires two keys to unlock it is more robust and flexible than one that allows access to the presenter of only a single key.
- *Principle of least privilege*: every program and every user of the system should operate using the least set of privileges necessary to complete the job.
- Principle of least common mechanism: minimize the amount of mechanism common to more than one user and depended on by all users.
- Principle of psychological acceptability: it is essential that the human interface be
 designed for ease of use, so that users routinely and automatically apply the protection
 mechanisms correctly.

A broad number of capabilities and techniques may be applied to implementing each of the functional building blocks. Annex B, page 157 provides an overview of these mechanisms and their respective applicability to each of the functional building blocks.

8 PROTECTING ENDPOINTS

Endpoints cover the entire spectrum of <u>IIoT</u> devices including sensors, actuators, programmable logic controllers (<u>PLC</u>), electronics devices designed for control of the logical sequence of events¹, and massive cloud servers with significant computing capabilities. An endpoint may be part of a control network, a concentrator between multiple communications streams, or routing traffic between other endpoints inside of the cloud infrastructure. The endpoints may be on dedicated hardware or shared or virtualized hardware. Endpoint security should consider at least these security functions as described in section 7.3, page 54.

Endpoint Protection Endpoint Monitoring Endpoint Endpoint & Analysis Integrity Access **Endpoint Secure Protection** Control **Configuration & Management Endpoint Identity Endpoint Root of Trust Endpoint Physical Security Endpoint Data Protection Security Model and Policies**

Figure 8-1: Functional Breakdown for Endpoint Protection

The checkmarks in Table 8-1 show the implementations for security functions that mitigate the vulnerabilities and threats to the endpoint.

_

¹ See [IIC-IIV2022]

Security Objectives			Functions and Techniques	
Availability	Integrity	Confidentiality	Description	Section
✓	✓	✓	Endpoint Physical Security	8.3
	✓		Establish Roots of Trust	8.4
✓	✓	✓	Endpoint Identity	8.5
✓	✓	✓	Endpoint Access Control	8.6
	✓		Endpoint Integrity Protection	8.7
✓	✓	✓	Data Protection	8.8
✓	✓	✓	Endpoint Monitoring & Analysis	8.9
✓	✓	✓	Endpoint Configuration & Management	8.10
	✓	✓	Cryptography Techniques for Endpoints	8.11
✓	✓	✓	Isolation Techniques for Endpoints	8.12

Table 8-1: Endpoint Objectives, Functions and Techniques (Chapter 8 Outline)

Along with the building blocks for endpoints, two techniques that apply to all building blocks, isolation and cryptography, are described in this chapter.

Cryptography Techniques is a discipline that embodies principles, means, and mechanisms for the transformation of data to hide its information content, prevent its undetected modification and prevent its unauthorized use.

Concealment of resources sometimes uses *Isolation Techniques* (see section 8.12, page 86) to provide visibility only to those that have authorization.

8.1 SECURITY THREATS AND VULNERABILITIES ON ENDPOINTS

Endpoints have many potential vulnerabilities susceptible to malicious or unintentional errors. Figure 8-2 shows a broad range of solutions stacks ranging from a bare metal application (left side) to a guest <u>OS</u> running in a virtual machine on a hypervisor (right side) that isolates applications in their respective containers. Each configuration has strengths and weaknesses that must be evaluated for each application. For example, bare metal applications generally have fewer security controls implemented, but run on more resource-constrained hardware. On the other hand, a hypervisor-based security solution requires more processing power but can dedicate an entire virtualized instance to security.

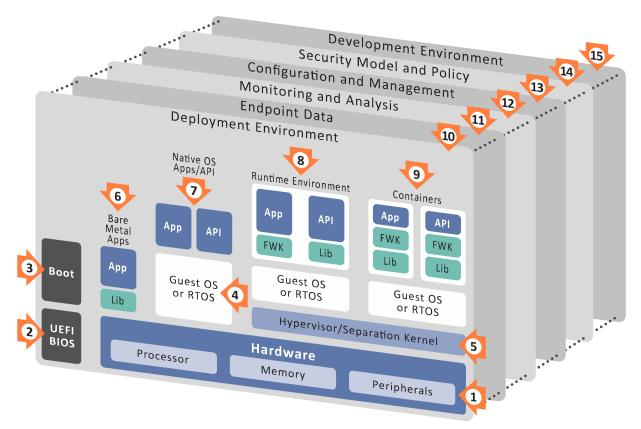


Figure 8-2: Threats and Vulnerabilities to IIoT Endpoints

As shown in Figure 8.2, a broad range of threat and vulnerabilities exist in different facets of the endpoints in each of the following areas:

- Changes in hardware components and configuration, ①: Hardware integrity must be assured throughout the endpoint lifecycle to deter uncontrolled changes to the hardware components. A potential vulnerability of the hardware is the usurpation of some part of the hardware resources. The endpoint must be able to protect itself against unauthorized access and the monopolizing of key resources such as memory, processing cycles and privileged processing modes.
- Intercepts or overrides of the system boot process, ②+③: The endpoint boot process can be altered by modifying the firmware interface between the hardware platform firmware and the operating system such as the *unified extensible firmware interface* (<u>UEFI</u>) or *basic Input/output system* (<u>BIOS</u>)¹. Changes to the bootloader are another threat as changes could compromise the integrity of the endpoint by starting unauthorized or insecure versions of the operating system. Attacks at this level could also affect the normal or secure boot process of the endpoint, the recognition of all the hardware resources and the establishment of a solid root of trust for securing other components.

¹ See[UEFI] and [BIOS]

- Compromises to the Guest OS, Hypervisors and Separation Kernels, (4+5): These software layers control allocation of hardware resources to applications. Attacks to these layers can alter the behavior of the system, allow information flows to bypass security controls and enable attackers to gain privileged access to endpoint hardware and software resources. Once access is gained to this layer, attackers will have the opportunity to affect the entire software stack and further alter security controls built into this level.
- Illicit changes to Application Software, Application Containers, or exposed Application Programming Interface (API), ⑥+⑦+⑧+⑨: Endpoint applications are often the target for malware, or an attacker seeking to infiltrate and compromise the endpoint. Execution of malicious applications or overriding of application APIs can adversely impact the trustworthiness of the endpoint. Exposed APIs should also be protected against denial-of-service attack where continuous access from unauthorized users could limit the responsiveness and access to the exposed functionality.
- Vulnerabilities of the *Deployment Environment* process, (a): Errors and potential malicious code may also infiltrate the endpoint as part of the endpoint deployment, management and monitoring processes. For example, the installation of incorrect or malicious code, malicious scripts, compromised components, intercepted communications, or unauthorized replacement of a package on the update server could compromise the integrity of the endpoint. Reduction of possible endpoint configurations in large-scale endpoint deployments will be important in reducing complexity and vulnerabilities in the deployment process. DevOps, a set of practices that combines software development and IT operations, should be protected at each stage of the development and deployment lifecycle.
- Unwanted changes to *Endpoint Data*, ①: Data throughout the endpoint from low-level firmware all the way up the software stack represents a key area of vulnerability. These vulnerabilities include unauthorized access to mission-critical or private data. Attackers may adversely affect the behavior of the system by injecting false data. Denial-of-service attacks on data access may impede timely and accurate execution of the endpoint functionality resulting in costly outcomes.
- Breach of the *Monitoring and Analysis* system, ②: An attacker could gain visibility on the functions of the monitored system. For example, an attacker could modify monitoring data to make it appear as if a particular event did not occur. Modification of the security logs and monitoring data may result in undetected vulnerabilities or compromised states. As a result, attackers would benefit from a coverage gap, compromising endpoint hardware and software or destroying evidence of their activities after an attack.
- Vulnerabilities in Configuration and Management, (3): Vulnerability of the Configuration and Management system may result from improper access control to the configuration management system, insertion of unauthorized changes in the system or corruption of update payloads. Updates to the endpoints should be planned and managed so as to limit the number of different operational configurations and reduce fragmentation of the fleet.

- Key and Certificate Management Vulnerabilities: Weaknesses in key and digital certificate
 management lead to credential and identity theft that enable attackers to launch manin-the-middle¹ and impersonation attacks. Protecting private key stores is critical to
 ensuring the integrity of endpoints, systems, communications, applications, and data, all
 of which rely on uncompromised private keys.
- Uncontrolled changes to *Security Model and Policy*, (a): Modification of the security policy and derived security models represent a serious threat to the system and its endpoints. Equally, weakness in the security policy is an area for exploitation by potential attackers.
- Vulnerabilities in the *Development Environment*, **(5)**: The introduction of weaknesses during the software development lifecycle can leave the <u>HoT</u> systems susceptible to attack. These weaknesses may be introduced during planning, design and coding. Use of vulnerable or malicious libraries or untrusted development frameworks may lead to their inclusion in the resulting code running in the <u>HoT</u> system. Integration of controls at each stage of the software development and deployment lifecycle is critical to defending against attacks on the software supply chain.

After consideration of all the above-mentioned potential threats to the endpoint, a sound and thorough assurance process is required to ensure that the resulting system is trustworthy. Gaining assurance about the software integrity of the endpoint includes gathering evidence across all of the development and operational lifecycle. This effort should determine whether potential weaknesses, like those in 'Common Weakness Enumeration' (CWE)² have been avoided, removed or remediated, and then tagging that baseline and using it to verify that correct software is loaded at boot. The ISO/IEC 19770³ specification on Software Tagging may be useful for tagging software at the source. This provides assurance that those packages come from authenticated and authorized sources.

8.2 ARCHITECTURAL CONSIDERATIONS FOR PROTECTING ENDPOINTS

Implementing security on endpoints depends upon their computational and communication capabilities. On the edge, endpoints may be resource-constrained devices with less computing power and with static configurations. In the cloud, endpoints may be servers with extraordinary computational capability and dynamic configurations.

Endpoint security architecture should be modular, scalable and non-intrusive to the <u>OT</u> processes. Common building blocks and consistent interfaces across different endpoints ease integration and enhance end-to-end security. Consistent <u>API</u>-level capabilities across all endpoints (e.g., the edge, the communications and the cloud) promote a clear integration framework. Security isolation techniques separate capability and services while limiting their exposure and possible threat vectors.

³ See [ISO-19770]

¹ See [MitmAtt]

² See [CWE]

Many deployments are spread across numerous legal entities where data ownership rights and implementation choices may lead to liability concerns. These concerns may lead to integration inconsistencies that can complicate even the most straightforward architectural choices.

8.2.1 ENDPOINT SECURITY LIFECYCLE

An <u>IIoT</u> security model begins with the security capabilities of the endpoints, as implemented by the vendors. Their choices have long-lasting effects on the security potential of the endpoint. Hardware is difficult to change after manufacture, and software too depends directly upon the vendors' willingness and ability to test for security flaws properly.

Once the vendors have delivered the endpoint to the market, the system builder inherits the burden of integrating the products securely. Ideally, the system builder designs a framework for end-to-end security across the system. In practice, inconsistencies between the vendors' security controls and the quality of their implementation often require additional effort.

A security maturity model such as the IIC IoT Security Maturity Model enables a holistic view of the necessary targets for the governance and security enablement and hardening domains and can be mapped to industry-specific maturity models. This enables evaluation of implementation mechanisms and architectural design, development and maintenance processes. Both the operational user and the system builder can evaluate the maturity of the security posture holistically, rather than depending on penetration testing after the security has been implemented. This allows for future security needs to be shared with manufacturers, and both a roadmap of security capabilities, as well as the results of the periodic (hopefully frequent) testing of the security, to define clearly how the security improves over time to react to the threat environment.

8.2.2 Hardware versus Software

Implementing security in hardware as opposed to software offers some specific advantages and disadvantages that must be considered for <u>IIoT</u>. Specialized tamper-resistant hardware provides a greater level of trust, particularly for cryptographic keys and operations. However, this comes at a cost, either monetary or in terms of management and update complexity. Software security has been dominant in <u>IT</u> and enterprise settings, but those solutions may not translate well to <u>OT</u>-based environments. Software security solutions generally have a lesser level of trust but have better infrastructure for management and updates.

Battery life is a concern for many resource-constrained devices. In most cases, hardware-assisted security dramatically extends the useful battery life compared to software.

Often, hardware implementations are not upgradable, so the performance and battery life increases may come at the cost of a rigid and static implementation of the security functionality. If a vulnerability in the algorithm is found, it is more difficult to make the needed changes to the device. Architects must weigh these conflicting requirements when determining the balance

¹ See [ENER-C2M2]

between hardware- and software-enabled solutions. Field-programmable gate array (FPGA) chips provide both accelerated hardware benefits as well as re-programmability.

Hardware security modules (<u>HSM</u>) offer hardened and isolated hardware components for security operations. Common functions include strong tamper resistance, cryptographic key storage to enable lifecycle management, such as key generation/derivations leading to strong authentication to enable secure device onboarding and authenticating communications channels. An HSM may also be leveraged for providing security during the device upgrade process, such as firmware/software updates, key rotations, and reconfigurations.

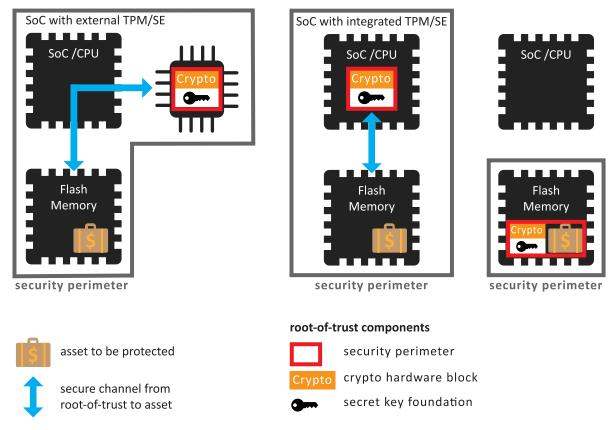


Figure 8-3: Hardware Root of Trust Options

HSMs generate and store private key material and enable the creation of a root of trust (RoT), explained in section 8.4, page 75, in the form of secure elements. Three types of secure elements include: discrete hardware component, embedded in processor, or flash memory based.

The discrete hardware HSM provides complete isolation from the processor and memory and is best suited for key storage, protection of integrity measurements, and attestation.

The processor-embedded RoT is embedded in the MCU or System on Chip (SOC) to enable a secure boot measurement to assure the integrity of the processor boot sequence. This can leverage processor-based hashing engines that can be faster than discrete HSM components to speed up the boot process.

The flash memory-based RoT is embedded in the flash memory to enable a single component to set the security perimeter around executable firmware/software/data that resides on the silicon, allowing for retrofit of security capabilities to existing devices.

A common implementation of hardware-based security is the Trusted Platform Module (<u>TPM</u>)¹, and can be deployed as a discrete hardware element, or as firmware in the processor RoT. The TPM is sometimes difficult to qualify because it is simultaneously a standard, an implementation, and in some cases a discrete hardware chip on the endpoint. The standard describes a hardware component that performs crypto operations separate from the <u>CPU</u>. This component is generally used for key generation, key storage, signing and sealing of data and similar operations. The implementation takes place in a separate discrete hardware chip, or in a dedicated hardware component that may be co-located on the same physical die as the CPU, but in an isolated region.

Often working in conjunction with an <u>HSM</u> is another element, which may be hardware- or software-based: the Trusted Execution Environment (<u>TEE</u>). The TEE is an isolated area on the device platform providing security functionality for integrity and confidentiality. The TEE offers a higher level of security by separating the security functionality from the operational functionality on the main <u>CPU</u>. Common security functions include isolated execution of security operations, integrity of code loaded and data stored, and confidentiality for data stored in the TEE. It protects data-at-rest and data-in-use within the TEE. A software-based TEE could be a virtual gateway running on a hypervisor, isolating the security functionality from the operational applications running in a separate virtual instance. Other examples of software TEE include Docker containers and Trusty TEE for Android <u>OS</u>.² Examples of hardware TEEs include the GlobalPlatform TEE, Intel Converged Security and Manageability Engine (CSME), and ARM TrustZone.³ There are also hybrid hardware-backed software-defined TEE implementations such as Intel Software Guard Extensions (SGX).⁴

8.2.3 Brownfield Endpoint Considerations

In brownfield deployments, the endpoints are deployed for long periods of time, sometimes for decades, but they should be upgraded to safe levels. The primary consideration is not to disrupt the existing business process with added security controls or false-positive security events. Security controls should be loosely coupled to industrial processes to minimize the interdependencies between them.

The most common technique for implementing security quickly and effectively is to deploy a security gateway that provides security capabilities to the devices behind it. Common functionality includes:

Storing and managing identity on the gateway isolates the identities so they can be maintained for each device behind the gateway. This may limit the number of devices that a single gateway may manage.

² See [Docker] and [Andr-Trusty]

_

¹ See [TCG-TPM]

³ See [GloP-TEE], [Intel-AMT], [Ruan2014] and [ARM-TrustZ]

⁴ See [Intel-SGX]

Mutual authentication on behalf of devices behind the gateway with devices in front of the gateway makes it appear that the brownfield device is capable of maintaining identity and performing mutual authentication, even though the gateway is performing these tasks.

Authorizing network traffic to filter traffic down to only those flows that are explicitly allowed between the two devices. This is a network allowlist of allowed communications; all others should be logged and potentially blocked.

Confidentiality and integrity controls can encrypt the data for confidentiality or to sign the data for integrity purposes.

Using a gateway is generally quicker and cheaper to implement than modifying the devices in the environment. Gateways can be deployed relatively quickly to provide a consistent level of security across all of the devices, and to manage the devices uniformly. Gateways can also eliminate vendor-specific management inconsistencies between devices. This makes security independent of the make, model and manufacturer of the device. Gateways provide network-level security, but not the edge-device integrity and security that would provide fine-level control and visibility. Gateways are an initial step to achieve a quick increase in security to a consistent level. Later, device-level security capabilities such as runtime integrity controls can be added.

8.3 ENDPOINT PHYSICAL SECURITY

Endpoints are deployed in a broad range of environments with different security requirements for protecting assets against theft, tampering, vandalism, or adverse effects from environmental conditions. This protection may be integral to the endpoint (e.g., detection of changes to hardware configuration) or provided as part of an enclosure encapsulating the endpoint (e.g., protective rack enclosure for the device).

Physical access techniques are widely used in industrial systems to prevent unauthorized users from physical contact with endpoints and communication devices. Examples include physical perimeter security measures, such as doors and walls where access to unauthorized parties is prevented with access control techniques (locks, biometrics, <u>RFID</u> cards) and monitored by surveillance of the assets to be protected. Standards such as <u>NIST</u> SP 800-53 'Physical and Environmental Protection' (PE)¹ provide information on methods for physical protection, access control and monitoring.

Some endpoints, such as smart meters and environmental sensors, must reside outside physical perimeter security. Physical enclosures may provide tamper evidence that exposes modification events as well as indicating the severity of tampering. Such enclosures can deter unauthorized casual tampering and protect system components from adverse weather conditions and other hazards that may cause unexpected failures. The enclosures should provide stable operating conditions by delivering controlled power source, stable temperature, protection from dust and other environment substances that could adversely affect the endpoints determinism. Physical access to endpoints that provide ports for peripherals, such as <u>USB</u>, should be controlled to prevent unauthorized attachment of peripherals.

¹ See [NIST-800-53]

Depending on the threat model, the endpoint should implement tamper-resistant hardware components or other secure storage to prevent key extraction. The level of protection from hardware attacks by a device can be accredited using certifications¹. Endpoints may have physical tamper protection features built-in that are capable of detecting and reporting any change to the physical hardware including its sub-components. Essential endpoint parts may be tagged with unique identification numbers preventing their use outside the configured context. Hardware protection mechanisms should be able to detect the substitution of any component with less capable or malicious replacements.

In highly controlled and regulated environments, the physical security status of the endpoint should be monitored and controlled automatically as part of the endpoint monitoring and configuration management functions. This kind of physical security should be able to detect and report any unauthorized access or modifications to the physical configuration or integration of the hardware. These endpoints could expose an interface allowing higher-level system physical security services to monitor or receive notifications pertaining to the security status of the endpoint easily.

8.4 ESTABLISH ROOTS OF TRUST

The *roots of trust* (RoT), or trust roots, are bases comprising hardware, software, people and organizational processes used to establish confidence in the system². An endpoint without a correctly implemented RoT will lack the ability to establish confidence that it will behave as intended.

The root of trust in a device determines the level of confidence in the authenticity of the credentials belonging to that particular device. The root of trust should be able to generate, manage and store at least one identity.

The strength of the <u>RoT</u> determines the level of trust attainable by the device. The level of security provided by the RoT depends on how it is implemented. The RoT should be simple and well protected against compromise to ensure its integrity. Ideally the RoT should be implemented in hardware, referred to as a *hardware root of trust* (<u>HRoT</u>). A HRoT is a stronger security control than a software- or firmware-based RoT. Hardware technologies such as <u>TPM</u> and <u>HSM</u> (discussed in section 8.2.2, page 71) provide efficient platforms for implementing RoT.

For many systems, the <u>RoT</u> is provided by the Unified Extended Firmware Interface (<u>UEFI</u>), which replaces the <u>BIOS</u>. It measures the integrity of the firmware stored in flash memory, ensuring it cannot be modified without authorization (having the proper keys), thus forming the RoT.

There are different types of roots of trust as explained in Trusted Computing Group³ <u>TPM</u> Specification.⁴

⁴ See [TCG-Spec]

IIC IISF 2.0 of 2023-06-12

¹ See [FIPS-140-2]

² See [IIC-IIV2022]

³ See [TCG]

An *attestation* is the issuance of a statement based on a decision that fulfillment of specified requirements has been demonstrated¹. The trust root must be *attestable*, meaning it has a mechanism to share its integrity and the level of security it is providing to other trusted systems securely.²

8.5 ENDPOINT IDENTITY

Endpoint identity is a building block that enables a broad range of security controls that depend on proper handling of identity. For example, identity is the basis for trust in asset management, authentication, authorization, and remote maintenance.

An *entity* is an item with a recognizably distinct existence. For example, a device is an entity. But some devices comprise multiple endpoints, each of which is an entity, and each endpoint comprises multiple components, each of which is also an entity. *Identity* is an inherent property of an entity that distinguishes it from all other entities. An identity must exist in a namespace to allow it to be referred to without ambiguity. A *credential* is evidence that supports a claim of identity. An example of an identity is an entity identifier that is unique within a particular namespace; the credential would be the key.

An endpoint may have a single identity, or multiple identities, used for different applications. Credentials are used to verify the identity of the endpoint. There are several levels of trust that may apply to an endpoint, depending on the threat model of the particular <u>!!oT</u> system. Each level of trust determines the minimum-security capabilities of the credentials, including credential uniqueness, credential storage, and credential usage (e.g., for authentication, authorization etc.). Digital certificates, <u>RFID</u>, passwords, biometrics and <u>OR</u> codes are all examples of credentials but vary greatly in their level of trust.

One common example of a credential is a cryptographic certificate (e.g., X.509 digital certificate), which is a cryptographically signed structure that binds public keys to an identifier for the entity (i.e., a distinguished name). Certificates may be generated and signed by a certificate authority (<u>CA</u>), for better level of trust, but can be self-signed for localized self-assertion of trust requirements.

The level of trust attributed to a credential depends on its uniqueness and strength. An IP address, a MAC address and a QR code are all credentials, and they are unique, but they are not strong, as they can be falsified to impersonate another endpoint. A cryptographic certificate is both unique (with appropriate randomness) and strong (depending on key type and length). However, if the private key associated with the certificate is not stored and processed in protected storage and memory, the certificate can still be compromised.

Several standards exist that provide guidance on choosing the right level of protection for endpoint identity: ISO/IEC 29115, IEC 62443 and ISO/IEC 24760-1.³

¹ See [IIC-IIV2022]

² See [TCG-TPM-Spec]

³ See [ISO-29115], [IEC-62443-11], [IEC-62443-21], [IEC-62443-23], [IEC-62443-24], [IEC-62443-31], [IEC-62443-33] and [ISO-24760-1]

In ISO/IEC 29115, four levels of authentication (LOA) are described in the list below:

- Low: Weak credential with no crypto (IP address, MAC address, etc.), or insecure authentication protocol.
- Medium: multi-factor authentication, and secure authentication protocol with secrets being protected (no crypto), and controls to prevent attacks on stored credentials.
- High: multi-factor authentication, and cryptographically protected authentication protocol, and any <u>RoT</u> (e.g., software keystore, or <u>OS</u>-enforced access control on a file system).
- Very High: all methods described in High plus the addition of tamper-resistant <u>HRoT</u> (including credential storage and cryptographic operations inside the HRoT), and cryptographically protecting privacy-sensitive data in the authentication protocols.

The descriptions above list the levels including their mapping to a notion of trust levels from lowest to highest in strength.

In IEC 62443 four security levels (SL1-4) of protection are described for seven foundational requirements (FR), one of which is 'Identification and Authentication Control'. These four levels of security pertain to the security of the system in general as a measure of confidence that the system is free of vulnerabilities. For the 'Identification and Authentication Control' FR, technical security requirements are defined for identifying all entities (human, software processes and device). The security requirements (SR) for the selected required SL enable asset owners to assess the capability required to protect credentials.

If no threat exists against the endpoint, cleartext credential, such as identification numbers may be used. In some rare instances, it may not be required for all endpoints to support identity, but the risks should be well understood and documented. ISO/IEC 24760-1¹ defines three levels of trust for identities: identity, unique identity and secure identity. Industrie 4.0 provides information² on what a secure identity technology consists of, and in the case of digital identity a secure identity is a certificate protected by an HROT such as a TPM³.

8.6 ENDPOINT ACCESS CONTROL

Endpoint access control depends on two related concepts: authentication and authorization.

Authorization is the provision of assurance that a claimed characteristic of an entity is correct. Authorization is the granting of rights, including granting access based on access rights. Authorization depends on verification of the mapping of identity of the entity compared to the rights and privileges on services and resources. Therefore, authorization is dependent upon authentication.

¹ See [ISO-24760-1]

² See [Ind4.0-SecId]

³ See [TCG-TPM]

An entity comes in two forms: human and non-person entity (<u>NPE</u>). Both types of entities must provide credentials to assert their identity.¹ Credentials may be used for various purposes: authentication, identification and authorization. The secret parts of the credential required for authentication for both humans and NPE must be protected.

8.6.1 ENDPOINT AUTHENTICATION

The process of establishing trust through endpoint authentication, or identity assertion of the remote endpoint, has several steps. First, an attestation must be made that the credentials are of the proper level of strength, and that they are in the possession of the appropriate entity. Then, the actual value of data in the credential is evaluated for correctness. Finally, validity of the credential must be tested to ensure that the credential is not suspended, revoked or expired.

All successful authentication attempts do not result in the same level of trust in the identity of the remote endpoint. There are different levels of entity identity assurance based on what type of credential is applied to that authentication, how the credential is stored, and what actual authentication technique is implemented.

Strong cryptographic credentials are recommended for most endpoints. In addition, credentials should be stored in the strongest storage available, ideally in trusted hardware.

Mutual authentication is preferred over one-way authentication implementations wherever possible to prevent impersonation of the unauthenticated endpoint. Multi-factor authentication is recommended where possible for critical endpoints.

Application of more secure protocols that establish confidence in the remote endpoint identity wherever possible is recommended. Furthermore, implementation of proper authentication schemes that demonstrate possession and/or ownership of a credential while limiting exposure of the credential material should be part of the process for creating connections between endpoints. For example, implementing mutual authentication via Kerberos² prior to establishing a Transport Layer Security (TLS)³ tunnel is a common technique that avoids transmitting passwords over the network.

As part of the communication authentication process, the level of trust in the credential should be evaluated. Verification of the strength of the cryptographic algorithm used, capabilities of the hardware at the endpoint microcontroller, and evidence of the storage of the credential material, etc. may be required to evaluate the level of trust to grant to a successful authentication transaction.

8.6.2 ENDPOINT COMMUNICATION AUTHORIZATION

All communications between endpoints must be not only authenticated, but also authorized. Every connection attempt in an <u>IIoT</u> environment should be evaluated to determine whether it

² See [MIT-Kerb]

³ See [IETF-RFC5246]

¹ See [ISO-29115]

fits the endpoint or communication policy. Any such violation must generate an event notification and may result in a block of the network connection attempt.

Authorizing a connection attempt involves asserting that the port, protocol, application, library and process is allowed via policy. Authorization may be enforced either on the endpoint or on the network. On the endpoint, much more information is available to determine the nature of the communication allowing for a more informed authorization decision.

8.7 ENDPOINT INTEGRITY PROTECTION

Measuring the device boot process enables the validation of its integrity, so we may assert that a device has powered up in a known good state. Given that devices may not be rebooted for long periods of time in <u>OT</u> environments, both static and dynamic integrity assurance of the runtime should also be implemented. Identity material must be properly secured in the trust roots to maintain its integrity and avoid identity spoofing, and data integrity must be monitored and maintained to establish trust in the data, including both data-at-rest and data-in-motion.

8.7.1 BOOT PROCESS INTEGRITY

The boot process initializes the main hardware components and starts the operating system. Trust must be established in the boot environment before any trust in any other software or executable program can be claimed. That's why the booted environment must be verified and determined to be in an uncompromised state.

Measuring the boot-process enables the detection of manipulation of the host <u>OS</u> and software, so that malicious changes in the behavior of the devices can be detected. It enables boot-time detection of *rootkits*, *viruses* and *worms*.

The terms *trusted boot* and *measured boot* both refer to the process by which every entity in the booting sequence measures the next entity in the execution chain before executing it. It creates a chain of trust during the boot sequence whereby each element is measured and then executed (if in appropriate state) throughout the boot process. The measurements can be remotely attested and later used to evaluate trust on the endpoint.

Some boot-process-protection technologies interrupt the boot process if an improper component is detected. The term authenticated, *verified* or *secure boot* refers to technologies that interrupt and halt the booting process if the device is not in the desired state¹.

A verified boot process is a type of trusted boot where the boot firmware and software are signed, but not measured; in this type of boot protection, the system will halt if the verification of a boot component fails. However, if an attacker defeats the root of trust in a verified boot process, there is no way to determine that the system has been compromised.²

With measured boot, it is possible to boot a maliciously corrupted system, however, this can be detected through attestation. Halting the process with verified boot terminates the boot process;

¹ See [NIST-800-147]

² Physical attacks, such as booting from a USB drive, are common attacks to overcome verified boot.

with measured boot, on the other hand, the system completes the boot process even with failed attestation and is still in the position to be fixed.

The boot process protection provided by host processors can be enhanced with hardware. Depending on the host system and threat analysis, a choice can be made between several methods involving the security hardware. Vendors of device <u>CPUs</u> promote the support of boot-process protection inside their processors. For PC-based systems, the *unified extensible firmware interface* (<u>UEFI</u>) specification¹ specifies a boot process whereby the validity of system firmware is checked along with features to block unauthorized writes to the flash. It also defines implementation guidelines and preliminary evaluation methods.

In addition to CPU-based boot process protection, several flash memory device vendors are now producing hardware security-enhanced flash memory products that incorporate boot process protection capabilities. At platform boot or reset, these new devices measure the platform boot firmware, the OS and any applications that reside within the flash to determine if the flash image content has been modified (indicating that it may have been compromised). Features are typically provided to enable implementation of *verified* or *measured* boot solutions². Capabilities to implement automatic recovery to a trusted platform code integrity state as well as flash memory image restoration are also emerging in certain flash memory models. Boot protection-equipped flash memory devices are susceptible to some physical attacks, such as side-channel³ or man-in-the-middle attacks⁴, depending on the specific implementation of the secure element in flash, which can vary. When implementing flash memory-based boot protection, the level of security should meet the threat model protection requirements.

A significant problem with boot-process protection is the management of the measurements (integrity metrics). If the endpoint needs to be updated in the field, the integrity metrics approved for software and firmware in its boot process also need to be updated in a secure way. This management mechanism adds effort during the development and the lifetime of the device. The implementation of boot process protection on a device is not overly complex, but when this is extended to the whole system, implementation may require a significant effort. Normally, such complexity is managed by external management services, and is an integral part of supporting remote attestation protocols.

8.7.2 RUNTIME INTEGRITY

After the boot-process integrity has been attested to, the <u>OS</u> is running, and applications can execute. Runtime integrity controls monitor, and ideally, enforce the integrity of the endpoint beyond the boot process.

Denylist controls seek to identify files that contain malicious code elements, commonly known as malware. Malware is malicious software designed specifically to damage or disrupt a system,

² See [UEFI-ScBt]

-

¹ See[UEFI]

³ See [SidChnAtt]

⁴ See [MitmAtt]

attacking confidentiality, integrity or availability¹. Denylist controls define *signatures* that identify code elements as undesirable. It is challenging to provide a thorough denylist of malicious indicators and keep the file size small enough on a resource-constrained endpoint. Moreover, new threats are constantly being discovered, so these definitions must be updated. The everpresent risk of an unknown vulnerability (a "zero-day vulnerability") being exploited without being detected explains why denylist technologies are commonly associated with traditional antivirus products, and so more closely aligned with more loosely controlled <u>IT</u> operations rather than a safety-critical, and tightly regulated <u>OT</u> environment.

The obverse of denylist integrity protection, *allowlist integrity protection*, seeks to identify only those files that are deemed "good." Signing an executable and validating the signature prior to execution is one approach to creating some sort of cryptographic identifier that authoritatively confirms that the file has not been altered from its intended form. The allowlisting of files also protects against runtime integrity compromised by insertion of previous version of the file or incompatible version of files, such as known library files to be mistakenly or intentionally inserted in the system. In practice, many vendors avoid this technique because of the complexity in signing all the files during software development and release cycles. Alternatively, file hashing provides a separate ledger of hashes for allowed files. If a particular executable is not on the allowlist ledger, or the hash of the executable does not match the hash in the ledger, then its execution is blocked. All modifications to the ledger must be controlled and be equally protected against tampering too.

Memory-region protection controls memory-access rights, thus creating a <u>TEE</u> that prevents unauthorized access. Protection can be implemented in hardware, software, the <u>OS</u>, the separation kernel or the firmware. It is common to assign the memory regions during the boot process. This is especially effective in small, simple, resource-constrained devices.

Dynamic integrity controls include such applications as host intrusion detection (<u>HID</u>) or host intrusion protection (<u>HIP</u>) or runtime process integrity attestation controls. HIP monitor and analyze an endpoint, as well as the network traffic, looking for anomalous activity or known signatures that trigger alarms. HIPs may also monitor application access to protected resources, protected <u>RAM</u>, and privileged directories on the file system.

While there is no definitive best way to implement device integrity solutions, as much runtime integrity should be implemented as is possible within the constraints of the device.

8.8 ENDPOINT DATA PROTECTION

Securing data in endpoints involves data-at-rest (<u>DAR</u>) and data-in-use (<u>DIU</u>). The protection strategy for data-in-motion (<u>DIM</u>) differs at the edge, the cloud, and in the communications. Cryptography enforces data confidentiality and ensures integrity of the data. It may be used on all the data, only the sensitive portions or the entire storage medium. In practice, multiple data protection techniques may be applied simultaneously, providing protection from different types of attacks.

_

¹ See [IIC-IIV2022]

8.8.1 DATA CONFIDENTIALITY

One difficulty in the security field is that the terms "confidentiality" and "privacy" are similar to each other, yet they are also distinct. This difficulty manifests itself in other fields, such as business, legal and medical fields.

IAPP¹ defines information privacy as "one of the four classes of privacy, along with territorial privacy, bodily privacy, and communications privacy. The claim of individuals, groups or institutions to determine for themselves when, how and to what extent information about them is communicated to others." It is a state when a data subject (a person) is free from public interference and disturbance. This extends to personal data or personally identifiable information (PII). In most cases, the enforcement of data privacy is done on behalf of the data subject by government organizations (via laws and regulations).

IAPP defines data confidentiality as "data that is protected against unauthorized or unlawful processing." It is a situation when certain information deemed sensitive is not disclosed to unauthorized parties. It is the responsibility of the data owner to enforce data confidentiality. To implement confidentiality, cryptography can render data unintelligible to unauthorized entities that do not have the proper key for decryption of the data. The algorithm must be designed and implemented to ensure that no unauthorized party can determine the keys associated with the encryption or derive the plaintext. Data confidentiality may be mandated by regulations. When the confidentiality requirement relates to the privacy of the records because it contains personally identifiable information (PII) or personal data, it is referred to as data privacy.

Some fields in a record may contain sensitive data that requires confidentiality while other fields need to be processed by an application. In this case, *data tokenization* can replace sensitive fields, or the value can be modified so confidentiality and privacy of the data in those fields is preserved (Figure 8-4).

¹ International Association of Privacy Professionals, see [IAPP]

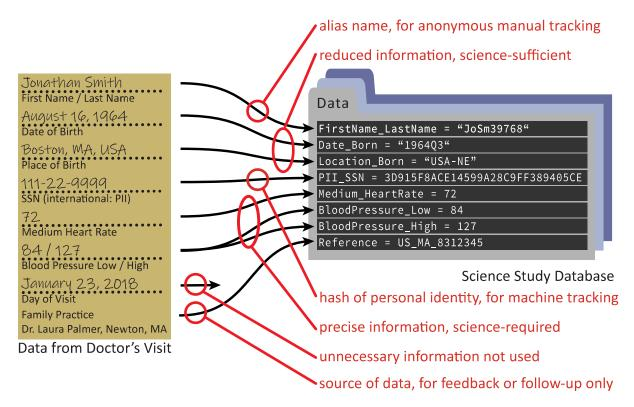


Figure 8-4: Example of Tokenization in a Medical Record (pseudonymization)

Using data tokenization to achieve "pseudonymization" does not relieve the organization from its data privacy obligations. The reason is that it is possible in theory to reconstruct the original personal data if the tokenization logic is compromised.

If personal data is replaced with generic codes (with the purpose of releasing the medical data for research for example), the link between the data subject and the released personal data is permanently broken with no theoretical or practical way to link the data to the subject. This approach, referred to as anonymization, relieves the organization from its data privacy obligations vis-à-vis the released data.

Data loss prevention (<u>DLP</u>) is commonly used to manage data confidentiality. DLP controls the usage of data, such as documents, records, emails, or any other sensitive data, in order to detect and prevent data breaches. DLP can either be endpoint-based or network-based. *Endpoint-based DLP* controls attempts to access or move data internally or externally of the endpoint. Internally, endpoint DLP controls and prevents data access across a physical device bus such as a hard drive, <u>USB</u> drive, or printer. Externally, endpoint DLP controls and prevents communications, including data before it passes over a network adapter. Network-based DLP relies solely on identifying confidential or sensitive information as it is being communicated between endpoints. Both attempts to identify violations of data-use policy but have different implementations.

8.8.2 DATA INTEGRITY

Data integrity is the property that data has not been altered or destroyed in an unauthorized manner¹. Traditional <u>OT</u> data integrity techniques (e.g., a <u>CRC</u> checksum) increase reliability and resilience of a system but are not effective against some malicious alterations due to their lack of cryptographic strength. Newer techniques such as digital signatures provide greater trust in integrity measurements.

In general, data stored on the endpoint consists of two types: executable data (e.g., binary code and interpreted scripts), and non-executable data (e.g., raw data, configuration files, log files).

Non-executable data is operated on by executable data (code). The integrity of executable data is protected by runtime integrity techniques as explained in section 8.7.2, page 80.

The integrity of the non-executable data, the data-in-use (DIU), must be monitored while the data is being operated on. The <u>DIU</u> integrity is enforced by:

- proper coding techniques (such as using appropriate programming languages, implementing buffer-overflow protection, and strict checking of correct input parameters to prevent against injection attacks) and
- runtime integrity techniques that detect changes in data and monitor memory access to detect and protect against memory attacks.

A common data integrity technique to detect alteration is the *digital signature*. The digital signature uses a secret or a private key to generate cryptographic signatures that record what the actual data was at the time of signing. This enables anyone to validate the integrity of the signed data at any point in the future but requires more runtime processing effort to implement the cryptographic functions. Ideally, the signing key is kept in protected storage such as an <u>HRoT</u>, and the signing operation is performed in a <u>TEE</u> such as a <u>TPM</u>.

Applying digital signatures provides stronger integrity than hashing. In addition, since any party can validate the data, common security operations, such as software and firmware updates, can validate the integrity of the update prior to applying it. Also, configuration files and log files on the endpoint can be verified to ensure their integrity at any point in the future.

8.9 ENDPOINT MONITORING AND ANALYSIS

Monitoring mechanisms should also be protected. Endpoint monitoring concerns itself with detection of possible tampering with or compromise of devices, which would result in incorrect reporting of events. Monitoring of the endpoint security status may be performed internally on the endpoint or may be performed externally to the endpoint. Monitoring of least-capable edge devices will most likely be executed from another endpoint in the operational domain.

¹ See [IIC-IIV2022]

8.10 ENDPOINT CONFIGURATION AND MANAGEMENT

The endpoint must provide secure and controlled changes to the endpoint components, though in some rare cases no security is desired. All updates and changes should be signed, their payload encrypted and actions logged for subsequent auditing and recovery of the endpoint. These services should be provided non-intrusively to the operational functionality and have a separate logical connectivity to system-level configuration management and control.

8.11 CRYPTOGRAPHY TECHNIQUES FOR ENDPOINT PROTECTION

Cryptography is the discipline that embodies principles, means, and mechanisms for the transformation of data in order to hide its information content, prevent its undetected modification and prevent its unauthorized use. Cryptography is used to perform a number of security operations at the endpoint. Providing an in-depth description of cryptographic techniques and algorithms is out of the scope of this document. The following information clarifies some concepts and is included for completeness.

Endpoints must always use standard cryptographic algorithms. These algorithms should be implemented utilizing safe-coding practices, and whenever possible, with libraries that are updated and maintained regularly. Creating cryptographic algorithms without a public evaluation should be avoided.

In addition, keys must be random, not predictable, and of sufficient length to preclude brute force or exhaustive searches of the available key space. Two classes of *random-number generators* (RNG) are commonly used: deterministic and non-deterministic. Deterministic RNG (also called Pseudorandom Number Generators) use a secret starting value, called a *seed*, to initialize the generation algorithm, while non-deterministic RNG depends on some unpredictable physical source that cannot be easily controlled. RNG should be provided by the hardware of the device, but this can be challenging in resource-constrained devices.

The length of time that a specific key is valid for use by legitimate entities is called the *cryptoperiod*. Cryptoperiods limit the exposure if a single key is compromised. When a key is compromised, a key revocation process must be in place to notify that the keying material is invalid before its cryptoperiod has expired. Unfortunately, the process associated with changing keys may be complex, so a *key management system* that automates the various steps in the key management is recommended.

Not all endpoints require cryptographic controls. In some cases, data may be publicly available, not requiring any confidentiality controls. In other cases, redundant sensors may be reporting the same measurement; so, tampering with any of the sensors' data could be detected, removing the need for cryptographic integrity controls. Other surrogates, such as gateways, may be performing cryptographic operations on behalf of the endpoint.

Embedded designers may offload some, or all, cryptographic operations in computing resource-constrained devices to secure *microcontroller units* (MCU). The most common motivation is a

¹ See [NIST-KEYM]

desire to keep crypto credentials in a secured environment along with increased performance and reduced burden on main processor. A need for secure random number generation can also be a factor. More secure MCU have high-quality random generator modules, cryptographic engines built with countermeasures to address physical attacks or a strong, unique public/private key-pair injected at manufacturing time.

Training and organizational maturity are required to deploy security correctly. For example, well-established cryptographic algorithms with appropriate key sizes and key management are required.

8.12 Isolation Techniques for Endpoint Protection

Isolation refers to the technique used to shield a component of a system from unwanted effects where an element of the endpoint cannot be affected by other elements of the endpoint, thus shielding its functionality from failures and malicious activity.

There are several isolation models. Each is described in turn.

8.12.1 Process isolation

The process isolation model relies on the operating system to isolate business or operational components from the security components at the process level (see Figure 8-5, left). Hierarchical protection domains protect functions and data from inadvertent or malicious failure acting as a gate to protect more privileged layers from less privileged layers.

Process isolation is the predominant security deployment model in the industry today. However, compromising any component within the operating system, including applications and libraries, breaks the integrity of the device and may form a foothold for further attacks.

Examples of process isolation include security agents, software libraries that perform security operations, a software key store and any directory and file access control lists that depend on <u>OS</u> enforcement of the security.

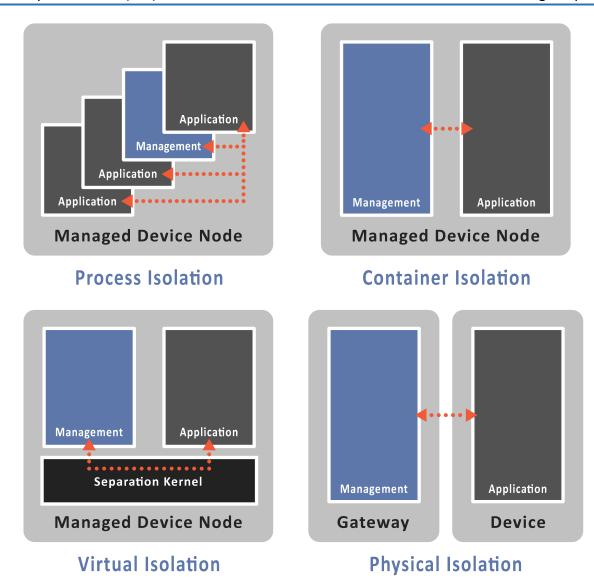


Figure 8-5: Endpoint and Module Isolation Techniques

8.12.2 Module Isolation

The module isolation model implements either hardware-or software-enforced boundaries (see Figure 8-5). Software modules rely on the <u>OS</u> to enforce the resource isolation boundaries; hardware modules use a physically different compute element on the same platform. Hybrid modules combine both approaches.

Examples of software modules include:

 Operating system-managed containers such as Android (Trusty <u>TEE</u>) or Linux containers such as LXC and Docker.¹

¹ See [Andr-Trusty], [LinuxC-LXC] and [Docker]

- Secure memory mapping that provides appropriate entry/exit locations for security to be implemented down to very small IoT sensor-type devices.
- Network interface controllers that embed policy and enforcement directly on the hardware of the network interface so that only a predefined set of source/destination, port and protocol combinations from the security policy can communicate to/from the endpoint. All other communication attempts result in failure.

Hardware modules separate the security implementation by enabling a separate compute engine, either on the same chip or on the same board, or on a daughter board in the same physical entity. This creates a security coprocessor that implements some level of security functionality that is separate from the main processor's computation engine. Common examples of hardware modules include:

- <u>TPM</u>: The TPM (see section 8.2.2, page 71) is a trusted execution environment (hardware root of trust) that provides secure storage of credentials, and protected execution of cryptographic operations. It is isolated from the main <u>CPU</u>, and implemented either as a discrete chip, a security coprocessor (see below), or in firmware.
- Security coprocessor: Building an off-<u>CPU</u> security presence in a trusted execution environment (including a hardware root of trust) on a separate chip, enables a number of security capabilities to be implemented including all of the <u>TPM</u>-type operations, but also additional integrity controls, security for communications, event monitoring, security analytics and other security-related operations. The key to this approach is having the security elements deployed on a physically separate chip.

8.12.3 VIRTUAL ISOLATION

The virtual isolation model—sometimes referred to as hypervisor isolation—uses a hypervisor to implement isolation between each virtual instance running on the device. As a result, one of the instances running on the hypervisor can be a security instance that acts as a TEE on the device. The virtual instance TEE may store confidential information, such as identity material, and may implement security controls such as mutual authentication, connection authorization, cryptographic functions, firewalling, deep packet inspection, integrity controls and remote boot attestation functions. The device boot process often measures the hypervisor for integrity, and the hypervisor then measures each virtual instance before starting it, thereby extending the chain of trust into the virtual TEE such that the integrity can be assured immediately after booting. After that, runtime integrity controls must ensure that the virtual TEE integrity remains intact.

One of the advantages of the virtual <u>TEE</u> comes in the form of consolidation of multiple platforms on the same physical hardware. This follows the cloud model for consolidating a number of physical servers onto a single hypervisor to benefit from the economies of scale. This enables, for example, combining Programmable Logic Controller (<u>PLC</u>) logic and a Windows Human Machine Interface (HMI) on the same physical device in an <u>IIoT</u> environment.

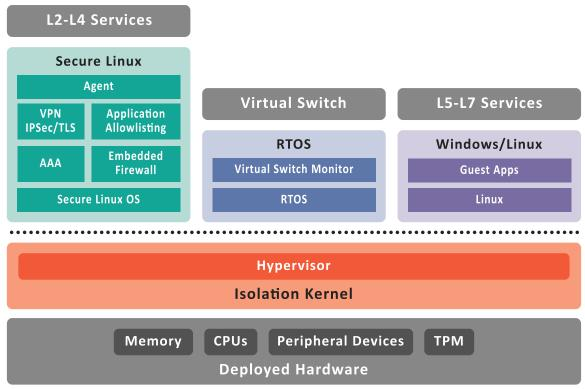


Figure 8-6: Virtual Isolation

Virtual isolation enables the same economies of scale that have driven the growth in cloud adoption. On the edge, virtualization enables <u>OT</u> components to function without change in their existing operating system, while allowing security functions to run independently in its own <u>OS</u>. As the security OS is on the same physical device as the OT operating system, it can provide many controls such as embedded identity, secure boot attestation and communication interceptor pattern, all below the OT operating environment.

Virtual isolation augments brownfield software deployments with security capabilities below the <u>OS</u>. The security does not reside in the guest OS, but rather in a dedicated security OS, acting as a <u>TEE</u>, that implements many of the security operations on behalf of the guest OS. This is analogous to deploying a gateway inside the device, rather than in front of it. The advantage for brownfield deployments is that it doesn't require changes to guest source code and that the application itself is oblivious to the existence of the security OS protecting it.

Separation kernels are a specific form of virtual isolation. They provide strong isolation that covers all the resources provided by the underlying hardware platform (processor time, memory and I/O devices). In addition to isolating components from each other, they also enable communication control between components and devices according to a security policy.

In contrast with monolithic hypervisor kernels, separation kernels do not implement many services commonly associated with operating systems, such as device drivers, file systems and network stacks. Separation kernels exist to provide separation between components and enable controlled communication among them. By intentionally limiting the functionality of the kernel

to isolation and simple IPC primitives, separation kernels have greatly reduced attack surface and implementation complexity.

8.12.4 Physical Isolation

Physical isolation moves the security to a completely separate device. A security gateway, firewall, unidirectional gateway (see 9.2.6, page 101), network switch or air gap can further enforce the separation of a device from another device performing security functions. This is discussed in section 8.2.3, page 73.

8.13 Resource-Constrained Device Considerations

Resource-constrained devices have the same security requirements as more powerful devices, including run-time protection, boot-time protection, communication authentication, configuration management and contribution to larger analytics systems.

Resource-constrained devices must be able to perform crypto operations. Newer devices are capable of performing crypto operations using hardware accelerators, co-processors, and embedded accelerators. These are often integrated through *system on chip* (SoC) designs, where a single integrated circuit integrates not only the CPU, but also the network controller and other features. *Field programmable gate arrays*, which may also have a CPU co-processor, are another popular SoC solution for accelerating crypto operations since the algorithms can be updated in the future. All of these techniques greatly increase device performance and battery life. It is now possible to build endpoints that combine embedded acceleration with new algorithms to provide the best compromise between upgradability, performance and security.

Device manufacturers now implement embedded cryptographic capabilities into crypto accelerators that occupy only a small portion of the real estate on a single chip, through <u>SoC</u> designs. Some of these crypto accelerators are built to hardware security module standards.

Although such chips and algorithms make it easier to build security into new devices, many manufacturers are saddled with decades-old devices that do not have such capabilities. For these systems, either the manufacturer must update the firmware to support new software supporting efficient software crypto operations and protocols, such as *ID-based encryption*¹, or they must be implemented in gateway devices.

Unfortunately, many industrial protocols do not yet support adequate authentication, but insecure protocols can be tunneled over Transport Layer Security (TLS) and other lower-layer protocols to provide needed security properties such as authentication. Alternatively, individual commands, messages and datagrams are sometimes authenticated at a higher *data object* layer without trusting, and without needing to trust, the underlying protocol.

If the device is able to perform state-of-the-art cryptographic operations, then it can verify the integrity, authenticity, pedigree and authorization of specific firmware to run. Furthermore, it can authenticate connection requests.

¹ See [Fuji-MAT]

<u>RSA</u> is one of the most widely used asymmetric cryptographic algorithms. Other algorithms such as those based on elliptic curves can provide similar cryptographic strength as RSA, but with smaller key sizes, offering benefits such as lower space and processing requirements. For example, a 283-bit <u>ECC</u> key is equivalent to a RSA 3072 bit key¹. This means elliptic curve cryptography (ECC) algorithms may be more suitable for resource-constrained endpoints. Many parameters must be considered in the choice of elliptic curve algorithms as described in IETF RFC 6090².

Configuration management can be done securely, and the device can safely contribute security telemetry to broader analytics systems in ways that the device's telemetry can be authenticated. Run-time security can be provided either in-device, or in a trusted gateway.

Implementing hardware acceleration in a *field-programmable gate array* (<u>FPGA</u>) enables algorithm agility, which allows changing algorithms in the future due to security considerations. custom *application-specific integrated circuits* (<u>ASIC</u>) cannot be changed, which is an important consideration for long-lived devices.

Other constraints include wireless limitations, battery consumption, intermittent availability of communications and constraints on maintenance windows, making updates less frequent. This forces run-time security to be based on allowlists instead of denylists and increases dependency on third-party security. Support for updates as small as 40 Kbytes, in contrast to gigabyte-sized images, makes it possible to update with orders of magnitude less bandwidth and battery consumption compared to monolithic updates. Other impacts of unreliable communications include careful consideration of key management and key revocation strategies, sometimes declining Certificate Revocation Lists (CRL) in favor of Online Certificate Status Protocol (OCSP) or OCSP stapling, Short Lived Certificates (SLC), or evergreen certificates depending on the specific constraints of the specific system.

² See [IETF-RFC6090]

¹ See [IETF-RFC5480]

9 PROTECTING COMMUNICATIONS AND CONNECTIVITY

The communications and connectivity function in Industry Internet of Things systems supports exchange of information among endpoints. It provides interoperable communications to facilitate component integration. The level of protection required depends on the threats to such information exchange. This information can be IoT sensor updates, telemetry data, commands, alarms, events, logs, status changes or configuration updates.

Communications & Connectivity Protection Information & Management Network Monitoring & Analysis Cryptographic Protection Cryptographic Protection Cryptographic Protection Physical Security of Connections Data-in-Motion Protection Security Model and Policies

Figure 9-1: Functional Breakdown for Communications and Connectivity Protection

Historically, industrial systems have emphasized information flow protection over cryptographic technologies. More recently, <u>IIoT</u> applications employ cryptographic controls such as those applied at transport layer (e.g. <u>TLS</u> or <u>DTLS</u>) or middleware layer (e.g. <u>DDS</u>). <u>IIoT</u> systems will most likely use both classes of techniques, as each class of technology protects against different set of network attacks.

These measures can only be effective if communication and connectivity are available, so risks associated with denial-of-service attacks on networks should be assessed and controls put in place. These controls include physical security, capacity planning, load balancing and caching. Authorization techniques that enforce principle of least privilege and intrusion detection techniques that alert, or block offending connections also help.

¹ See [IETF-RFC5246], [IETF-RFC6347] and [OMG-DDS]

9.1 **CRYPTOGRAPHIC PROTECTION OF COMMUNICATIONS & CONNECTIVITY**

Most IIoT applications should use standardized protocols whose functionality, including security and cryptography, have been evaluated and tested. IIC's 'Industrial Internet Reference Architecture' identifies and discusses requirements for <u>IIoT</u> core connectivity protocols.

9.1.1 SECURITY CONTROLS IN COMMUNICATION AND CONNECTIVITY PROTOCOLS

From an architectural standpoint, information exchange among different actors within a system happens over two abstract layers: a communication access and transport layer (corresponding to Layers 1 to 4 of the OSI model) that provides for exchange of bits and bytes, and a connectivity framework layer (corresponding to Layers 5 through 7) that uses the communication transport to provide syntactic interoperability among actors by exchanging structured data. Interoperability is the ability of two or more systems or applications to exchange information and to use the information that has been exchanged². Syntactic interoperability is interoperability such that the formats of the exchanged information can be understood by the participating systems. The figure below³ shows these abstract layers.

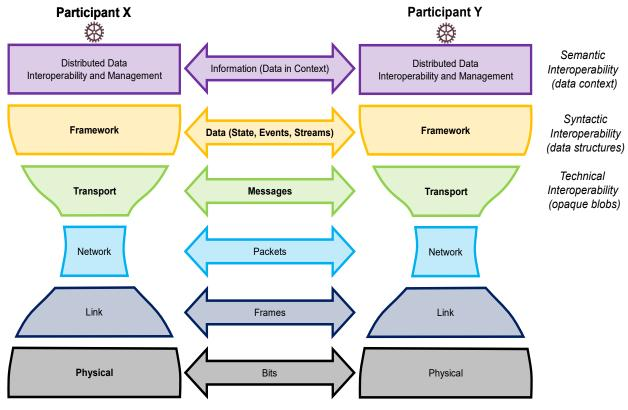


Figure 9-2: Communication and Connectivity Layers

² See [IIC-IIV2022]

¹ See [IIC-IIRA2022]

³ Originally published in [IIC-IICF2022]

Protecting communication links at each layer requires corresponding security controls and mechanisms applicable to that layer. Two important design questions are choosing which layer(s) to protect, and how to customize that protection for a given application.

Security controls in all layers may induce unacceptable performance costs, but securing communication only at the lower levels (e.g., <u>IP</u> level, with *Internet Protocol security* (<u>IPsec</u>) or transport level with <u>TLS</u> or <u>DTLS</u>) may not provide sufficient security for application-level traffic that requires fine-grained security controls.

9.1.2 BUILDING BLOCKS FOR PROTECTING EXCHANGED CONTENT

Where possible, information exchange security among communicating endpoints for sensitive networks and equipment should employ:

- explicit endpoint communication policies,
- cryptographically strong mutual authentication between endpoints,
- authorization mechanisms that enforce access control rules derived from the policy and
- cryptographically backed mechanisms to ensure confidentiality, integrity and freshness of exchanged information.

A first step in establishing secured communication is mutual authentication using cryptographically backed authentication protocols (i.e., by exchanging identity certificates, if a public-key infrastructure is set up). The parties must then exchange data according to the access control rules defined in the policy. For example, an endpoint collecting medical metrics that has been deemed authentic may not be permitted to share some patient data.

Confidentiality and integrity of exchanged messages should be achieved using standard techniques for encryption (i.e., symmetric algorithms such as <u>AES</u> and asymmetric algorithms such as <u>RSA</u>) and message authentication (i.e., digital signature schemes such as <u>DSA</u> and message authentication codes such as <u>HMAC</u>). These techniques often use cryptographic keys established during the mutual authentication process; encryption without message authentication should be avoided.

Communication protocols that do not provide integrity and confidentiality of exchanged messages could be routed through encrypted and authenticated tunnels or otherwise be contained by information flow control techniques. This improves security of legacy protocols.

9.1.3 CONNECTIVITY STANDARDS AND SECURITY

A core connectivity technology, as defined in 'The Industrial Internet of Things Connectivity Framework (IICF)'1, should:

- be an open standard with strong independent, international governance, such as <u>IEEE</u>,
 IETF, OASIS, OMG, 3GPP or W3C,
- be horizontal and neutral in its applicability across industries,

¹ See [IIC-IICF2022]

- be applicable, stable and proven across multiple industries and
- have standard-defined gateways to all other connectivity standards.

The figure below¹ shows prominent communication and connectivity standards at different <u>OSI</u> layers. An in-depth discussion of connectivity assessment is provided in the 'The Industrial Internet of Things Connectivity Framework (IICF)'.

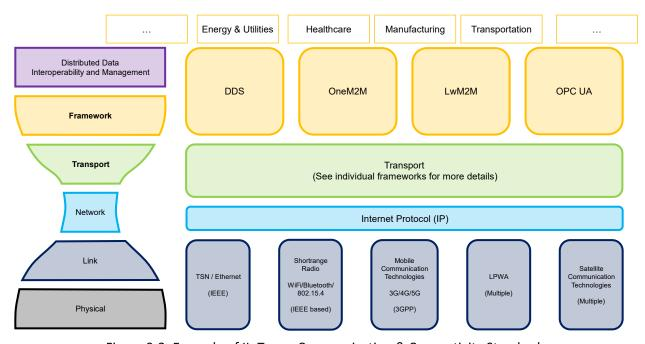


Figure 9-3: Example of IIoT core Communication & Connectivity Standards

9.1.4 CRYPTOGRAPHIC PROTECTION FOR DIFFERENT COMMUNICATIONS AND CONNECTIVITY PARADIGMS

Different information exchange patterns have different security requirements as well as applicable security tools. Widely used patterns in ILOT systems include request-response pattern and publish-subscribe pattern.

The *request-response pattern* can be used at any layer of the stack. Protocols using this pattern include Java Remote Method Invocation (Java RMI), Web Services/SOAP, Remote Procedure Call over Data Distribution Service (RPC-over-DDS), Open Platform Communication (OPC), Global Platform Secure Channel Protocol and Modbus. They vary in their support for security. For example, Modbus can't suppress broadcast messages, doesn't provide message checksums, and lacks support for authentication and encryption.

The primary types of threats for *publish-subscribe communication pattern* are unauthorized subscription, unauthorized publication, tampering and replay and unauthorized access to exchanged data that can threaten privacy, reliability and safety. Some implementations of this pattern (e.g., classic <u>MQTT</u> and <u>AMQP</u>) rely on intermediary message brokers store-and-forward messages, but the message broker could be a single point of failure. An alternative approach is

¹ Originally published in [IIC-IICF2022]

broker-free, peer-to-peer implementations such as the <u>DDS</u> standard. For message-broker-based solutions, either application-layer security can be used or encryption between broker nodes. With the peer-to-peer approach a multicast security approach can be used.

9.2 Information Flow Protection

Information flows are any information in motion, including IP messages, serial communications, data flows, control signals, removable media, printed reports and data carried in human minds. Controlling different types of information flows protects them against attackers.

Online information flows are generally the flows most accessible to remote attackers bent on sabotage or data theft by pivoting through intermediate systems and networks.

9.2.1 Controlling Information Flows in Brownfield Deployments

It can be costly to recertify the safety and reliability of hardware and software components. For example, regulations for discrete manufacturing in some jurisdictions demand that certain classes of automated equipment can operate at a manufacturing site only if all the equipment, hardware and software, has been safety-certified by a third party. None of it may be put into production without recertification. Vendors using commercial operating systems are often unwilling to pay the cost of recertification for security updates, technologies and methods. Consequently, equipment is often out of date. Even brand-new equipment may need:

- physical security measures to prevent unauthorized personnel from physical contact with sensitive equipment and networks,
- network perimeter security controls to prevent unauthorized messages from reaching sensitive equipment and networks and
- passive network intrusion detection to monitor suspicious communications patterns.

These approaches have been preferred for brownfield networks because they do not change any parts, and so do not require recertification. Whether that is sufficient for a given system should be determined during risk analysis.

9.2.2 Network Data Isolation

A *channel* is an independently identified, managed and monitored data flow at the transport, framework or application layer. There are three basic communications channels that are commonly defined: data, control and management channels. Each channel should be isolated from the others and managed and monitored separately, for example by using separate <u>TCP</u> connections, separate wireless frequencies, or separate publish/subscribe topics on a common event bus or message broker.

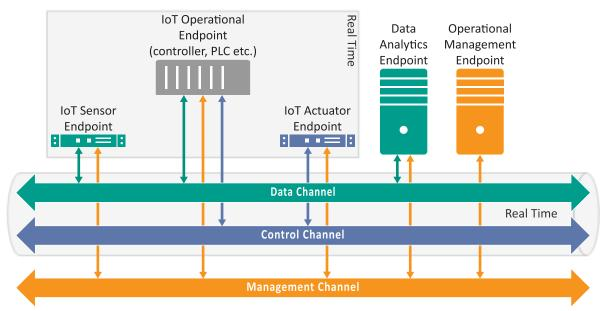


Figure 9-4: Hierarchical Communication Channels between IIoT Endpoints

The data channel, sometimes called the operational monitoring channel, is used to report operational information and the state of the endpoint. The control channel is used to alter the behavior of the industrial process and alter the state of the endpoint. The management channel carries administrative traffic such as machine profiles, security policies, endpoint configuration changes and access control settings. For example, a power meter may use separate data, control and management TCP/IP sessions, to report usage, remotely connect and disconnect electric service and update firmware versions, respectively.

Using separate communications channels can reduce the cost and complexity of managing and monitoring each kind of communication. There may be multiple instances of each type of channel active at any time on a given endpoint. Separate security controls can be defined for each channel. These include technical confidentiality controls such as encryption, network segmentation and communications authorization, as well as integrity controls such as message signing. Separate *quality of service* (QoS) requirements may also be applied to each of the channels to ensure message delivery within defined tolerances. See 11.6.1, page 128 for a detailed discussion of the management channels regarding security.

When using bi-directional protocols to communicate across trust boundaries, even "pure" monitoring channels can pose the threat of potential unauthorized access of <u>IIoT</u> endpoints, since any message permitted into a safety-critical or reliability-critical network segment might encode a platform-level attack, such as those based on buffer overflows.

9.2.3 Network Segmentation

Networks cannot be interconnected indiscriminately. Industrial security standards such as ISA/IEC 62443-1-1, ISA/IEC 62443-3-3, ANSSI, NIST 800-82¹ and others all recommend separating

¹ See [IEC-62443-11], [IEC-62443-33], [ANSSI-CMKM] and [NIST-800-82]

networks into segments, each segment containing assets with similar security policies and communications requirements. They also recommend assigning each network segment a trust level and protecting communications and connectivity through the perimeters of networks, especially between segments at different trust levels. For example, no site would intentionally expose a safety-critical device to the internet, because there is no reason to allow attackers to reach safety-critical equipment. There would always be a residual risk, no matter how thoroughly the device is hardened.

Network segmentation can be fine-grained or coarse-grained. Candidates for segmentation include public networks (such as the internet), business networks, operations networks, plantwide networks, control networks, device networks, protection networks and safety networks. Fine-grained segmentation is generally better, but it is usually costlier to maintain.

Security and device management networks are often candidates for segmentation. <u>LAN</u> and <u>WAN</u> networks permit <u>IT</u>-like management communications such as backups, security logging and updates to take place without interfering with time-critical or sensitive operations and communications. Segmentation can provide useful traffic management but may be of limited security value because of the size of the attack surface—every dual-ported device with access to both management and operations networks can serve as a pivot point for an attack jumping from one network to the other.

9.2.4 GATEWAYS AND FILTERING

Gateways control information flow between network segments. 'Industrial Internet Reference Architecture' defines a gateway as a "forwarding component enabling various networks to be connected." This definition is very general and describes any computing device with two or more network interfaces that forwards information between those interfaces.

Gateways may transform and forward information between segments without additional controls; for example, a protocol-translating gateway may translate legacy, insecure communications protocols into modern, encrypted protocols. Gateways may also filter information flows in many ways; for example, a firewall forwards only messages that match specific rules, and a unidirectional gateway is physically able to transmit information in only one direction and blocks all communications in the other direction.

Gateways with filters are used to implement network segmentation by controlling the flows of information passing between network segments. These filters may be bidirectional or unidirectional: a bidirectional filter forwards information both into and out of a connected network, while a unidirectional filter forwards information exclusively into or out of one or more network segments. Filters may also be message-based or information-based. Message-based filters preserve message structures at a certain layer of a protocol stack, and forward or do not forward messages at that layer. Information-based filters extract certain kinds of application-level information from one or more messages from a network interface and forward that

¹ See [IIC-IIRA2022]

information into another network while preserving no part of the originating network's message structures.

Gateways may encode significant application functionality. For example, a dual-ported historian server at an IT/OT interface can be thought of as a bidirectional informational gateway with significant persistence and analysis capabilities. The historian server uses device communications protocols to gather data from the OT network via one network interface and uses client/server protocols to publish data into the IT network via a second network interface. In another example, a Data Distribution Service (DDS) gateway often translates information streams at an application/middleware level, while also enabling secure persistence, secure distributed logging and secure data transformation.

Different kinds of gateways provide different degrees of security benefits. Legacy gateways can translate encrypted, authenticated communications into less-secure communications for legacy end devices so they can also participate in modern networks. Unidirectional gateways are physically unable to forward any information or attack back into protected networks. Gateway security capabilities should be matched to security needs carefully when they connect network segments at different trust levels. Unhardened gateways should not connect a network of legacy safety and control devices to a corporate network, or to the internet.

Gateways with filters control the flow of information passing between network segments. Message filters control the flow of messages at some layer of a protocol stack, while application gateways tend to control information flows more abstractly. Firewalls are examples of bidirectional message-filtering gateways embodying many security features.

Examples of important IIoT filtering technologies include:

- Air gaps are network segments with no online connection, wired or wireless, to any
 external network. Air gaps are the strongest form of filtering but provide none of the
 connectivity benefits.
- Layer 2 filters separate physical network signaling systems, but forward Open Systems Interconnection (OSI) Layer 2 network frames. Managed switches and bridging firewalls are examples of technologies that filter messages based on Ethernet Media Access Control (MAC) addresses or other device-level addressing. Virtual Local Area Networks (VLAN) switches are used for traffic management, but they are not security devices, so they are not recommended as perimeter protection mechanisms between network segments at different trust levels.
- Layer 3/4 filtering: The most commonly used <u>IIoT</u> message filters are firewalls able to filter messages based on network addresses, port numbers and connection state. Such filtering technologies are known as *packet filters* and *stateful inspection*.
- Application and middleware layer content filtering: Some firewalls and other message filters understand specific communications protocols and can filter messages based on application content. For example, an application layer filter might permit device register

read requests, but block write requests. Other filters might permit messages from a particular user, but not other users. This is called *deep packet inspection*.

- Message rewriting: Some message filters modify messages as they pass through the filter.
 For example, network address translation (NAT) filters change IP addresses and port
 numbers, and virtual private network (VPN) servers encrypt and decrypt message
 streams. VPN are often deployed in IIoT systems to help protect interactive remote access
 mechanisms, and to encapsulate and protect plain-text device communications protocols
 as they pass across WAN.
- Proxies are application-layer message filtering with message-rewriting capabilities.
 Typically, proxies maintain at least two similar transport-level connections: one to a device on a protected network, and one to a device on an external network. Proxies may answer queries or serve other protocol requests out of their own caches and data storage, or they may forward requests to external data repositories.
- Server replication: Server replication maintains a real-time copy of part or all of a protected industrial server on a less-trusted network segment, most commonly at IT/OT network perimeters. For example, a plant historian server may be replicated through an IT/OT firewall. The replication mechanism can act as a filter by replicating only a subset of historical data points out to the corporate network.
- *Virtual networks:* Virtual networks may implement message filters in hypervisors or virtual firewall hosts.

Most of these message filters can be implemented in gateway host or device software, or as real or virtual network appliances. In hosts or devices, these filters control messages and information exchanges for a single endpoint. As real or virtual network appliances, gateways with filters can control messages and information flows for entire network segments.

9.2.5 NETWORK FIREWALLS

Network firewalls are message-oriented filtering gateways used extensively to segment <u>IIoT</u> systems. Most firewalls are Layer 2, 3 or 4 <u>IP</u> routers/message forwarders with sophisticated message filters. Firewalls may be deployed as either physical or virtual network devices. A firewall's filtering function examines every message received by the firewall. If the filter determines that the message agrees with the firewall's configured traffic policy, the message is passed to the firewall's router component to be forwarded. Firewalls may also rewrite messages, most commonly, via performing encryption or *network address translation* (NAT).

In addition, a full-featured firewall may include the following features:

- virtual private networks with the ability to forward messages through an encrypted tunnel,
- *user accounts* requiring users to authenticate with the firewall before message forwarding is enabled for that user or for the user's computer,

- *inline anti-virus scanning* allowing files to be scanned with anti-virus scanning engines while in motion via FTP, SMTP, HTTPS or other protocols that commonly carry files,
- *inline intrusion detection* allowing packets in motion through the firewall to be scanned with intrusion detection engines and
- *inline intrusion prevention* allowing packets in motion through the firewall that match intrusion detection signatures to be dropped.

Device firewalls are designed to protect endpoints. They may be conventional firewalls with deep packet inspection capability or Layer 2 IP routers with deep packet inspection filters. The latter can be deployed without reconfiguring routes in existing endpoint devices.

Learning-type filters and configurable filters may be used for device firewall application-level filtering. Learning filters monitor traffic for a period of time, and automatically create filtering rules to identify all observed traffic as normal and permitted. Once the learning mode is complete, the firewalls can be configured to forward only traffic that agrees with the filters, and to drop all other traffic. Configurable filters can be set up to permit some application-level content, and to forbid other content. For example, one might be configured to permit writing to certain device registers and not others, or to permit reads and writes of any registers, but not downloads of firmware.

9.2.6 UNIDIRECTIONAL GATEWAYS

The term *unidirectional gateways* is used by <u>IEC</u> 62443-1 and <u>NIST</u> 800-82¹ standards to refer to devices that can replicate servers and emulate devices via communications hardware that physically permits information to flow in only one direction.

Currently, unidirectional gateways are deployed most commonly at the IT/OT network interface in large industrial facilities and at the LAN/WAN interface in smaller facilities, such as remote substations and pumping stations. When they are deployed as the sole online connections to a trusted network segment, no online attack from any external segment can affect the operation of the trusted network segment.

Unidirectional gateways using optical isolation have a fiber-optic laser as a transmitter, but no receiving hardware. A receiving module contains a fiber-optic photocell as a receiver, but no transmitter. A short fiber-optic cable connects the two modules. Other unidirectional gateways use electrical isolation.

Unidirectional server replication copies queries-servers on a source network, filters the information and transmits it unidirectionally to a destination network. In the destination network, the replication technology inserts data received from the unidirectional gateway into a replica server. Users and applications on the destination network query the replica for information. No query can be forwarded from the destination network to the source network.

¹ See [IEC-62443-11] and [NIST-800-82]

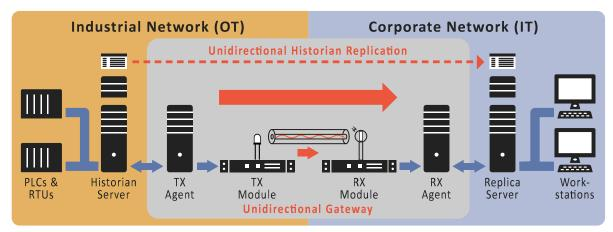


Figure 9-5: Unidirectional Plant Historian Replication

Figure 9-5 illustrates a typical unidirectional gateway deployed at an IT/OT interface replicating a plant historian server to a corporate database. The transmit (TX) agent queries the plant historian server for historical data points and pushes it to a corporate IT network across the unidirectional hardware. The receive (RX) agent uses the historical data to populate a replica historian server. External users and applications query the replica to access historical data. No attack from the corporate network or on the corporate historian server can affect the operation of a unidirectionally protected plant network.

When emulating devices, unidirectional replication software on the source network sends snapshots of source device states to the destination network. The replication software on the destination network emulates the source devices, responding to polls or other queries as those devices would have responded. For example, Open Platform Communications (OPC) servers can be replicated unidirectionally to supply data to enterprise historian servers reducing risk of an attack.

Unlike firewalls, a unidirectional gateway generally does not forward messages from source networks to destination networks, as the gateway software maintains independent communications connections on each. The gateways are physically connected to the hosts running the unidirectional replication software packages, and so forward only unidirectional application replication information flows.

A periodically reversible unidirectional gateway can be deployed when periodically scheduled updates are needed for unidirectionally protected networks. Figure 9-6 illustrates an optical unidirectional gateway with electromagnetic switches to control copper connectivity to the optical hardware. The switching permits a unidirectional connection into a protected industrial network, or out of that network, but never both at same time.

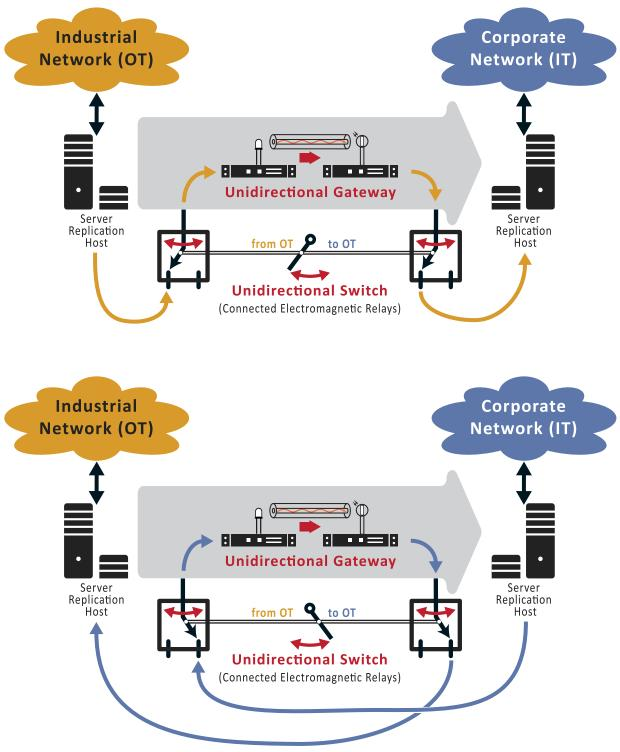


Figure 9-6: A Reversible Unidirectional Gateway

In this example, an air-gapped controller triggers periodic reversals of the gateway. In each orientation, the gateway replicates servers and emulates devices. The gateway may both replicate a historian database from a plant network to a corporate network and replicate the

security-update and anti-virus server databases from the corporate network back into the plant network.

When continuous inputs from an external source are required (for example, when a generating dispatch center must provide second-by-second control of an electric generator to balance generating capacity against power grid load conditions), unidirectional gateways may be positioned to permit data to flow continuously into more-trusted networks. In this case, the gateways replicate servers and emulate devices into more-trusted networks rather than out of such networks. When information, especially the control information, is permitted into more-trusted networks, it is essential to provide layers of defense-in-depth inspection and validation of inbound instruction streams to ensure the reliability of the physical process, as well as to protect both equipment and worker safety.

Unidirectional gateways may have information filters built into the replication software. As the server replication software extracts information from servers for replication, that information can be filtered according to sophisticated policies. In the generating dispatch center example above, the replicated server may be an *inter-control center communications protocol* (ICCP) server, and the filter may be configured to permit only select register numbers and values to enter the protected generating network.

9.2.7 Network Access Control

Network access control (NAC) grants or restricts logical access to the communication network, combining network control and network security control. An example is a user connecting an Ethernet cable to a switch or router. The cable establishes the physical connection, and the switch or router assesses whether the end device will be granted logical access to the communication protocols. If access is not granted, the physical link will remain "dead" for network communication and the connected end device will remain locked out of the network.

A well-known mechanism for granting access is <u>IEEE</u> 802.1X¹. Devices are either permitted or denied access to the network based on per-device credentials such as identity certificates as well as usernames and password. <u>IEEE</u> 802.1X lets network operators maintain strong control over the set of devices that can communicate in the network.

Network access control based on the <u>IEEE</u> 802.1X authentication method is available in many modern Ethernet switches and wireless <u>LAN</u> access points. In Ethernet switches, 802.1X is usually performed on a per-port basis. The <u>WLAN</u> access point replaces the physical network port as the point of authentication in wireless <u>LAN</u>.

A device requesting access to the network must implement a *supplicant*. A switch, router or wireless access point implements the authenticating counterpart, the *authenticator*. In some cases, network equipment may implement both the authenticator and the supplicant feature.

A supplicant requests access from an authenticator that forwards the access request to an authentication server for review. After authentication, the switch or the wireless access point

¹ See [IEEE-802]

enables the port or the wireless connection for traffic other than just the IEEE 802.1X authentication frames. The authentication server can be integrated into the device itself.

Authentication servers can also be made available as a centralized resource to the whole network, implemented through a *Remote authentication dial-in user service* (<u>RADIUS</u>) server. Access credentials such as usernames and passwords can then be administrated centrally and accessed by all network devices acting as authenticators. Also, user-specific configuration information can be rolled out via RADIUS and assigned via <u>IEEE</u> 802.1X, such as membership to specific <u>VLAN</u>.

9.2.8 Using Security Gateways To Protect Legacy Endpoints And Communication

'Industrial Internet Reference Architecture' suggests use of gateways to integrate multiple connectivity technologies, for example protecting legacy endpoints and communication links while enabling interoperability of brownfield and greenfield deployments in ItoT systems with a secured gateway acting as a mediator, as shown in Figure 9-7. A similar approach should be used to integrate legacy endpoints with limited support for security functions into modern ItoT systems.

An <u>IIoT</u> gateway enacts proxies to one or more legacy endpoints and transforms the legacy protocol expected by the legacy endpoint to the modern interoperability protocols used by new endpoints. It prevents exposure of legacy endpoint attack surfaces to networks. It can also mediate between IIoT systems with support for both per-user authentication and role-based authorizations, and legacy systems with no such support. In addition, the IIoT gateway can normalize the information into a few selected interoperability protocols so that applications can interoperate without having to support all of them. This can reduce the attack surface.

The link between the <u>IIoT</u> gateway and each of the legacy endpoints may also be protected using technologies transparent to the legacy protocols. For example, in <u>LAN</u>, <u>VLAN</u> technology may be used to separate devices on a legacy network segment, when those devices need to communicate to the IIoT gateway and have no need to communicate with each other. In <u>WAN</u>, vulnerable legacy communications protocols may be tunneled transparently through <u>VPN</u> that are implemented in firewalls deployed at IIoT/WAN network boundaries.

¹ See [IIC-IIRA2022]

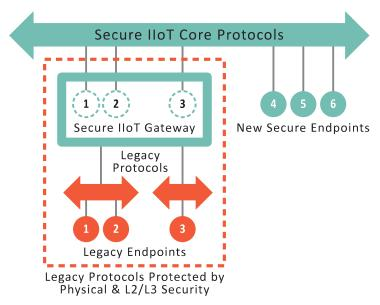


Figure 9-7: Protecting Legacy Endpoints and Communication Links Using Gateways

9.3 WIRELESS CONSIDERATIONS

Typical brownfield industrial deployments have historically relied on wired connectivity. With new use cases, such as smart manufacturing, remote control and automation, autonomous vehicles and augmented reality (AR), wireless is a commonly implemented technology. Wireless networks enable greater agility than wired networks while also increasing risks. For example, physical security controls do not protect against wireless attacks.

While cutting the cord does significantly improve the mobility of the industrial devices, thereby enabling dynamic reconfiguration, it also requires security, latency and reliability. While data transmitted on a wire is directly visible only to the endpoints connected to the wire, the wireless signal is visible to any wireless device within range. This means that any wireless technology has to use strong mutual authentication and strong access-security to protect against local attackers. Naturally, the wireless communication infrastructure needs to be properly secured. Latency requirements can be extremely tight. For example, remote control and various robot control loops are strongly dependent on close-to-real-time responsiveness. Finally, reliability is key in most industrial systems, regardless of communications technology. In addition to all technical means for providing reliability to any system, for wireless systems the key differentiator is whether licensed or unlicensed spectrum is used. There is always the possibility that there will be other users using the same spectrum and thereby affecting the reliability of that wireless network.

Among the wireless solutions available 5G is probably the one that can address the most concerns related to going wireless. Cellular systems have always been developed with security being a prime topic and open networks have not been part of the agenda for wireless operators. One obvious reason being that the telecom operators only want paying subscribers to access their networks. This closed-network approach is also a natural choice for IIoT. As new generations of the cellular system have been developed and standardized, security has been tightened and

design flaws have been fixed. With 5G, security has been further enhanced with authentication and encryption controls that can be enabled by the telecom operator to improve subscriber privacy. 5G also brings new isolation mechanisms, such as network slicing and private networks, to cater for industrial scenarios. The massive Machine Type Communication (mMTC)¹ of the 5G standard is developed with (industry) IoT in mind to support the large number of devices in the network. To provide the needed low latency, 5G has introduced Ultra Reliable and Low Latency Communication (URLLC) and together with the use of licensed spectrum, reliability for use cases that require latency as low as 1ms, such as autonomous driving or remote surgery.

There have also been optimizations to cater for industrial deployments. In some use cases an enterprise might require that the user traffic (and even all control of the network), is local to the enterprise so as to keep sensitive data on premises. The non-public network (NPN) deployment models make it possible to have some or all parts of the 5G network under the control of the enterprise. The enterprise can get dedicated 5G spectrum for its local deployment, either by leasing it from a Public LAN Mobile Network (PLMN), or if local regulation caters for it, using spectrum allocated for private use². Depending on NPN deployment model it is possible to use existing authentication, authorization and accounting scheme and credentials for the NPN, which together with EAP Extensible Authentication Protocol (EAP) brings greater freedom in the authentication method.

A Subscriber Identity Module (SIM) in a wireless device is common practice for provisioning and handling the subscriber identity securely. 5G NPN can also offer SIM-less deployment scenarios. For devices deployed remotely, removable SIM's requiring manual interaction are not suitable. GSMA is developing eSIM solutions relying on either embedded Universal Integrated Circuit Card (eUICC) or integrated UICC (iUICC) to support remote management of SIM credentials. The former, which is already available in many 5G products, relies on similar HW as traditional SIM/UICC, while the latter implements the SIM/UICC functionality in a trusted environment within a system-on-chip. Both solutions support secure remote provisioning and management of SIM credentials. For the most extreme case, a fully local 5G NPN deployment can be used without a SIM card or equivalent; the NPN operator can define the credential type to be used relying on public key certificate-based solutions, and how to store and handle the credentials in the devices securely, e.g., using TPM or HSM HW-based solutions.

9.4 SECURITY MODEL AND POLICIES FOR PROTECTING COMMUNICATION

Various system components in <u>IIoT</u> systems may be owned and deployed by one entity, but managed, maintained, or used by other entities. For example, a maintenance company must have access to the control and instrumentation and monitoring channels of the jet engine to do predictive maintenance. In some situations, this access takes place when the equipment is in operation, and the operation must not be affected by such access. Once proper security policies are in place, protection of transactions across software and hardware boundaries can be enforced using technologies such as <u>SAML</u>, OAuth, OpenID.

² See [EU-5GOBS]

_

¹ See [MMTC2016]

Security policies are often captured formally or semi-formally using security models. A security model specifies allowed and prohibited relationships between subjects and objects and therefore can define security policies more concretely. For example, the security model for Linux file system specifies what subjects (i.e. processes) can perform what operations (e.g. read, write, execute) on what objects (e.g. files). Similar security models exist for ILOT communications and connectivity protocols such as DDS.

Communication & connectivity security policies must be derived from comprehensive risk analysis. These policies specify how to filter and route traffic, how to protect exchanged data and metadata and what access control rules should be used. Communication and connectivity policies can be defined with a policy definition language (i.e., XML or XACML) and enforced with a combination of communication middleware and network administration rules. These policies should be explicitly tested for consistency and evaluated for comprehensiveness. Security testing should be conducted using test cases derived from the defined policies.

Security policies should be specified and enforced with fine granularity. The right policy must be defined in a detailed, consistent and comprehensive manner, and the defined policy must be enforced with security tests to provide evidence for such enforcement.

10 SECURITY MONITORING AND ANALYSIS

Security monitoring comprises the collection of system data that can be analyzed and used to act, to predict and prevent attacks, respond to attacks in progress or to perform forensics on attacks that have already happened.

Security Monitoring & Analysis Monitor Act Analyze **Endpoints & Behavioral** Proactive/ Communication **Analysis** Predictive Reactive Detection Secure Remote Rule-Based & Recovery Logging Analysis Supply Root Cause/ Chain **Forensics Monitoring & Analysis Data Protection Security Model and Policies**

Figure 10-1: Functional Breakdown for Security Monitoring and Analysis

10.1 MONITOR

Security monitoring aggregates and stores a variety of types of data from running industry internet of things systems, enabling analysis into past compromises, current security events and the prediction of future risks. Security analytic tools provide useful feedback to the organization via parameters suitable for high-level dashboard display. Monitoring and analysis systems support three purposes:

Forensic monitoring and analysis systems gather and store security data and make it available to security investigators seeking to determine which equipment and data was affected by a compromise and the specific sequence of events leading up to it. Recorded network traffic can help to identify where an attack came from and to which machines it may have spread.

Real-time monitoring and analysis systems gather and analyze data to identify attacks and attacks in progress, security policy violations in progress and compromised devices. Failed authentication requests and tamper IoT sensor alerts can indicate an attack in progress.

Predictive monitoring and analysis systems gather and analyze data to identify trends suggesting that new attacks are about to occur, or that <u>IIoT</u> systems have changed in ways that might make them more susceptible to future attacks. Examples of data that may suggest new attacks are an increase in the frequency of audit function shutdowns, system configuration changes and

unexpected user account creation. These may suggest a system has become vulnerable to attacks and that proper policies and procedures are not being followed.

Monitoring is related to the model of attack incidents and security and privacy policies. An incident model consisting of three phases includes a potential attacker performing reconnaissance to understand the system, an attack in progress, and recovery from an attack. Data collection considerations related to performance, scale and privacy should be considered, as well as the types of analysis possible and the various actions possible to implement additional security controls.

Monitoring parameters are most valuable when they relate directly to an organization's security concerns and are prioritized by stakeholders. They should represent well-defined actionable conditions understood by those who must take action. As an example, a parameter could report the fraction of meters that responded successfully to their most recent firmware validation request, and another could indicate the fraction of end-user sites whose power flows have been disabled by remote control by the utility.

Security monitoring is effective when there is a model of expected state and interactions allowing deviations from that model to be detected. Examples are the expected protocol interactions on the network, including their network destinations. The monitored data should be consistent with expected network and endpoint behavior, including security policies.

Monitored data can be collected from endpoints as well as the network and should be stored securely. Data may also be collected from devices and their components at stages in the supply chain process as IloT components are manufactured to ensure that they themselves are secure as expected. Different types of analysis may be performed to provide indications of vulnerabilities and attacks. This analysis allows actions to proactively implement security controls to reduce the potential for attack, actions to react to attacks in progress, to enable forensic analysis of previous attacks and to learn and to predict vulnerabilities that might be exploited in the future.

Greenfield systems can be designed with monitoring in mind, but it may be more difficult with brownfield implementations where endpoints may not support monitoring functionality.

Monitoring and analysis also apply to the supply chain, a series of processes that may span organizations in producing a component of an <u>IloT</u> system. If an attack occurs in the supply chain it may have a major impact on an IloT system, making integrity validation important.

The monitoring and analytics system must also be secured. It must prevent leaks of confidential and private information as well as leaks of data about system security that could enable subsequent attacks. It must also prevent attackers from injecting false data to the security monitoring and analytics system that could result in a self-inflicted denial of service attack.

Data monitoring should be compliant with privacy and security policies.

10.1.1 CAPTURING AND MONITORING SECURITY DATA

Monitoring data can come from many sources, in particular endpoints and the network. This data should be communicated securely to monitoring and analytics systems.

Greenfield endpoints should be able to report a variety of parameters and should support configuration of which parameters are reported and at which frequency. This configuration and reporting should be done securely. Performance is also important, so the amount of data reported needs to be the minimum needed and may be increased during an incident. Some data may be stored on the endpoint or transmitted to a secure storage service.

Examples of endpoint data that may be monitored include:

- time and system information, including timestamps, <u>IP</u> addresses, port numbers, other network identifiers, system identifiers, process identifiers and filenames,
- user information describing the authenticated user responsible for causing the event, or which system user the event affects or is relevant to,
- physical process information describing aspects of the physical process the data relates to, such as physical equipment names, IoT sensor types, names of monitored values, or physically connected device register names or numbers and
- location information describing where the <u>IIoT</u> device was when the data was recorded.

Network monitoring can be achieved using network hardware that uses port mirroring to copy network packets from the network to a monitoring device. This enables network packet traffic to be analyzed for various aspects, such as the protocol types, sources and destinations, timing and other aspects. This can be used to detect attacks at various levels in the protocol stack.

Network and host information that may be monitored includes:

- full network traffic recordings that store every bit in every packet for a period of time,
- host execution activity and audit recordings that store every significant action taken by a
 <u>CPU</u>, process or software component, such as reading a value from a physical process,
 controlling some aspect of the process or accessing sensitive information such as
 personally identifiable information, or a private encryption key,
- network statistics, including connection setup and tear-down events, communications volume statistics for different kinds of data content and communications connections and
- data from security analysis systems that should also be treated as security data and made available to analysis engines for further correlation.

Only the minimum amount of data needed should be collected to avoid the costs and difficulties of storing, transmitting and analyzing large amounts of unnecessary data. Minimizing data collection also reduces the risk of exposure to it.

Owners/operators should not collect sensitive end-user data as part of monitoring. Where it cannot be avoided, their own procedures and service level agreements (<u>SLAs</u>) should follow privacy and security regulations, especially when access to data is indirect, such as when a

network packet trace includes user data as part of the payload. Secure logs, monitoring storage and audit mechanisms should be used, for example by storing logs remotely.

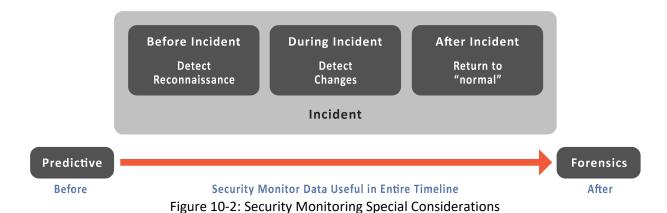
10.1.2 Brownfield Monitoring

Legacy industrial systems may have limited logging and reporting capabilities, and they cannot be upgraded to provide modern capabilities because of the cost of re-certification. There may be limits on the data that can be collected from legacy brownfield endpoints that do not support monitoring directly. This might be addressed using a front-end system when feasible.

Detailed logging at gateways to legacy systems and passive network monitoring systems for legacy communications can compensate. Passive network monitoring keeps track of normal network patterns and uses analytics to find signs of compromise to the network. A network intrusion detection system is an example of passive network monitoring device that can be deployed on a brownfield network to enhance monitoring without requiring changes to devices on the network.

Passive network monitoring systems create a forensic log of all communications on networks, may calculate communications connectivity and data volume summaries and may use analytics on security events. If a legacy device has no ability to record when they receive commands to modify sensitive control registers, a passive network monitor can log aspects of those messages on behalf of the legacy system.

Security monitoring and analytics of a new system may be more effective since it can be built into the system from the beginning. The techniques described here are limited to what can be observed "on the wire," for example, not having access to internal state.



10.1.3 SUPPLY CHAIN INTEGRITY MONITORING

A supply chain is a special case for monitoring, since it requires monitoring the stages in producing <u>HoT</u> components to ensure their integrity.

A supply chain is the sequence of processes involved in the production of components, software and parts that make up a system, spanning many organizations, including suppliers, vendors and multiple tiers of outsourcing. It is a complex, globally distributed system of interconnected

networks that is logically long, with geographically diverse routes. It includes organizations, people, processes, products, services and the infrastructure supporting the system development lifecycle, including research and development, design, manufacturing, acquisition, delivery, integration, operations and disposal of an organization's products and services. Trustworthiness should be assessed across all of these in an <u>IIoT</u> system, leveraging PKI for cryptographic operations, see section 6, page 42.

Devices and systems have various phases in their lifecycle. They are:

- device (e.g., meter) module manufacturing/production (hardware/software),
- device module system integration,
- device initialization/configuration setting by owner (provisioning),
- deployment of devices by entity/third-party in field (activation),
- periodic field updates of price and service info,
- firmware upgrade and maintenance,
- remote deactivation/reactivation (temporary) and
- termination (end of life).

To detect and prevent unauthorized changes to endpoints being produced in the supply chain, the software and hardware sub-components must be identified and monitored to ensure their integrity, based on their hardware and software bill of materials (<u>SBOM</u>). Unexpected changes should not occur as different actors contribute to the product.

Integrity verification may rely on roots of trust, embedded identifiers and digital signatures with monitoring and verification throughout the build process. Authentic parts, complete with integrity verification capabilities, ensure there can be trust in the integrity of the chain-of-custody. Incorporating these requirements enhances the integrity of an organization's supply chain process and mitigates supply chain risks.

During the integration phase, when new modules are added, integrity metrics should be updated in a cryptographically secure way. All the configuration settings, initialization parameters and other user settings should also be updated. The configuration settings information should be encrypted with the unique key of the device in protected storage of the secure hardware that has countermeasures in place to prevent attacks and tampering.

Without appropriate controls, monitoring and attestation capabilities, endpoint integrity cannot be assured, and the endpoint should not be trusted. Creating attestation mechanisms that assess the integrity of a device as it moves through the chain of custody enables trustworthiness measurements that would otherwise be absent.

Device manufacturers must ensure and measure integrity throughout the supply chain and device security lifecycle. Service providers must ensure that overall systems can be attested to all the way down to the manufacturers' integrity measurements. Operational users of equipment should measure all the endpoints and services in their environment to attest to their integrity throughout their lifecycle. Only then can a system be trustworthy (section 6, page 42).

10.1.4 SECURE REMOTE LOGGING

10.1.4.1 LOGGING AND EVENT MONITORING

All security monitoring designs must consider the risk that a successful intruder can erase all evidence of their activities. Transmitting the most important security monitoring data to external monitoring systems in a secure and timely manner mitigates this risk. Endpoints must log data based on both local endpoint events and communications events. Logging to a network log system can also mitigate attempts of intruders to interfere with the integrity of log data.

Security monitoring gathers security-related event data, then aggregates, correlates and analyzes it. It should be able to monitor and control the various endpoints and communications in a generic and consistent way. Common <u>APIs</u> help.

There is a distinction between operational monitoring and security monitoring. Operational monitoring concerns itself with such events as ensuring that the cooling tank water level remains at a certain height, the temperature of a IoT sensor doesn't exceed a certain threshold and the velocity on a conveyer belt remains constant. Security monitoring concerns itself with such events as detecting a successful login from an unexpected endpoint, followed by a blocked connection attempt or an application allowlisting violation, that together indicate a potential attack in progress.

10.1.4.2 PROTECTING SENSITIVE DATA

There are security policy and regulatory challenges for gathering, communicating and storing sensitive data used for monitoring and analysis. These include:

- regulations that prohibit certain kinds of monitoring of employees and other authorized users, or require notifying users or acquiring their permission before monitoring them,
- regulations that prohibit the transmission of personally identifiable data across geographic boundaries, or the storage or analysis of such data in some regions,
- sensitive data may need to be protected at rest or
- sensitive data may need to be protected from modification, such as by writing it to a write-only, write-once medium and by providing a mechanism to compare on-device log data with centrally reported data.

10.2 ANALYZE

Security analytics are traditionally either behavioral or rules based. These are also known as anomaly-based or signature-based systems, respectively.

Behavioral/anomaly-based systems first learn the characteristics of "normal" operation. Once complete, the system generates alerts when tracked characteristics deviate significantly from that learned normal operation. Anomaly-based network intrusion detection systems and file system monitoring systems are examples of behavioral analytics. Safety-critical and reliability-critical systems are good candidates for behavioral analysis because they change slowly.

Rule/signature-based analytics rely on a library of rules or signatures to identify suspicious behavior. When a set of security values is received that matches a rule, an alert is raised.

Both kinds of analytics may result in false negatives (when the analytic engine fails to recognize an attack), or false positives (when the engine incorrectly diagnoses legitimate activity as an attack). There is a trade-off between false-negative and false-positive errors, the lower the threshold for suspicious behavior, the smaller the risk of false negative missed alarms, but the greater the number of false positive alarms.

Analysis should use both behavioral and rule-based indicators. Behavioral indicators detect those events that are difficult to define with rules alone. Rule-based indicators detect those events that were never intended to occur and are difficult for the analytics to learn from training.

The rules and signatures must be kept up to date, a possible challenge. Behavioral systems may also require management to correct or modify the training if bad behavior is perceived as good.

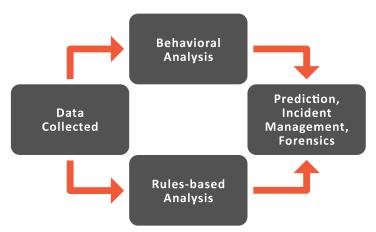


Figure 10-3: Security Monitoring Data Analysis Variants

10.3 Act

Security analytics are most valuable when they produce actionable conclusions that can be incorporated into automated incident response plans. An incident response is an action taken to protect and restore the normal operational conditions of information systems and the information stored in it when an attack or intrusion occurs¹.

Automatic responses should usually be limited in their effect. For example, if monitoring tools indicate that an intruder is on the network, only that segment of the network should be isolated and shut down, so the intrusion can be investigated before the entire network is shutdown causing a denial of service to all.

10.3.1 Prediction and pro-active management

Before an attack, there may be indications that it is likely to occur. An attacker may leave tracks as they perform reconnaissance to map and understand a system and its vulnerabilities. If these

¹ See [IIC-IIV2022]

tracks are detected this can aid taking actions to understand and mitigate the attack. <u>HoT</u> systems should relay potential indicators of security incidents promptly to analysis systems. Artificial intelligence and machine learning are increasingly used to improve predictive security analytics¹.

An *incident response plan* with roles and responsibilities must be in place prior to an incident and tested and updated on specified periods or as needed. During an attack, the following actions may be taken based on monitoring and analysis information and the incident response plan:

- Security incident events can be detected on the network and used to raise alerts after analysis suggests the likelihood of an attack.
- Security policies may be updated on systems reachable from suspect endpoints to enhance their defenses before the attack propagates.
- Appropriate personnel are notified, and dashboards, monitors and reports are updated.

10.3.2 REACTIVE DETECTION AND RECOVERY

During an incident, accurate data on what changes are occurring in the system is needed:

- Security policies on systems reachable from or affected by potentially compromised devices may be updated to provide elevated levels of defense during a security incident.
- This reactive security response may include modifying security control configurations, blocking services, turning off services and reverting changes.
- Prompt and enhanced forensic recording and secure logging can speed incident investigations and root cause analysis and support future updates of analytics and operational processes.
- Appropriate personnel are notified, and dashboards, monitors and reports are updated.
- Policies and procedures defined in the incident response plan need to be followed.

10.3.3 FORENSICS AND ROOT CAUSE ANALYSIS

After an incident, normal operation of the system should be restored as soon as is safe and practical. A decay algorithm can slowly reduce the risk rating to bring the system back to a normal, steady state, resetting policy along the way.

A lessons-learned exercise after an incident can enable the update of the incident response plan so it can be more robust and effective for future incidents. In addition, the reporting dashboard for alerts should be reviewed to ensure future events are detected.

¹ See [IIC-IIAIF2022]

11 SECURITY CONFIGURATION AND MANAGEMENT

Security configuration and management is intimately tied to security monitoring. Security monitoring provides insight into what is happening within the environment, while security configuration and management enables the security to be maintained at the appropriate level.

Changes to the environment and the discovery of new vulnerabilities and threats require updates to policy, firmware and software. The security features of an industry internet of things (IIoT) system must be configurable and manageable rather than statically defined. In addition, the deployed versions of policy, firmware and software must be carefully controlled, configured and managed to comply with operational and governance requirements. Security updates and management can be difficult to implement in an industrial environment due to the requirements for nearly continuous uptime, with limited opportunities for non-critical system maintenance.

The security objectives of the system to be managed should guide the choice of security measures and compensating controls to assure the business process continues to function as expected. A compensating control, or alternative control, is a mechanism put in place to satisfy a requirement for a security measure that is impractical to implement. Compensating controls can be used to ensure the accuracy and reliability of information, the integrity of the endpoint and the confidentiality of communications to meet a security objective when the primary control is not possible to implement. For example, if the software of a device cannot be patched to address a known vulnerability on a timely basis, an IT administrator could implement a "virtual patch", or a filter at the firewall, as a compensating control to prevent the vulnerability from being exploited. The system must maintain end-to-end security by applying security management techniques that leverage available security mechanisms and compensating controls over time.

Periodic security compliance reports are advisable and often mandated. Network and endpoint configurations should be analyzed periodically to identify deviations from relevant policies, procedures, best practices and compliance requirements. Ideally, automated collection of information feeds into the compliance reports. For example, a compliance report might include an asset inventory, how the assets are configured, how they are related to one another and how the configurations and relationships have changed.

This chapter addresses the topics relevant to security configuration and management (see Figure 11-1). By comparing and contrasting security management with the secure practices of operational management, we discuss how monitoring ties into the management paradigms. IT and OT management processes are compared and contrasted to illustrate how IT security management differs from operational security management. Policy management considerations for addressing IT and OT security management are also explored.

After addressing the policy concerns for IIoT, we discuss the configuration of endpoints and communications to ensure that sufficient security controls are maintained over time. Endpoints require software (or firmware) updates that must be delivered, including the ability to rollback failed updates. Similarly, communications policies must be managed to ensure continued protection from constantly evolving threats. Security management enables the configuration of the security for endpoint and communication over time.

Much security, such as Identity Management and Access Management, is based on digital keys, machine identities and digital certificates. Proper implementation of security management depends on formally defining the key management requirements to maintain a consistent level of trust in systems and users over time. We discuss architectural considerations on how to protect key material and credentials and enabling operational procedures such as key generation, storage and rotation.

Common security challenges in the IIoT Identity Management Lifecycle process are explored, including the topic of the security model and policy to define expected system security behavior, and protection of the configuration and management data itself.

Secure Operational Management Communications Configuration & Management Communications Configuration & Management Security Model Change Control Configuration & Management Data Protection Security Model and Policies

Figure 11-1: Functional Breakdown for Security Configuration and Management

11.1 SECURITY MANAGEMENT CONSIDERATIONS IN IT AND OT

<u>IIoT</u> system management considerations relate to two technology management processes, namely operational technology (OT) management and information technology (IT) management. Both technology processes have different priorities, especially with respect to security.

OT systems may be connected to the IT infrastructure to exchange operational data with enterprise business systems. These OT systems may be considered as "enterprise systems" subject to higher corporate IT standards and procedures. Risks to these OT systems may also be risks to enterprise business systems that are connected to these OT systems. The reverse is also true: risks to enterprise business systems may also be risks to OT systems. The security management strategy for OT systems must address this added layer of risk and complexity.

In some cases, OT deployments may lack sufficient security controls, requiring IT to provide compensating controls. For example, the OT deployment may include an aging legacy system running unsupported operating systems or with no more than a rudimentary password-based

login. IT would need to provide either network-based controls or more frequent key- and certificate-management rotation to compensate for the gap in security.

Security management has different priorities for IT and OT:

- IT security management addresses the policies and procedures for protecting assets by limiting the exposure of the IIoT system to the internet and internal enterprise-focused systems to lower the potential threats and vulnerabilities. In addition to security, IT security management addresses privacy, reliability and resilience of the whole enterprise.
- OT security management primarily addresses the safety, reliability and resilience of the system. It also ensures that security implementations do not affect the real-time behavior of the operations negatively. OT security is frequently focused on protecting legacy devices that are decades old and lack fully patched software updates.

In the OT environment, there may be strict compliance or operational requirements that limit the ability to make timely changes. IT can enable security changes that overlay the OT deployments without otherwise changing it. For example, there may be sensors or controllers that have newly discovered vulnerabilities, but cannot be updated without re-certification, so applying network-based IT countermeasures may limit the exposure of the new vulnerabilities to mitigate the risk. Decisions regarding the implementation of security controls should be made collaboratively with IT and OT to mitigate the safety, reliability and other concerns that may arise.

OT security management should be closely coordinated with IT-security management due to the increasingly integrated systems across IT and OT to support digital transformation. IT security controls processes should be able to be updated without affecting the operational processes. In many practices, the operational team is separate from the security-operations team, and the loose coupling between them ensures that the security capabilities continue to evolve without requiring changes to the operational process. Organizations implementing large-scale digital-transformation projects should consider integrating IT and OT security teams.

While IT and OT security management can be shared to a degree, the teams should align their security policies closely with the company's compliance, governance and business goals and ensure that the integrated team has common goals evaluated, approved and tracked by management up to the highest levels (e.g. CIO, CISO, CSO).

OT security management involves protecting operational management, the management of OT devices, systems and processes and their supporting functions. Security controls are implemented within the operational processes to ensure the integrity and confidentiality of changes made to operational elements of the system, assuring security and privacy. This includes changes made to endpoints, communications and the monitoring and managing of the systems as illustrated in Figure 11-2.

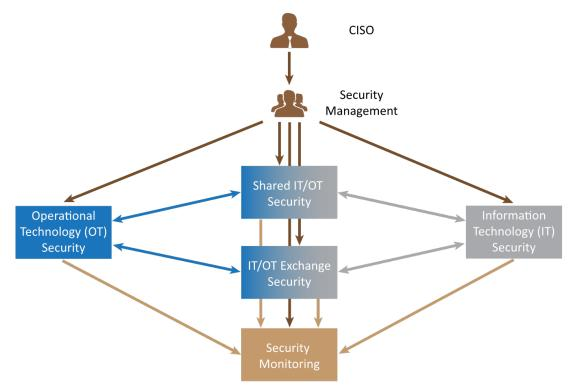


Figure 11-2: Security Management for OT and IT

Operational events and security events are logically separate. Operational management generally coordinates with operational monitoring. Operational events track the business processes and alarm when threats to the business process arise, for example, device failure, resource exhaustion or connectivity issues. Security events from the endpoints and communications are monitored to evaluate security posture of the system and identify vulnerabilities that must be remediated or incidents that require a response.

The operational management and monitoring controls are specific to the operational process, whereas the security management can be generalized as an overlay across many operational processes. For example, the setting of credentials, the definition of network data channel rules and the identification of the destinations for security event data are all required across various operational processes, though the actual settings may vary from system to system.

11.2 OT SECURITY MANAGEMENT

Operational management configures and controls the OT control systems, <u>IIoT</u> system and its components to implement the organization's business and operational processes. Trustworthiness of the system depends on trust in all the system elements and the assurance that all of the system elements are working together as designed. Security must be managed across the entire system and must not disrupt the operational processes or diminish the safety or reliability of the system.

There may be safety implications that traverse operational management systems. In addition, there may be multiple operational management systems assigned to a set of devices at a specific

safety level. As a result, a security risk that results from devices that do not meet or exceed the minimum-security requirements¹ must be addressed. Compensating controls such as network isolation, unidirectional gateways and firewalls could be used to mitigate the risk.

Each endpoint and communication channel must be assessed and tracked. The security management system must have equal or higher criticality than any of the endpoints or communication channels that it manages. In addition, the OT security management demands compliance with all safety policies required by that level of criticality. Different standards define different mechanisms for determining the criticality of systems.²

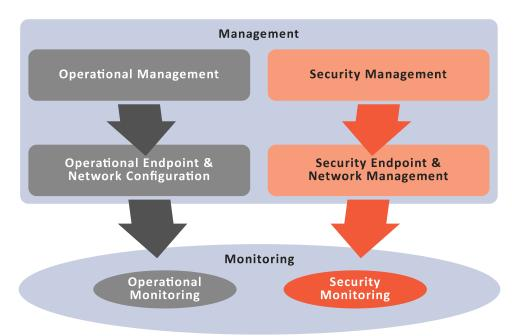


Figure 11-3: Operational and Security Management in OT

11.3 IT SECURITY MANAGEMENT

The security model for a system is based on a number of sources ranging from regulatory policy to industry standards, organizational directives and personal experience. The security policy must be applied to a security model that can be implemented within the organization and must be reviewed and updated periodically.

There is often tension between OT security management and IT security management. For example, IT security may have privacy concerns that cannot be properly addressed due to OT safety and reliability requirements. IT security management may have to work with other parties to balance privacy considerations with OT requirements around safety monitoring.

It is technically possible to have a common set of controls for IT and OT security management. However, this situation should be carefully evaluated to determine whether it is desirable, or even permitted, since there are potentially conflicting objectives.

¹ See page 25 of [IIC-DPBP2019]

² See [NERC-CIP-002]

11.4 SECURITY POLICY MANAGEMENT

There are three types of policies: regulatory, organizational and machine. *Regulatory policy* defines jurisdiction-specific expectations based on third-party compliance standards. This policy must clearly distinguish between mandatory, recommended, acceptable and unacceptable behavior and processes. *Organizational policy* sets forth the expected behaviors, both technical and non-technical for an environment (for example, firewalls do not allow communications of certain incoming events, or every room must have a fire extinguisher). *Machine policy* comprises a digital document that contains the settings for the technical security controls on an endpoint.¹

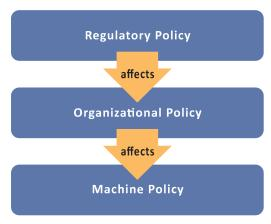


Figure 11-4: Policy Relationship

Security policy describes the expected behavior of the security elements of a system, while security monitoring describes what is actually happening in the environment. Security management is the iterative process that configures and updates the system to maintain the same level of security.

A security management platform provides the ability to define policies for each of the endpoints' security controls, communications streams and software and firmware updates. The platform provides an infrastructure for event monitoring and raising alarms at appropriate times. Analytics provides situational and contextual awareness along with the results update machine policy settings.

Security management enables the implementation of security capabilities to address enhancements in the system's resilience or a change in the threat landscape. The user interface and workflow should be simple enough for a security administrator to define, update and monitor security status accordingly. If security management is difficult to use, this administrator will have difficulty applying security effectively and security incidents will be more likely.

To limit the risks of cross-contamination between operational and security concerns, different teams, with different roles and responsibilities, should each have the minimum level of access possible for any particular operation.

¹ For example, see [NERC-CIP] and [EU-2016/679]

The security management platform should balance security and the other key system characteristics, while complying with the updated list of minimum mandated requirements.

11.4.1 Policy Authoring and Definition

The security policy and its enforcement must meet or exceed the requirements of the applicable regulatory bodies, business standards and legal authorities. Security policy should be developed in coordination with experts in security, compliance and governance. It must be translated by security experts into requirements in each functional area of security, and implemented down to endpoints, systems and subsystems in the form of *baseline policies*. Baseline policies simplify the process of applying rules to many endpoints in complex <u>IIoT</u> systems. A baseline policy eliminates the need to build a new policy each time an endpoint is added to the system. These policies also provide a consistent policy format, which enables the endpoints to interpret the policy and identify security gaps based on not meeting the policy. Security policies may need to be audited periodically by the appropriate regulatory, safety, information and industry-specific security standards bodies.

Security policies must be translated into requirements and then into machine policy settings. There are at least two places where security must be operationalized: policy definition and event analysis.

Policy definition begins with a party defining the proper actions in the <u>IIoT</u> environment. These are then translated into security settings that are stored in the machine policy and sent to the endpoint.

Event analysis begins with security events being sent from the endpoint to an adequately secure location for analysis. According to the result of the analysis, the actions can trigger alarms and generation notifications in the form of dashboards, <u>UI</u> alerts, email notifications and reports.

A subject-matter expert must be able to define the organizational security policy initially in terms of machine policies. Applying appropriate updates to the security policy based on security event analysis creates a feedback loop by which the security can be maintained (or increased) over time. It may be possible to automate this feedback loop.

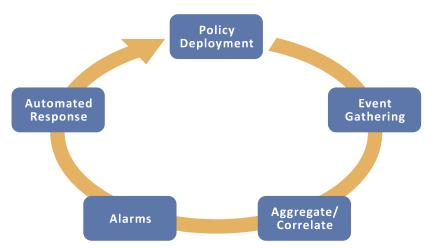


Figure 11-5: IIoT Management and Monitoring Feedback Loop

The feedback loop in Figure 11-5 begins with pushing machine policy to the endpoints through physical, OTA or automated means (see chapter 11.5.2, page 126). The endpoints gather events based on the machine policy settings, especially those violations to the security policy, and report the events to the management for security analysis. The security event data are correlated, and alarms are triggered when security thresholds are exceeded. Afterward, automated responses are executed to mitigate the security violation events.

The automated responses may be a simple dashboard or email alert. Alternatively, the response can be complex, such as sending out new machine policy, isolating the device or taking other corrective actions. The feedback loop is analogous to the Monitor (Event Gathering), Analyze (Aggregate/Correlate and Alarms) and Act (Automated Responses and Policy Deployment) as described in chapter 10.

11.4.2 POLICY ASSIGNMENT AND DELIVERY

Within the management process, the security policy must be defined for each endpoint. It is desirable to have methods to translate broad security requirements into specific policies across a number of endpoints efficiently. The management process must be scalable and allow for both manual and automated processes. For example, a security administrator may be responsible for responding to non-critical security events that do not compromise safety manually, while a safety-instrumented system could automate the safe shutdown of a process.

In large systems, the mechanism to deliver the machine policy to the endpoints should be automated when it can be done securely with minimal risk of breach. Tracking the policy and subelements on each endpoint allows for more oversight of the policy management process.

A structured policy with policy sub-elements enables the reuse of the elements across a number of different policies. A policy library can be built that combines the various policy sub-elements in different combinations without redefining policy for a minor change. Default policy sub-elements ease defining policy by managing divergence from the default to avoid redefining the entire policy.

It should be possible to assign endpoint security policy to an endpoint. If endpoints share common functionality, then a common policy can be assigned to a group of endpoints for simplicity and to improve scalability and manageability.

11.5 ENDPOINT SECURITY CONFIGURATION AND MANAGEMENT

The endpoint security policy settings delivered to the endpoint must be configured, activated and enforced. This includes parsing the policy and providing each affected security control with the appropriate policy sub-element. The endpoint must be able to understand the configuration and act upon it.

To implement new security controls, two components need to be built: the configured policy element and the security-control parser residing on the endpoint that translates the machine policy sub-elements into the appropriate settings. A security control parser may comprise a cryptographic engine, security software and configurable control parameters.

Once the policy has been applied to the endpoint, any events that result from policy violations so configured on the device should be communicated by the endpoint to a management system, such as a security information and event management (SIEM) system or controller. Events should be analyzed to determine an appropriate response. Though this could be automated, remediation is often handled manually so that safety and reliability are considered.

Security policies should cover the protection of security metadata against integrity and confidentiality violations. Access controls, authentication and encryption can be used to ensure its integrity and privacy.

11.5.1 OPERATIONAL RESPONSIBILITY FOR SOFTWARE UPDATES

Operators of machines and infrastructure usually have well-established processes to address upgrades. These processes are developed based on well-established operational technology demands: regulations, industry best practices and operational requirements.

With the introduction of IoT technology and digital transformation trends—involving analytics, computerized control systems, system optimization capabilities, human interfaces, design and implementation of components, networking and connectivity—software is now an essential component of these systems, and the basis of much more business functionality and flexibility.¹

Standard IT security practices developed for business systems cannot be applied "as is" to the software update processes for IoT-enabled systems because they do not consider the requirements for safety, reliability and resiliency of physical machines, and in some cases may conflict with them. Security administrators may not be allowed to apply critical software updates instantly because of the interdependence of systems within operational environments that should not be interrupted. The connection of the IIoT system with the physical world may introduce additional safety and environmental risks if the software update is not coordinated across the rest of the operational system.

¹ See [IIC-STBP2020]

The IIC 'Industrial IoT Trustworthiness Framework Foundations' whitepaper¹ highlights the need to consider trustworthiness throughout the system lifecycle and raises awareness of technologies, processes and practices. At the heart of trustworthiness is the convergence of IT and OT, with technological, operational, procedural and organizational issues.

Therefore, the descriptions and recommendations provided in this IISF document must be balanced and aligned with the specific considerations of IoT trustworthiness (section 3.7, page 22) and IT/OT convergence (section 4.1, page 24). Achieving this balance and alignment must be done in consideration of the unique characteristics of the IoT system in question, its environment, system risks, supply chain vulnerabilities and the relevant vertical industry.

11.5.2 SECURE SOFTWARE UPDATES

Patching software on an IoT device, control system device or server is vulnerable to different types of attacks. Theft of credentials, introducing malware during the software -development process, uploading compromised software to an update server and implementing a man-in-the-middle (MITM) attack during an over-the-air (OTA) update² can all result in unintended software being on a device. Because of the collaborative nature of software development, protecting the software supply chain is difficult.

To protect the software-patching and firmware-update lifecycle, manufacturers and operators should consider implementing the following:

- using hardware-based security such as a secure element, TPM, or hardware secure module (HSM) to generate and store machine identities,
- registering devices and updating the keys and certificates used by the device for authentication and encryption,
- signing contributed code and software throughout the software development process,
- analyzing the software for malware and known vulnerabilities,
- protecting the credentials and access to the software update process and servers with strong access controls and authentication,
- using software integrity checks, signed software and OTA encryption to ensure only intended software is installed on devices and
- enabling a rollback to a prior authorized version of software.

Compensating controls, unidirectional gateways (see 9.2.6, page 101), network segmentation, gateways, virtual patching techniques and rotation of keys and certificates can be used to protect legacy brownfield devices that cannot be updated in a timely fashion. A device may be hard to update due to unsupported software, end-of-life operating systems, functional limitations or lack of suitable maintenance windows. Software patching may be delayed due to unacceptable risks to other systems.

¹ See [IIC-TWFF2021]

² See [IIC-TBOTA2021] and [IIC-JOIOTA2020]

<u>IEC</u> TR 62443-2-3:2015 'Patch Management in the <u>IACS</u> Environment' defines relevant terminology, lays out patching requirements for both asset owners and product suppliers, and defines a schema for patch information exchange. It also provides guidance for qualifying, verifying and deploying software patches in operational systems. Patching devices securely is important given the attacks on firmware repositories and update systems, such as the SolarWinds attack. The IIC 'Software Trustworthiness Best Practices Whitepaper' also provides information on patch management.

11.6 COMMUNICATIONS CONFIGURATION AND MANAGEMENT

Network communications infrastructure must be protected from attacks. Firewalls, unidirectional gateway (see 9.2.6, page 101), gateways, switches, routers, access points and cellular networks must have strong product-security features to manage policies, access controls, authentication and authorization.

Organizations should ensure that network infrastructure has strong network access controls that prevent unauthorized users from gaining access. A common scenario for man-in-the-middle (MITM) attacks is gaining access to a network device that provides visibility across network traffic that can be used to attack other devices on the network. Enforcing mutual authentication will ensure that a higher level of trust is established between users and machines.

Network access control (NAC) (see section 9.2.7, page 104) is a management control that prevents endpoints from getting onto the network. It relies on information from network security controls that monitor traffic. By integrating security management systems and security monitoring systems, NAC functionality enables detection of unauthorized endpoints on the <u>IIoT</u> network segments and forcibly disconnects them. Gateways, firewalls, routers and active network monitoring and control devices enable forcible disconnection of unauthorized endpoints. Security management maintains the consistency of security over time and must not interfere with operational processes.

Asset owners and operators must also contend with multiple network equipment vendors with different device management systems. Care should be taken to assess the risks of device management systems that lack the ability to configure security controls required by an organization's security policies and standards.

A common approach to protecting systems is network segmentation. Organizations should consider separating data into separate channels based on the type of data being transported, including security data.

Security data such as connection status, device and security characteristics, and the state of security controls on the device should be gathered and shared with operational management

² See [SolWin] and [CIS-SoWi]

_

¹ See [IEC-62443-23]

³ See [IIC-STBP2020]

⁴ See section 4.1 of [IIC-STBP2020]

systems so that it can be tracked. The security data should be sent on a separate communications channel from the operational application data.

As with endpoint security enforcement, there must be security management and control of the network communications. The policy may be applied at the communicating endpoints or at intermediary communications devices between them.

11.6.1 SECURITY COMMUNICATIONS CHANNELS

Operational communications can be separated into channels for data, control and management [Figure 11.5]. The data channel carries operational real-time data between sensors and controllers. For example, temperature and pressure data may be streamed in real-time from the sensor to the controller.

The control channel contains real-time commands sent from the controller to actuators, or to command sensors to return data. For example, the controller commanding a robotic arm to move in a specified way would be sent over a control channel.

The management channel is used to communicate non-real-time data such as configuration, status or reporting information. The management channel may also be used for updating the firmware or operational management data such as thresholds, machine instructions and ladder logic, the way in which PLCs are programmed.

The management channel must never interfere with the data and control channels that depend on real-time performance.

The management channel carries several types of messages requiring independent handling, including security messages. Security channels should be set up within the management channel to handle security messages (policy and security events) flowing to a central logging location. This allows for the enforcement of the separation of security management data and non-security management data.

The security channel may be divided into a security configuration channel and security monitoring channel. The security configuration channel contains the policy definition.

The channels are shown below in Figure 11-6.

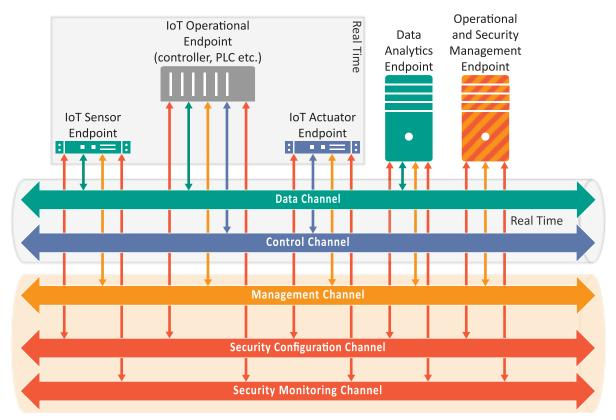


Figure 11-6: Hierarchical Communication Channels with Security

11.6.2 Key Management & Endpoint Identity Management

Key management refers to the management of cryptographic keys used in security operations such as authentication and encryption. Key management includes the generation, exchange, storage, use, destruction and replacement (rotation) of keys. Special attention should be paid to the cryptographic ciphers, protocol selection, key servers, and the processes and policies that define the key usage and parameters (e.g., rotation period). Key management is a prerequisite to identity management.

Identity management includes the processes and policies involved in managing the attributes of identity over its lifetime. An identity is often managed within a particular identity *domain*, which is the environment where the identity and related endpoint device can be used. Identity management is one of the primary functions in endpoint security (see section 8.5, page 76) and is fundamental to authentication, authorization and encryption (see section 8.6, page 77).

11.6.3 KEY MANAGEMENT

Keys are commonly used for identity, so they are central to the authentication process. Assuring the trustworthiness of the IIoT system depends on proper security and privacy implementation, and the security and privacy implementation depends on cryptography and keys.

Key management, although rooted in digital technologies, must also protect against the human aspects of security such as system policy, user training, social engineering, organizational and

departmental interactions and coordination between all of these elements, as opposed to the purely mathematical aspect. Proper key management addresses digital identity risk and prevents it from escalating to becoming business risk.

There are standards and recommendations in place today for key management. NIST 800-63 Digital Identity Guidelines¹ refers to the authentication process as well as identity proofing processes. It provides an identity model to address enrollment and issuance processes that enable strong digital authentication capabilities.

Common key usage applications are authentication, confidentiality and integrity. For authentication purposes, public key cryptography is often leveraged to validate identity. One critical aspect of public key cryptography authentication is the use of a digital Certificate Authority (CA). A CA is either a third-party service provider or an organization that hosts its own certificate management infrastructure to validate the identity of the end user or endpoint device. As a trusted third party, the CA provides the assurance that the CA certificate chain is properly signed (valid and chain of trust is intact), and that the key length is sufficient for the data being protected. To achieve the appropriate level of entropy, or randomness for key generation, a hardware-based Random Number Generator (RNG), hardware secure module (HSM), or hardware secure element such as a TPM should be used.

The cryptographic identities created should be applied to devices as and users that may interact with the IIoT System.

Public keys can be stored anywhere and used at will and distributed as desired since they are not secret. However, the private key should be isolated, and should only be accessed for encryption and signature verification. The private key should be generated, storedand used within the same hardware module. Ideally, it should never leave the module in which was created.

Keys should be backed up. You cannot access or decrypt the data without the private key. Even when used for identification purposes, loss of the private key may require considerable efforts to redistribute the new public keys.

To prevent the irretrievable loss of the private key, the key management system must provide secure back up for private key storage to allow only authorized access to the backups.

Proper private key encapsulation using PKCS-11² envelope encryption ensures that the encryption keys are wrapped in an encrypted module that is unlocked with a password. This enables proper backup procedures as well as key rotation practices.

Key management systems provide a consistent way of managing keys for any number of purposes. Providing a consistent mechanism to access encryption or signing keys for communications between endpoints, is not a trivial task. A compatible key management system for data centers and on-prem environments must be provided. Finally, for code signing, developers need to have access to tools that access the secrets vault used in the CI/CD process.

¹ See [NIST-800-63]

² See [PKCS-11]

The DevOps lifecycle and CI/CD toolchain depend on secrets held within vaults such as AWS, Azure and Hashicorp Vault. The keys held in a vault are used to sign code, establish the identity of modules and encrypt communications between modules. The integrity and trustworthiness of the vault is based on the level of security of the private keys generated. The keys used to protect the vault should use the same or higher level of security as the secrets protected within the vault.

Identity depends on authentication, which, often, depends on keys, so the management of the key material is a primary concern.

11.6.4 IDENTITY MANAGEMENT

There are standards and recommendations in place today for identity management. The 'Entity Authentication Assurance Framework' (EAAF) in ISO/IEC 29115¹ is an authentication standard describing the life cycle for credentials and authenticating entities. NIST 800-57, 'Recommendation for Key Management'² applies similar approaches to the management of credentials and identity material. Also, the 'Functional Model Representation of the Identity Ecosystem'³ is a model for identity solutions, including the various components and interactions.

If the credential management process is not correctly implemented and adhered to, then the results of the endpoint authentication may not produce the level of trust desired.

Applying an <u>IIoT</u> perspective to the existing identity management recommendations yields a variant of the lifecycle process. The treatment of identity for a human entity does not differ greatly from existing <u>IT</u> models, so non-person entities are the focus here. The <u>IIoT</u> management life cycle comprises three phases as shown below.

² See [NIST-800-57]

-

¹ See [ISO-29115]

³ See [IDESG-IDEF]

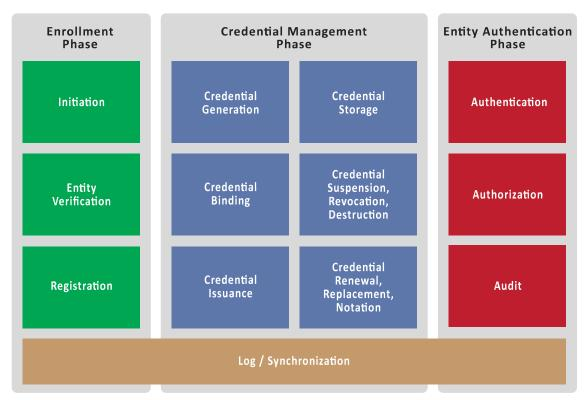


Figure 11-7: IIoT Identity Management Lifecycle

The *enrollment phase* ensures that the appropriate entity receives the appropriate identity material. This requires participation from the component builders to establish trust during manufacturing, procurement, delivery and commissioning. The entity may change ownership several times during these steps, so an audit trail tracking the chain of custody should be kept, and the identity and integrity of the component should be verified at the end of the enrollment phase prior to the credential management phase. It is difficult to attest to the trust of hardware components purely in software; hardware support is strongly recommended.

The *credential management phase* is where provisioning to the operational user organizational environment is implemented. This process includes generation of credentials, or enablement of credential generation capabilities on endpoints. An audit trail tracking the provisioning of the identity material into the entity and the manner of storage and other security implementation properties should be retained. The integrity of relevant entities such as devices and endpoints, and their data-in-motion, and data-at-rest, should be verified to ensure that the credential management phase is correct.

The *entity authentication phase* is where the actual authentication and authorization process occurs during the day-to-day operation of the device and endpoint entities. An audit trail tracking the authentication and authorization attempts and results is retained for an organization-defined period of time based on policy.

11.6.5 ENROLLMENT PHASE

The enrollment phase provides the basis for establishing trust in an entity. There must be a mechanism to ensure that it is the correct entity, either manually or automatically, prior to issuing credentials. To scale, an automated approach is recommended.

There are three steps to the enrollment phase: initiation, entity verification and registration. *Initiation* declares the desire to bring the entity under management and give it identity and credentials. *Verification* involves proving that the entity is the one for which the identity is to be created and issued. *Registration* (see Figure 11-7) means the entity is ready to have credentials created and delivered, or to have the entity generate the credentials itself. Always validate that the identity that was registered was the one bound to the credential that was generated for the entity.

The enrollment initiation step requires that there be some way to track the entity through the enrollment phase until operational user credentials are issued. The entity should have a manufacturer identifier, ideally an endorsement key and certificate, that is assigned and managed by the manufacturer and embedded during the manufacturing process. The manufacturer identifier allows the component builder to validate the entity and establish trust in its authenticity and integrity.

Entity verification extends the enrollment process to assert that the entity to receive the credential is eligible and has the manufacturer identifier for tracking through the enrollment phase. This approach encourages component builders and system builders to expose <u>API</u>s on the endpoint entity to access the various identifiers and the services to validate them.

During the registration step, the entity, now verified by the component builder or system builder, is present in the organization's asset tracking system and is available for provisioning. To enable the secure enrollment process, the manufacturer should expose a service to associate the device with the new owner, enable the entity to make contact and verify itself upon initial power-on, submit the manufacturer identifier, provide a cryptographic binding between manufacturer identifier and the credential. This process should be repeatable for future changes of ownership.

There may be multiple identifiers present on a single endpoint for several reasons. One reason is that the endpoint is managed by multiple entities, as would be the case for predictive maintenance scenarios. Each component builder embeds an identifier, but some endpoints may comprise multiple subcomponents, each with its own identifier, resulting in multiple identifiers associated to the endpoint entity before the operational user initiates the enrollment phase to issue his own identifier. The system builder may also add an identifier during system assembly. These identifiers all have a lifecycle independent of the operational user identifier.

Throughout the enrollment phase, an audit trail should be created to track the steps as they are executed. The audit data should be retained for a time defined by policy. The audit trail data integrity should be assured and attestable and treated as confidential.

11.6.6 CREDENTIAL MANAGEMENT PHASE

After the enrollment phase, the credential management phase comprises a number of steps broken down into two categories (see Figure 11-7). The first category comprises the steps required to generate credentials, bind them to an entity, and issue them to the entity to which the credential should be issued. The second category comprises the steps for storing credentials, and end-of-life as well as extending the useful life of the credential.

The first category of steps for credential management brings the entity into the state where the credentials are in place and ready to use. *Credential generation* includes any steps required to create the credential itself, or to enable or direct the entity to create the credential. Then, during *credential binding*, the credential, or the means to create it, is associated to the identity assigned to the entity. Finally, during *credential issuance*, the credential, or the means to create it, is delivered to the entity using a secured and auditable process. The specific process depends on the organizational policy for the environment.

For example, with a <u>HRoT</u> such as <u>TPM</u> in place, a key-pair credential should not be generated externally and delivered to the entity. Rather it should be created inside the HRoT and only the public key be reported externally for binding.

The second category of steps for credential management addresses the normal day-to-day usage of the credentials and the edge conditions within its lifecycle. *Credential storage* must be implemented to the level required by the organization policy based on the level of authorization for a particular endpoint. The higher the level of authorization required, the more stringent the credential storage requirements must be. The level of authorization should be enforced in the communications policy so that endpoints that do not have strong enough credential storage are not allowed to connect to the endpoint.

Entities should be categorized into categories of criticality. Each level of criticality should be associated with a level of authentication that defines the level of trust to place in a successful authentication. The level of authentication also defines what controls must be in place to minimize the risk of false attestation or impersonation. For example, in low criticality endpoints, it may be acceptable to authenticate with a plaintext credential using the IP address or MAC address as the identity. But for slightly more critical entities, multifactor authentication may be needed to protect against attacks on stored and transmitted credentials. In higher criticality entities, authentication should be cryptographically protected, and tamper-resistant hardware should be used to store all secrets and credentials at rest and in use.

Credential storage must meet strict criteria on certain endpoints that have a high level of criticality. There may be organizational policy requirements that highly critical entities with strong authentication and credential storage may not trust entities with insufficient authentication and credential protection in place.

At the end of the credential's lifecycle, the credential must be appropriately removed from service. When a credential is identified for suspension, it is temporarily blocked from being used for authentication. This applies to any credential, or generation process, that is suspected of

potential compromise in a system. If the compromise is likely for the credential or the generation process, then the credential must be revoked.

Other reasons to revoke a credential in <u>IIoT</u> systems are due to credential expiration or as part of the key rotation process. In either case, a newer credential has replaced the revoked one.

To limit the risk of credential compromise, credentials should be replaced at a specific frequency, as defined in the organization's credential rotation policy. In some cases, it is possible to renew credentials, rather than to replace them, to extend their useful lifespan, if this complies with the credential rotation policy.¹

All credential management operations must be tracked for audit purposes. The audit data should be retained for a time defined by organizational data retention policy. The audit trail data integrity should be assured and attestable and treated as confidential.

11.6.7 Entity Authentication Phase

Entity authentication establishes the level of trust in the identity of the remote endpoint. Successful authorization based on successful authentication results in the granting of privileges on resources. Proper authentication and authorization policies must be instituted to control access to resources based on the identity of the remote entity (see section 8.6, page 77).

All authentication and authorization operations must be tracked for audit purposes. The audit data should be retained for a time defined by organizational data retention policy. The audit trail data integrity should be assured and attestable and treated as confidential.

There must be accountability across the system by tracking employees and contractors of the <u>OT</u> process. Privacy concerns arise whenever personal information is tracked. An employee identifier may reduce these concerns, so accountability will trump privacy. However, when customer, partner and other data is tracked, <u>PII</u> and other personal sensitive data must be protected.

It is possible to have both strong authentication and strong privacy. For example, there exist authentication schemes that limit the disclosure of identity. They provide anonymous cryptographic identity attestation through anonymous credentials and group signatures.²

11.7 ENDPOINT SECURITY CONFIGURATION LIFECYCLE

A number of lifecycle transitions occur over the lifetime of an endpoint. For example, implementing the entity enrollment and credential management phases. Similarly, the security model must change for each endpoint depending on its lifecycle state.

Commissioning provides the endpoint with temporary identity and a policy that locks it down to communicate only with a provisioning server. Ideally, the component builder, the system builder or both should commission the endpoint.

¹ For example, major browsers (Safari, Chrome and Firefox) have stopped support for certificates with validity that extends beyond one year.

² See [ISO-20008] and [ISO-20009]

Provisioning replaces the identity in the trust root with the organization's identity, credentials are issued, and new policy is set to put the endpoint into normal use.

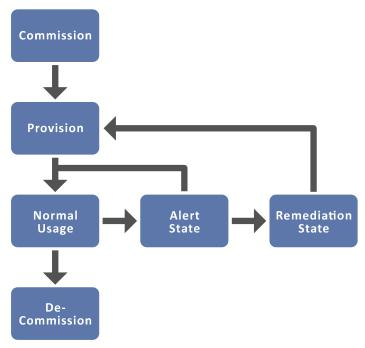


Figure 11-8: Endpoint Security Configuration Lifecycle

Endpoint provisioning configures the required security controls, including deploying the identity material into the roots of trust, setting initial policy settings and starting the business processes for which the endpoint is designed. In some cases, the endpoint may require the provisioning to occur on a designated network (physical or virtual) to ensure that the onboarding process is complete before communications with <u>OT</u> equipment can occur. The endpoint may be reprovisioned both on a schedule (perhaps for key rotation) or based on need.

During *normal usage* the endpoint applies the complete endpoint security policy. When a security incident occurs, the endpoint may transition to an *alert state* that tightens security controls down to the predefined reduced operational functionality, either automatically or manually. A later *remediation state* may return the endpoint to the baseline. This may require reprovisioning before normal usage resumes.

Endpoint decommissioning terminates the useful lifecycle of the endpoint and transitions it into an end-of-life state so it cannot be used. The decommission process must remove all data, identities, and all other security-related and privacy-related information. This assures that any reuse of the endpoint requires a completely new commissioning and provisioning process, especially in the case where transfer of ownership occurs. For example, in the mining vertical, large expensive equipment is resold on the open market after decommissioning.

11.8 Protection of Security Configuration and Management Data

Sensitive data is not just limited to security data, it includes both privacy (see section 3.6, page 21) and business-related data that should be treated as confidential. Security configuration and management data is considered sensitive data because it contains critical information that can be used to compromise the system—if the IIoT system has safety-related aspects then the safety of that system may be compromised well. Common designs to protect sensitive data include network isolation¹, access control², and encryption and tokenization for anonymization³ All the recommendations in section 8.2, page 70 can be applied to protect security configuration and management data.

Security data comprises several types including management data, monitoring data and analytics. Security management data can comprise security policy defined in a security controller and passed to endpoints that implement the controls defined in the policy (see chapter 8.11, page 85). Security monitoring data pulls security-related metadata from endpoints in the form of log files or events and stores them for analysis. Security analytics convert raw data into human-understandable dashboards to provide insight into what's happening in the environment.

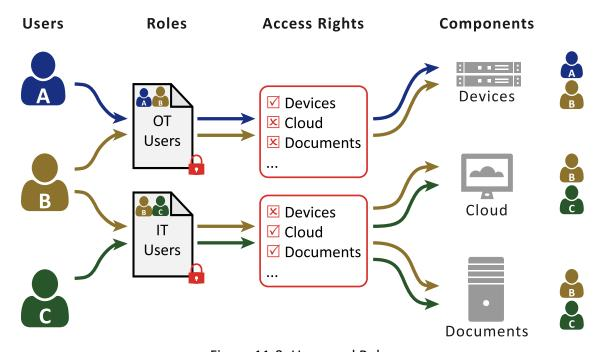


Figure 11-9: Users and Roles

Security data must be protected against unauthorized access like any other critical or sensitive data. Access controls tying a user, user group, or role to specific permissions on related security data resources, such as security logs, should be limited to security teams. For example (Figure 11-5), user access controls to security data should be limited to groups such as security

¹ See section 9.2.2, page 96

² See section 9.2.7, page 104

³ See section 8.8.1, page 82

operations (Sec Ops), IT, or security operations center (SOC) teams and the principle of least privilege and principle of separation of privilege (both section 7.9, page 64) should be applied.

The security controller is an endpoint dedicated exclusively for security management, see Figure 11-6. It enables a user to author security policy that is implemented on the endpoint and monitor the environment to track the efficacy of the security controls. The security controller must communicate over encrypted communications channels (section 9.2, page 96) separate from the OT data channel and control channel (different from structure in section 11.6.1, page 128).

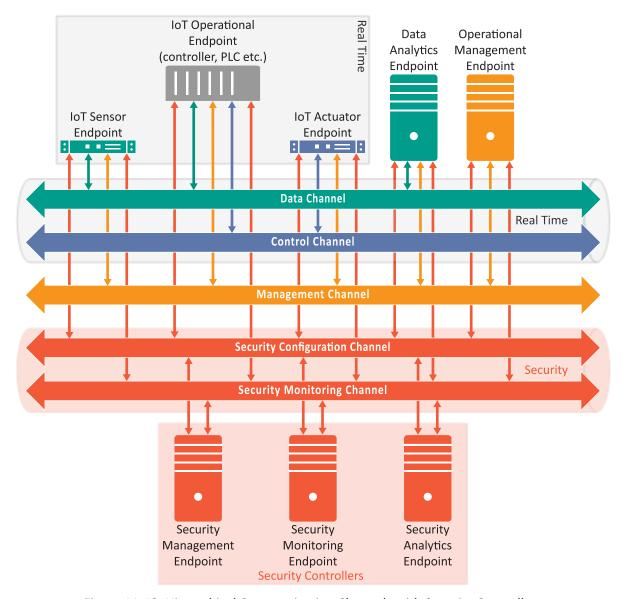


Figure 11-10: Hierarchical Communication Channels with Security Controllers

The security channel must be encrypted, the management channel should be encrypted (if it contains sensitive data or requires message integrity), the data and control channel should be encrypted if there is sensitive data present and if the performance profile allows it.

Sensitive data should be factored into the system design to isolate it, anonymize it, and control the data's retention period and storage location, ensuring that it is properly deleted when no longer needed.

Sensitive data types should be specified, and their usage scenarios documented to ensure that there is adequate awareness of them. The sensitive data types should be managed based on policies governing access rights and consent/revocation and sharing with third parties.

11.9 MODEL AND POLICY FOR SECURITY MANAGEMENT

Changes to regulatory policy, cybersecurity compliance requirements, and industry standards should trigger review of the security policy and configuration and management processes. Any update to such guidance may impact organizational and security policies. For example, when a change in regulatory policy requires stronger access controls, these changes must be reflected in the organizational policy by setting access rights to certain networks to match the directives from the regulatory policy. Changes in organizational policy may similarly require adjustment to security controls and configurations.

All policy updates must be carefully controlled and tracked with an audit trail.

12 THE FUTURE OF HOT SECURITY

This document outlined best practices and considerations needed to address security risks associated with the industry internet of things. An overview of the differences between !lloT systems and traditional information technology systems was presented, as was the importance of considering key system characteristics and their relationship to risks, security assessments and risk analysis. The Functional and Implementation Views described technologies and practices that affect the security, confidentiality and privacy concerns in !lloT systems. This chapter provides an overview of the security implications that new technologies and trends may have on the future of the IIoT.

The industry internet continues to increase the capabilities of the devices in a variety of applications, including factory automation, medical systems and a wide variety of other systems. By connecting devices to enable communication among each other and the cloud, it opens the possibilities of making the devices "intelligent", potentially delivering unprecedented capabilities.

Advances in technology will enable a new generation of devices that are more intelligent and have greater efficiency than their predecessors. This should lead to an inflection point where the promise of greater functionality, efficiency and intelligence will lead to more rapid updates of brownfield systems or perhaps even a wholesale set of greenfield upgrades. In <u>OT</u>, where system lifespans have historically been measured in decades, such inflection points are few and far between. As these high-value industrial systems are increasingly connected, it is even more critical that security and privacy risks be addressed.

Broad forces such as increasingly powerful microcontrollers, microelectromechanical system (MEMS) IoT sensors, battery-friendly wireless protocols, horizontally scalable computing infrastructures, high-assurance microkernels, additive manufacturing, desktop milling, venture funding and crowd funding will likely continue to disrupt industries in unpredictable ways. New wireless protocols stream richer sensor data and new microcontrollers may be energy friendly enough to work strictly via energy harvesting, opening untold possibilities for instrumenting discrete manufacturing, refineries and countless production and treatment plants.

These advances will lead to additional security concerns that must be addressed.

12.1 EDGE COMPUTING

Edge is the "boundary between the pertinent digital and physical entities, delineated by IoT devices" and edge computing as "distributed computing that is performed near the edge, where nearness is determined by the system requirements". 1

The edge revolution in the core of industrial systems is not happening in isolation. Similar advances in sensing, instrumentation and automation of building controls are driving growth of smart building and smart cities. At the same time, falling costs of bandwidth and embedded

¹ See [IIC-IIV2022]

processing are making it easier and easier to manage supply chains spanning tiers of suppliers scattered across multiple continents, including such exciting use cases as mass customization through just-in-time manufacturing of pipelined single-piece workflow. Traditional management models and operational architectures often don't scale for such uses.

Traditional operational architectures revolve around a centralized management and monitoring capability to ensure proper functionality. This is analogous to the human brain and the series of nerves that allow the brain to push commands to muscles (IoT actuators) and receive information (from IoT sensors). Increasingly, though, in industrial settings, we have the opportunity to leverage the tremendously distributed computing power for intelligence at the edge of the network.

With advancements in microprocessors and memory density, the trend is to shift many analytics or management work originally conducted remotely in the data center or other part of the network closer to the customer premises, i.e. to the edge. Similarly, management paradigms, especially for brownfield deployments will gain in capability with micro-services on the edge. A microservice is an element that results from the architectural decomposition of an application's components into loosely coupled patterns consisting of self-contained services that communicate with each other using a standard communications protocol and a set of well-defined APIs, independent of any vendor, product or technology.

Industrial micro-services are small autonomous software components that work to manage a particular aspect, such as data management and decision making of a physical asset. Although the physical assets remain the same for years, the micro-services used to manage them can be upgraded.

Enabling edge devices to make decisions autonomously can lead to more efficient processes that can react more quickly to events at the edge. This leads to a scalable solution. The raw data collected on-site does not need to travel to central management and can be acted upon effectively through the intelligence at the edge. This trend reduces the traffic on the network and provides a means to manage network delays and latencies for time-critical applications. Furthermore, with more computing power at the edge, security management can be enhanced with more thorough schemes such as imposing security control at the device on-boarding level.

12.2 DECENTRALIZED SECURITY MANAGEMENT

As the sheer volume of data required for managing devices increases, it becomes clear there is a point where centralized management ceases to be effective and efficient. Instead, embedding security into each piece of equipment individually, and empowering the equipment with the security context required to make safe decisions, has become a far more scalable approach.

Meanwhile, the security aspects of such an autonomous world, if not handled correctly, could be devastating. Adequate security must be able be implemented to maintain the integrity of the devices against attack, with a multitude of autonomous smart devices all making decisions on their own. Therefore, a malicious entity cannot compromise the devices and cause them to make the wrong decisions at critical times. The key elements in this security scenario are ensuring

integrity of the endpoints, enabling communications security, and providing the ability to update the endpoints more securely.

There are many related advances in technology that may enable improving the security of <u>IIoT</u> systems. Some of these technologies have been available for some time with varying degrees of deployment.

- A software-defined network (SDN) can separate networks and prevent packets from crossing between them, thus increasing security by isolating the applications. It also allows IP addresses to be dynamically changed, making it harder for attackers to learn about the network and benefit from previous explorations.
- Software-defined platforms and virtual machines allow separating computer systems and reducing the risks of an attack on a system affecting multiple functionalities on that system.
- Protecting the confidentiality of private keys in endpoint devices and simplifying the
 provisioning can improve IIoT. Technologies such as physical unclonable function (PUF)¹
 allow endpoint devices to behave as if they have private keys without storing a key,
 reducing the risk associated with attacks on hardware to retrieve a stored key. The
 adoption of this technology has been slow, possibly due to concerns with stability over
 time.
- Privacy could be enhanced while still allowing analytics through techniques that allow calculations to be performed on encrypted text, such as homomorphic encryption. This may impose constraints on the data design used in the system.
- Split key technology could be used to enable multi-party control (i.e., N of M) of IIoT system components such as IoT actuators.

12.3 INDUSTRIAL AI, MACHINE LEARNING AND ANALYTICS

Artificial intelligence, machine learning in particular, can be applied to industrial security². Al can analyze massive amounts of data rapidly and efficiently and detect security threats and malicious activities in real time. The next level is to predict threats and malicious activities and generate autonomous responses, also in real time.

At the same time, the rapid adoption and proliferation of AI in the industry internet, especially AI at the edge, can increase the organization's vulnerability to security threats. Risks increase as more operational data is stored and consumed by AI algorithms running on edge devices. If they are compromised or replaced with models that have loopholes, the systems that depend on AI capabilities can become significant security threat vectors.

Implementing a security strategy for IIoT systems is challenging because attack surfaces can span the IT/OT divide. A growing application usage of AI technology in IIoT is threat detection,

¹ See [MIT-PUF]

² See [IIC-IIAIF2022]

specifically to use AI to augment the security of IIoT systems, including systems that are not AI-enabled.

Al technology can be leveraged to augment the security defenses of IIoT systems:

- rapidly and efficiently analyzing billions of IoT sensor-generated data signals, structured and unstructured data that are stored across data lakes, enterprise systems and data warehouses,
- manage vulnerabilities more efficiently,
- detect security threats and malicious activities in real-time and predict them,
- reduce security-related human errors and
- generate autonomous responses.

12.4 QUANTUM COMPUTING

Not all technological advances will benefit the security of <u>IIoT</u> systems. Some, such as quantum computing, may reduce the viability of some cryptographic techniques while others may still be useable¹. Thus, algorithm agility is appropriate in <u>IIoT</u> systems, including the ability to update algorithms in hardware securely.

The World Economic Forum Centre for Cybersecurity's Future Series has acknowledged the fact that quantum computing has the potential to break the encryption on which most enterprises, digital infrastructures and economies rely.

The sheer calculating ability of quantum computers means that public key cryptography is "destined to fail". This would render organizations unable to ensure the confidentiality, integrity and availability of the transactions and data on which they rely. This is especially the case where sensitive data and increasingly hyper-connected systems being rolled out have long lifespans, such as in the healthcare sector, satellites, transportation vehicles and industrial control systems. Infrastructure including the security of the internet's architecture itself is underpinned by implementations of public-key cryptography (for example, SSL, <u>TLS</u> and <u>HTTPS</u>) that are distributed globally, and which could be at risk.²

Addressing these risks requires building "quantum literacy" across the enterprise ecosystem to cover what quantum technology can do and the nature of the associated security risks it poses. Organizations should also monitor the evolving industry discussions about quantum-resistant cryptography and position themselves and their systems to leverage these future cryptographic techniques as they become available.

12.5 DISTRIBUTED LEDGER

Some IIoT systems could benefit from a tamper-proof log of transactions, a log of interactions with IIoT components or a record of supply chain agreements among participants. Distributed

_

¹ See [UWAT-QC]

² See [WEC-CFS]

ledger technology is one means to achieve this, with transactions managed through consensus among a distributed set of peer systems. This enables the creation of a secured (tamper-resistant, indelible) shared ledger of activity (transactions). Through consensus, a peer group of systems collectively all perform the transactions and then agree on the next state of the ledger or log.

This form of processing ensures that no single entity is in control of the state of the ledger and multiple parties must all agree for the state of the ledger to change. By generalizing what can be stored in the ledger and providing a language for writing the transactions used to make changes to information in the ledger, a distributed ledger model can be applied to a wide range of use cases that require multiple parties to come to agreement where no single entity can be agreed upon or trusted as an overall arbiter.

Blockchain implementations using different ledger database technologies, different consensus algorithms and different contract languages for defining transactions are likely to emerge, allowing blockchain technology to be applied to many use cases involving multiple parties. Some of these use cases may be in the IIoT.

12.6 ZERO TRUST ARCHITECTURE

Zero trust (ZT) is a set of cybersecurity concepts, principles, and approaches that move defenses from network-centric, perimeter-based security to a model where the trust of users, assets, and resources is not implied. In traditional enterprise perimeter-based network security models, access to applications and data is controlled by managing a complex system of configurations and policies that include network subnetting, firewall access control lists (ACLs), authentication, virtual private networks (VPNs), digital certificates, identity management, and privileged access management (PAM). User permissions differ based on whether they are inside or outside the perimeter. In a zero trust model, the same security and authentication mechanisms are enforced regardless of whether the user or the asset is inside or outside of the perimeter.

In 2020, the United States National Institute of Standards and Technology (NIST) published SP 800-207: Zero Trust Architecture¹. ZT focuses on protecting all devices, applications, cloud resources, and end users.

Here is a definition of zero trust and zero trust architecture:

Zero trust (ZT) provides a collection of concepts and ideas designed to minimize uncertainty in enforcing accurate, least privilege per-request access decisions in information systems and services in the face of a network viewed as compromised. Zero trust architecture (ZTA) is an enterprise's cybersecurity plan that utilizes zero trust concepts and encompasses component relationships, workflow planning, and access policies. Therefore, a zero trust enterprise is the network infrastructure (physical and virtual) and operational policies that are in place for an enterprise as a product of a zero trust architecture plan.

There are seven principal tenets of zero trust architecture:

¹ See [NIST-800-207]

- 1. All data sources and computer services are considered resources.
- 2. All communication channels are secure regardless of network location.
- 3. Access to individual enterprise resources is granted on a per-session basis.
- 4. Access to resources is determined by dynamic policy including the observable state of client identity, application/service, and the requesting asset and may include other behavioral and environmental attributes.
- 5. The enterprise monitors and measures the integrity of security posture of all owned and associated assets.
- 6. All resource authentication and authorization are dynamic and strictly enforced before access is allowed.
- 7. The enterprise collects as much information as possible about the current state of assets, network infrastructure, and communications and uses it to improve its security posture.

Zero trust implementations should comply with these tenets.

When it comes to deploying zero trust network access strategies, there are three primary approaches to consider:

- Enhanced Identity Guidance: This model uses the identity of actors as the key component
 for policy creation. Access policies are based on identity and assigned attributes. EIG
 approaches are often implemented using an open network model whereby subjects are
 provided network access but access to resources is restructured based on identity, roles,
 and permissions.
- **Micro segmentation**: This model uses a familiar approach to using switches, firewalls, special purpose gateways, and host-based endpoint protection as policy enforcement points (PEPs) to protect resources or a small group of resources. A PEP could be a physical device or software-based agent that protects resources and users.
- Cloud-based portal or gateway: This model is similar to the ZTA using micro segmentation, except the PEP is moved into the cloud in the form of a gateway or portal to provide access to resources. A common deployment solution for this is a cloud-based secure access service edge (SASE) solution that includes ZTNA, secure web gateway, cloud access security brokerage, and DLP. While SASE is applicable to enterprise IT deployments, it is less common in IIoT deployments due to the performance and privacy risks associated with routing traffic through a third-party cloud.
- Software-defined Perimeter (SDP): This approach is often implemented as an overlay to an existing network and provides a level of protection that transcends network location or underlying configuration. This model protects every resource and subject by implementing an enforcement point (e.g. software agent) on each resource, gateway, and end user device. Gateways protect downstream assets that cannot host a PEP, such as a legacy OT system or IoT device. In the SDP deployment model, the perimeter is not defined by the location of the network it is defined by the presence of the PEP software on an asset or end user device.

12.7 SUMMARY

All of these emerging technologies should have an impact on the <u>IIoT</u>, as well as the broader trends like decentralization.

Though arguably not as transformational as the industrial revolution in the 1800's, the industry internet revolution will certainly bring about major improvements in the quality of our day-to-day lives. The world may see quicker adoption of <u>IIoT</u> in emerging countries thanks to more opportunity for new greenfield deployments. But we must take care and apply the appropriate level of forethought and wisdom to ensure that the technological advances do not cost us dearly in the end. There may be a finite period—a window of opportunity—where we can design a cohesive security vision that realizes endpoint-to-endpoint secure communication and enables security management and monitoring.

The material in this document should enable developers in a wide variety of verticals, including the energy, healthcare manufacturing, transportation and public sectors—as well as developers of <u>IIC</u> testbeds¹—to incorporate security and privacy into their work. This document is a living document that will be updated with experience from <u>IIC</u> testbed implementations, as well as changes in the risks and technologies in the surrounding environment.

¹ See https://www.iiconsortium.org/test-beds/

Annexes

Annex A Industrial Security Standards

Numerous guidelines, standards and regulations relate to the protection of Industry internet of things systems. We discuss here the role of standards and compliance and introduce those that relate most to <u>IIoT</u> systems.

These could stem from the need to control access to financial systems (for example, Sarbanes-Oxley legislation), protect credit card information (from the <u>PCI DSS</u> standard), to protect critical infrastructure (such as <u>NERC CIP</u>, the <u>ANSSI</u> critical infrastructure standards or <u>FDA</u> 510(k) premarket submissions).¹ Equally from the <u>OT</u> side, there are a number of <u>OT</u> regulations that could be applicable to <u>IIoT</u> systems such as: Cybersecurity with <u>ISA</u> 99/IEC 62443, <u>IEEE</u> PC37.240, Safety Integrity Level (SIL), Critical Infrastructure Protection (<u>CIP</u>), Critical Infrastructure Security (CIS), Cybersecurity Maturity Model Certification (CMMC), Current Good Manufacturing Practices (CGMP), Emissions control with Environment Protection Agency (EPA) and Marine Pollution (MARPOL), Facilities Standards with Energy Performance of Building Directive (EPBD) and Motor Efficiency with Minimum Energy Performance Standards (MEPS)².

A.1 ROLE OF STANDARDS AND COMPLIANCE IN SECURITY

Security standards guide and enforce a common level of security capability across an industry. Compliance with a standard requires taking steps to achieve the prescribed alignment, theoretically avoiding financial or other penalties for deviations from the standard's requirements. Standards rarely govern implementations, so a solution may be compliant with the standard, but the resulting security posture may not be optimal. Design tradeoffs may also be necessary between levels of compliance and cost, ease of operation and maintainability.

The objective of securing <u>IIoT</u> systems is to address their availability, integrity and confidentiality requirements. The realization of an adequately secure environment should be guided by a series of informed decisions intended to ensure that the identified threats, vulnerabilities and countermeasures are commensurate with an acceptable level of risk. Security standards compliance is intended to guide an organization in best security practices, but it does not imply that the organization's products will be free of vulnerabilities or impenetrable to exploit.

Ideally, security implementations should also be updated periodically to adapt to newfound threats, possibly triggering the need to reassess standards compliance. Unfortunately, making such security updates may be infeasible or too costly. The operational functions and safety functions have traditionally been tightly coupled in industrial systems. Therefore, updates,

¹ See [SarOxl], [PCI-DSS], [NERC-CIP], [ANSSI-CMKM] and [FDA-510K]

² See [ISA-99], [IEEE-C37-240], SIL at [IEC-61508], [NERC-CIP], [CISA-IS], [FDA-CGMP], [EPA-SRG], [IMO-MARPOL], [EU-CA-EPBD], and [IEA-MEPS]

upgrades or bug fixes could potentially require recertification according to the regulations (e.g., IEC 61508 or ISO 13849¹) with the inclusion of notified bodies.

An example is the challenge presented by security updates for devices that have to be compliant with European Machinery Directive 2006/42/EC². Since December 2009, this directive is binding in all member states of the European Union (<u>EU</u>). Only machines that comply with the directive may be sold within the <u>EU</u>. Original equipment manufacturers (<u>OEMs</u>) are responsible for this compliance. They must document the functional safety of every machine and must include the documentation in the delivery. The affixing of the CE marking on the machine symbolizes the self-declaration by the manufacturer that he is convinced that all the essential health and safety requirements of the relevant EC directives are met. ³ As a consequence of the machinery directive any update, upgrade or bug fix of the software or firmware that affects the safety aspects is only possible according to the steps following CE conformity, else the safety certification is voided.

The advent of the industry internet certainly adds to the challenges posed by the combination of safety, security and compliance requirements. Moving towards newer scalable regulatory paradigms⁴ in addition to using techniques for proper separation of safety, security and operational functions would pave the way for addressing those challenges.

A.2 COMMON STANDARDS AND REGULATION

The International Electrotechnical Commission (<u>IEC</u>) publishes the IEC 62443⁵ series of standards for industrial automation and control systems security. The series broadly encompasses the concepts of manufacturing and control systems electronic security, covering different types of systems, facilities, and plants in various industries.

Presently, the series of standards under <u>IEC</u> 62443 is comprised of four groups. Group 1, labeled 'General,' presents a standardized terminology and aims at providing consistent models, references and metrics referred to by other groups. Policies and procedures for the creation of effective Industrial automation and control systems (<u>IACS</u>) security programs are discussed in Group 2, labeled 'Policies & Procedures.' Group 3, labeled 'System' covers cybersecurity technologies, design methodologies, assessment approaches, security requirements and assurance levels. Requirements for secure development lifecycle for IACS and secure component development are discussed in Group 4, labeled "Component." As an example, <u>IEC</u> 62443-2-4 'Security Program Requirements for IACS Service Providers' standardizes security capabilities for integration and maintenance activities, allowing asset owners to select those most appropriate

⁴ A good example can be found in <u>FDA</u>'s draft guidance on post-market management of security in medical devices. The document develops the concept 'cybersecurity routine updates and patches', pointing out that they do not need to be reported under [FDA-CFR-21].

¹ See [IEC-61508] and [ISO-13849]

² See [EU-2006/42]

³ See [EU-CE]

⁵ See [IEC-62443-11]

⁶ See [IEC-62443-24]

for their sites. In addition, parts 62443-2-4, 62443-3-1 and 62443-3-3¹ define a distinction of security levels based on an attackers' strength, which is valuable for system design. This standard is in the process of accreditation under the <u>IEC</u> System of Conformity Assessment Schemes for Electro-technical Equipment and Components (IECEE).² In time, it may be adopted as a security certification for use in securing operators' supply chains.

The National Institute of Standards and Technology (<u>NIST</u>) has published <u>NIST</u> SP 800-82 'revision 2'.³ It provides guidance on improving security in industrial control systems (<u>ICS</u>), including supervisory control and data acquisition (SCADA) systems, Distributed Control Systems (DCS), and other control system configurations such as Programmable Logic Controllers (<u>PLC</u>). Performance, reliability and safety requirements are also considered. Comprehensive security controls, presented in this document, map to additional <u>NIST</u> recommendations such as those listed in SP 800-53, 'Recommended Security Controls for Federal Information Systems and Organizations.' A framework for considering networks of things is described in <u>NIST</u> SP 800-183⁵.

NISTIR 7628, 'Guidelines for Smart Grid Cyber Security, Volume 1'⁶, is a recommendation for addressing security concerns across the electric smart grid. <u>NIST</u> created this document with Smart Grid Interoperability Panel Cyber Security Committee. It is a three-volume compendium that contains sections that describe risk assessment and vulnerability analysis and analyzes secure information exchange for electric grid systems.

<u>NERC CIP</u> Standards⁷, published by the North American Electric Reliability Corporation (NERC), aim at improving the security and reliability of the electric industry by defining auditable requirements for critical infrastructure protection (CIP). Security guidance provided by NERC CIP primarily targets the automation systems used in generation and transmission facilities. NERC CIP is applicable to utilities in <u>US</u>, Canada and parts of Mexico.

The <u>IEEE</u> 1686 'Standard for Intelligent Electronic Devices Cyber Security Capabilities' defines functions and features to be provided in Intelligent Electronic Devices (IEDs). The document addresses access, operation, configuration, firmware revision and data retrieval of an IED.

A.3 Methodologies to Assess Security Programs

Several methodologies exist to assess security programs, the security posture of organizations and their process for secure development and maintenance of their products. They include the Cyber-Security Capability Maturity Model (C2M2)⁹ and its vertical-specific variants (ES-C2M2 and ONG-C2M2 for energy and oil and gas subsectors, respectively), the tiers of the NIST framework

³ See [NIST-800-82]

¹ See [IEC-62443-24], [IEC-62443-31] and [IEC-62443-33]

² See [IECEE]

⁴ See [NIST-800-53]

⁵ See [NIST-800-183]

⁶ See [NISTIR-7628]

⁷ See [NERC-CIP]

⁸ See [IEEE-1686]

⁹ See [ENER-C2M2]

focused on critical infrastructures, the <u>CERT</u> Resilience Management Model (CERT-<u>RMM</u>) focused on operational resilience management and the Building Security In Maturity Model (<u>BSIMM</u>) focused on secure software development. They work best when tailored for the organization.¹

Since publication of the initial IISF document, the IIC has developed the IIC Security Maturity Model. ^{2,3} It is the first model of its kind to assess the maturity of organizations in relation to the organization's IoT systems and including governance, technologies and operations. Other existing models may address part of what is addressed by the model, such as within a particular vertical industry, or addressing IoT but not security, or security, but not IoT. The IoT Security Maturity Model covers all the related aspects. The IoT Security Maturity Model provides for different levels of comprehensiveness in domains and practices and considers the scope of industries and systems in addition to general guidance. It may be extended as needed through the use of profiles or even the definition of additional domains, sub-domains or practices. The SMM can be extended with mapping documents to refer to guidance in existing frameworks and avoid duplication. To learn more about the IoT Security Maturity Model please refer to the SMM Description¹ and the SMM Practitioner's Guide¹ documents.

A.4 STANDARDS FOR EVALUATING SECURITY PRODUCTS

Common criteria and Federal Information Processing Standard (<u>FIPS</u>) standards, briefly discussed below, focus on certification of security products rather than evaluating security processes or policies. Within this context, these standards allow technical evaluations by third parties such as trusted labs.

Use of such evaluation approaches requires extra care, especially in terms of how they adapt to change and respond to the progress in attack technologies. There are many products with practically meaningless evaluations because they've been evaluated in very restricted configurations, or because only some of their basic features have been evaluated.

A.4.1 COMMON CRITERIA

Common Criteria for Information Technology Security Evaluation, a.k.a. Common Criteria (CC), is an international standard (ISO/IEC 15408⁴) used to evaluate security capabilities of IT products, including secure integrated circuits, operating systems and application software. CC is used to assess a product's ability to meet security requirements utilizing two key notions: evaluation assurance levels and protection profiles.

The rigor with which an assessment is carried out is referred to as the Evaluation Assurance Level (EAL), which ranges from EAL1 up to EAL7. As an example, functional testing is sufficient to meet EAL1 requirements but to achieve EAL7 thorough testing as well as formally verified designs are required.

¹ See [CERT-RMM] and [BSIMM]

² See [IIC-SMMD2020]

³ See [IIC-SMMP2020]

⁴ See [ISO-15408]

A protection profile consists of security requirements and their rationale as well as an EAL. A protection profile should describe objectives, assumptions and both functional and assurance requirements. When customers (i.e., owners or operators) plan to buy a product that has Common Criteria Evaluation, they should ensure that they understand and agree with the protection profile against which the product has been evaluated.

A.4.2 FEDERAL INFORMATION PROCESSING STANDARD (FIPS)

The <u>FIPS</u> publication 140 Publication Series establishes requirements for cryptographic modules that include both hardware and software components. Topics covered by FIPS 140-2¹ include implementation and use of asymmetric and symmetric keys, message authentication, secure hashing, and random number generation. FIPS 140-2 specifies four qualitative security assurance levels, with each level representing increasingly more stringent controls to prevent physical access to information stored or managed by the modules.

A.5 SAFETY STANDARDS AND THEIR RELATIONSHIP WITH SECURITY

Most commonly accepted safety standards and guidance documents build on, adapt or derive from 'IEC 61508 Functional Safety of Electrical/Electronic/Programmable Electronic Safety-related Systems.' Examples include ISO 26262 (automotive), IEC 62279 (rail), IEC 61511 (industrial process control), and IEC 61513 (nuclear reactor instrumentation and control). The IEC 61508 family of standards generally requires safety to be handled as a first-class system property throughout the complete lifecycle of the system from requirements elicitation through end-of-life. These standards require that all hazards must be identified, and the risks associated with those hazards must be reduced to As-Low-As-Reasonably-Possible (ALARP). Since security vulnerabilities enable adversaries to precipitate hazards, existing safety standards can be viewed as directly implying that system security too must be seriously considered at each stage of the system lifecycle (i.e., security must be built-in from the beginning and not added post hoc).

In addition to the <u>IEC</u> 61508 family of derived standards, there are a number of other guidance standards focused mainly on the development of software for safety critical systems. Examples include MISRA C (guidance on use of the C programming language in critical systems), DO-178B/C (software in aviation systems), and ARINC 653 (a standard separation kernel interface for avionics software systems). Generally, these standards require a rigorous and well-documented development process for safety critical software. Often, extensive unit testing with high coverage or even formal methods must be used for verification. While these standards have been developed with safety in mind, the prescribed development processes can help reduce the introduction of exploitable defects.

² See [IEC-61508]

-

¹ See [FIPS-140-2]

³ See [ISO-26262-1], [IEC-62279], [IEC-61511] and [IEC-61513]

See [MISRA-C], [RTCA-DO-178B], [RTCA-DO-178C] and [ARINC-653]

A.6 PRIVACY STANDARDS, FRAMEWORKS AND REGULATION

A.6.1 ISO/IEC AND NIST PRIVACY STANDARDS

The International Organization for Standardization (ISO) has been working on a set of standards relating to privacy and protection of personally identifiable information (PII).

<u>ISO/IEC</u> 29100, 'Privacy framework' provides a guideline that specifies a common privacy terminology, defines actors and roles in processing <u>PII</u>, describes privacy safeguarding considerations, and includes references to known privacy principles for Information technology.

<u>ISO/IEC</u> 29101, 'Privacy architecture framework'² specifies concerns for information and communication systems processing <u>PII</u>, lists components for implementation of such systems and provides architectural views that contextualize these components.

ISO/IEC 29190, 'Privacy capability assessment model'³ provides high-level guidance to organizations about assessing their capability to manage privacy-related processes.

<u>ISO/IEC</u> 27018, 'Code of practice for protection of personally identifiable information (<u>PII</u>) in public clouds acting as PII processors'⁴ establishes commonly accepted control objectives, controls and guidelines for implementing measures to protect PII in accordance with principles described in ISO/IEC 29100.

ISO/IEC 29134, 'Privacy impact assessment–Guidelines' proposes a methodology to conduct assessments on the impact of privacy.

NISTIR 8062, 'Privacy Risk Management for Federal Information Systems' 6 describes a privacy risk management framework focused on privacy engineering objectives and a privacy risk model.

A.6.2 PRIVACY FRAMEWORKS

A framework is a conceptual structure for organizing activities in pursuit of a specific goal, e.g., transatlantic data flow. The European Union and the United States have agreed on a new framework for transatlantic data flows called the 'EU-US Privacy Shield'⁷, because the European Court of Justice declared the earlier Safe-Harbor framework invalid in October 2015. Privacy Shield strengthens cooperation between the <u>US</u> Federal Trade Commission and <u>EU</u> Data Protection Authorities, providing independent, vigorous enforcement of the data protection requirements set forth in the Privacy Shield. At the time of writing this document, <u>EU-US</u> Privacy Shield is still a work in progress.

² See [ISO-29101]

¹ See [ISO-29100]

³ See [ISO-29190]

⁴ See [ISO-27018]

⁵ See [ISO-29134]

⁶ See [NISTIR-8062]

⁷ See [US-EU-Prv-Sh]

A.6.3 Privacy Regulations

Many countries have published guidelines, standards or regulations to protect the Personally Identifiable Information (PII) and Protected Health Information (PHI) of their citizens. Notable examples are those of European Union (GDPR) and North America (HIPAA and PIPEDA). Since regulations are mandatory, non-adherence could mean fines and even jail time. Best practice is to have privacy by design, default and deployment approach. Some of the privacy requirements might overlap with security requirements and should be considered concurrently.

More information on data privacy standards and regulations can be found at Baker & McKenzie's 'Global Privacy Matrix' and Electronic Frontier Foundation (<u>EFF</u>)'s 'International Privacy Standards'.²

A.7 PROTOCOL RESOURCES

Detailed evaluation of the security properties, weaknesses and strengths of industrial network protocols is not within the scope of the current draft of this document. However, pointing to corresponding resources, including associated security considerations is likely of interest to security engineers and architects:

Object Management Group manages the open specifications of the Data Distribution Service (<u>DDS</u>), including 'DDS Security Specification'. More information about the specification, its users and comparison with other technologies can be found at the <u>OMG</u> website.³

OPC Foundation maintains the open specifications of the <u>OPC</u> protocol. Information on OPC Classic, OPC UA, and OPC .NET (formerly OPC Xi) can be found at the OPC website.⁴

DNP User Group maintains the Distributed Network Protocol (DNP3), including the updated DNP3 Security Authentication (SA) protocol. Technical information, conformance testing, and listing of conformant products can be found at the DNP website.⁵

Modbus Organization manages the development and use of Modbus protocols. Information about the Modbus protocols, as well as technical resources for development and testing of Modbus-based industrial systems can be found at the Modbus website.⁶

PROFIBUS and *PROFINET International* manages the PROFIBUS and PROFINET industrial protocols. Protocol specifications, technical documents and software tools can be found at the PROFIBUS website.⁷

¹ See [EU-GDPR], [HHS-HIPAA] and [CA-PIPEDA]

² See [BaMcK-GPH] and [EFF-IPS]

³ See [OMG-DDS]

⁴ See [OPC-classic], [OPC-NET] and [OPC-UA]

⁵ See [DNP]

⁶ See [Modbus]

⁷ See [PI-pbus] and [PI-pnet]

Other standards and protocols that might be of interest to <u>IIoT</u> architects are <u>mMTC</u>, <u>MQTT</u> and <u>AMQP</u>, both <u>OASIS</u> standards, and XMPP.¹ Common protocol definitions and standards, such as <u>HTTPS</u>² are maintained by <u>IETF</u>. The more secure version, HTTPS/TLS,³ is recommended whenever possible over HTTP.

A.8 CLOUD SECURITY STANDARDS

There are a great number of guidelines and standards pertaining to cloud security devised and used in various countries. We briefly describe a few notable ones below.

The <u>ISO/IEC</u> 27017⁴ standard provides guidance on the information security elements of cloud computing. It assists with the implementation of cloud-specific information security controls, supplementing the guidance in <u>ISO</u> 27000 series standards, including <u>ISO/IEC</u> 27018 on the privacy aspects of cloud computing, <u>ISO/IEC</u> 27031 on business continuity, and <u>ISO/IEC</u> 27036-4 on relationship management, as well as all the other <u>ISO</u> 27nnn standards.⁵

NIST has also published the following standards on cloud computing: NIST SP 800-146, 'Cloud Computing Synopsis and Recommendations', NIST SP 500-291, 'Cloud Computing Standards Roadmap', NIST SP 800-144, 'Guidelines on Security & Privacy in Public Cloud Computing', NIST SP 500-292, 'Cloud Computing Reference Architecture' and NIST SP 500-293, 'US Cloud Computing Technology Roadmap'. 6

The European Union Agency for Network and Information Security (ENISA) has published an auditable standard titled 'Cloud Computing: Benefits, risks and recommendations for information security' to which many cloud providers are certified.

'Cloud Computing Security Considerations' by the Australian Signals Directorate provides analysis and measurement of risk that will be considered by cloud <u>SaaS</u> customers when evaluating the cloud as a potential solution.

The Cloud Security Alliance has published many guidelines, including:

'Security Guidance for Critical Areas of Focus in Cloud Computing Version 3.0,'9 that contains practical, current guidance and advice for both cloud computing customers and providers.

³ See [IETF-RFC2818], commonly known as HTTPS

⁵ See [ISO-27000], [ISO-27018], [ISO-27031] and [ISO-27036-4]

⁹ See [CSA-SGCA]

¹ See [MMTC2016], [MQTT], [AMQP], [OASIS] and [XMPP]

² See [IETF-RFC7230]

⁴ See [ISO-27017]

⁶ See [NIST-800-146], [NIST-500-291], [NIST-800-144], [NIST-500-292] and [NIST-500-293]

⁷ See [ENISA-CCRA]

⁸ See [AU-CCSC]

'Practices for Secure Development of Cloud Applications' provides practical guidance relevant to cloud <u>SaaS</u> such as secure design recommendations for multi-tenancy and data encryption, and secure implementation recommendations for securing APIs.

The 'Cloud Controls Matrix Version 3.0'² is an auditable standard that is mapped to a large set of other standards including COBIT, <u>ISO/IEC</u> 27001:2005, <u>NIST</u> SP 800-53, FedRAMP, <u>PCI</u> <u>DSS</u>, <u>HIPAA/HITECH</u>, <u>NERC CIP</u>³. The Cloud Controls Matrix provides fundamental security principles to guide cloud vendors and to assist prospective customers in assessing the overall security risk of a cloud provider. A cloud provider offers transparency into how its security controls are designed and managed by completing an assessment against the Cloud Controls Matrix.

A.9 STANDARD REPOSITORIES

The Smart Grid Interoperability Panel (SGIP) has created a compendium of standards and practices pertaining to the development and deployment of the Smart Grid. A table of the documents contained in the SGIP Catalog of Standards is on the SGIP website.⁴

Specific guidance for securing industrial control systems using the <u>TCG</u> standards is included in these documents: 'TCG Architect's Guide for <u>ICS</u> Security', 'TCG Architect's Guide for <u>IoT</u> Security,' and 'TCG Guidance for Securing IoT.'⁵ These documents present approaches to industrial control systems security, addressing communications security, system integrity, firmware updates and detection and recovery from sophisticated attacks.

SAE standards target safety, quality and effectiveness of products and services across the mobility engineering industry. The more than 10,000 standards in the SAE database now include historical standards and can be accessed at the SAE website.⁶

A.10 Supply Chain Integrity Resources

Manufacturers should apply best practices of supply chain risk assessment and risk management. The <u>NIST</u> 'Supply Chain Risk Management: Practices for Federal Information Systems and Organizations' provides guidance to <u>US</u> federal agencies on identifying, assessing and mitigating supply chain risks at all levels of their organizations. It also integrates ICT supply chain risk management (SCRM) into federal agency risk management activities by applying a multi-tiered, SCRM-specific approach, including guidance on assessing supply chain risk and applying mitigation activities.

¹ See [CSA-SCCSA]

² See [CSA-CCM]

³ See [ISACA-COBIT], [ISO-27001], [NIST-800-53], [FedRAMP], [PCI-DSS], [HHS-HIPAA], [HHS-HITECH] and [NERC-CIP]

⁴ See [SGIP-CoS]

⁵ See [TCG-AG-ICS], [TCG-AG-IoT] and [TCG-GS-IoT]

⁶ See [SAE]

⁷ See [NIST-800-161]

Manufacturers should also follow best practices for supply chain security. One example is <u>ISO</u> 'Information Security for Supplier Relationships'¹. Another is the NEMA 'Supply Chain Best Practices'². This document identifies a recommended set of supply chain best practices and guidelines that electrical equipment and medical imaging manufacturers can implement during product development to minimize the possibility that bugs, malware, viruses or other exploits can be used to negatively impact product operation.

Industrial operators should follow apply the relevant best practices of the Mitre ATT&CK Supply Chain Attack Framework.³

¹ See [ISO-27036-1]

² See [NEMA-CPSP]

³ See [ATT-CK]

Annex B Security Capabilities and Techniques Tables

This annex lists some security techniques and processes, their mapping to important security objectives, and their high-level requirements. With the ever-changing attack landscape, new techniques and processes are devised every day. This list cannot be comprehensive.

Cryptograph	ic Technique	Example Objective	Examp	ole Requirements
Symmetric key cryptography	MACs	Message authentication; Message integrity	Securely generated, distributed and maintained, shared secret key	Secure standardized and up-to-date MAC algorithm
	Symmetric encryption	Confidentiality		Secure standardized and up-to-date encryption algorithm
Asymmetric key cryptography	Digital signatures	Authorship; Integrity; Non-repudiation	Public-key infrastructure	Standard-based securely generated, distributed and maintained, public and private keys; Standardized and up-to-date signature schemes
	Asymmetric encryption	Confidentiality		Standardized and up-to-date asymmetric encryption algorithm
	Shared secret establishment	Forward secrecy		Standardized and up-to-date shared secret establishment algorithm
Hash function		Message/data integrity		Standardized and up-to-date hashing algorithm
Random number generator		Random key and other data	Proper random seed	Standardized and up-to-date random generator

Table B-1: Cryptographic Techniques, their Objectives and Requirements

Table B-1 identifies fundamental cryptographic building blocks in wide use in <u>IT</u> systems. For example, digital signatures are a type of asymmetric key cryptography designed to ensure authorship, integrity, and non-repudiation of data. Correct implementation of digital signatures, however, depends on existence of a public-key infrastructure (PKI), standard-based securely generated, distributed, and maintained key pairs, and standardized and up-to-date signature schemes.

Objec	tive: Integrity	Example Technique/Process	Example Requirements
	Integrity for roots of trust	Protected key store	Integrity of protected storage for key management
	Integrity of endpoint identity	Identity certificate signed by trusted certificate authority Identity stored and handled in secure environment, e.g. TPM, UICC	Trusted public-key infrastructure Secure identity provisioning and management
	Hardware integrity	Side channel measurements; silicon scanning	Open, standards-based specification
		Code signing	Trusted public-key infrastructure
Endpoint integrity		Secure software development; Risk-based security testing; Static analysis	Secure software development methodology
	Software integrity	Boot process integrity	Trusted hardware manufacturer; Hardware security module or proprietary implementation of hardware backed cryptographic boot protection; Standardized OS firmware interface (e.g. UEFI)
		Secure patch management	Patch management plan
	Runtime integrity	Runtime verification	Code execution modeling, instrumentation and monitoring
	Integrity of data-at-rest	MACs, hashes/digests; Digital Signatures	Securely generated, distributed and maintained keys; Standardized and up-to-date algorithms
Integrity of communications		Mutual authentication between endpoints; use of MACs and/or digital signatures during communication	Securely generated, distributed and maintained keys; Standardized and up-to-date algorithms for mutual authentication and message exchange integrity
Integrity of management and monitoring operations		Authentication of management and monitoring assets (including workforce); Integrity verification of asset changes, asset monitoring solutions and asset Updates; Maintaining integrity of logs and reports	Endpoint integrity for management and monitoring; Communication integrity for monitoring, logging and management of assets; Security procedures for managing management and monitoring operations; Integrity of analytical algorithms; Integrity of audit or audit path
Architectural integrity	Integrity of data-in- motion	Holistic assessment of data integrity in its lifecycle across the entire IIoT system	Endpoint, communication, monitoring and management integrity in system segments
	Mutual impact of integrity controls on other key system characteristics	Architectural integrity evaluation	Holistic security evaluation methodology; Domain-specific expertise
	Mitigating impact of both insider and outsider attacks on system integrity	Enforcing principle of least privilege; Access control	Granular access control policies

Table B-2: Techniques and Processes for Enabling System Integrity

Table B-2 lists techniques and processes that aim at realizing integrity requirements in IIOT systems. Integrity requirements could be categorized into those aiming at:

- integrity of endpoints,
- integrity of communications,
- integrity of management and monitoring operations and
- holistic, architectural integrity of the entire system.

For example, techniques for ensuring the integrity of the software run on (or as) endpoints include secure software development and risk-based security testing.

Note that correct implementation of a technique or process may depend on correct implementation of another technique or process. For example, integrity of communications depends in part on proper implementation and usage of cryptographic techniques such as MACs and digital signatures, which in turn depend on proper generation, distribution, and management of keys.

Table B-3 summarizes techniques and processes that aim at realizing availability requirements. Notable examples include techniques for architectural availability of the system, mitigating or preventing denial of service attacks. Successful deployment of these techniques, which include load balancing and fault tolerance measures among others, depends on architectural threat modeling.

Objective: Availability	Example Technique/Process	Example Requirements
Endpoint availability	Physical protective enclosure	Trusted manufacturing and deployment
Availability of communications	Physical availability of communications media; Network load management; Anti-jamming techniques	Trusted manufacturing and deployment
Availability of management and monitoring operations and solutions	Resource allocation; Planning for frequent iterative security evaluation	Evaluation methodology; Endpoint, communications and architectural availability for management and monitoring components
Architectural availability	Redundancy; Avoiding single points of failure; Fault tolerance; Load balancing; Honeypots	Architectural threat modeling

Table B-3: Techniques and Processes for Enabling System Availability

Table B-4 summarizes techniques and processes that aim to realize confidentiality requirements for endpoints, communications and connectivity, and management and monitoring operations. Confidentiality requirements should also be evaluated architecturally for the whole <u>HoT</u> system as indicated in the table. For example, access control techniques should be used to enforce the principle of least privilege, thereby reducing the impact of a possible breach by insiders. This requires policies derived from architectural threat modeling.

Objective: C	Confidentiality	Example Technique/Process	Example Requirements
Confidentiality at	Confidentiality fo data	Encrypted data storage	Securely generated, distributed, and maintained keys; Standardized and up-to-date encryption algorithms
endpoints	Confidentiality of credentials	HW assisted secure credential storage and use	HW assisted protection, e.g. TPM, UICC.
Confidentiality of communication		Encrypted communication	Securely generated, distributed, and maintained keys; Standardized and up-to-date encryption algorithms
	Confidentiality of management and monitoring operations and solutions		Endpoint confidentiality and communications confidentiality
	Confidentiality of data in its lifecycle		Endpoint confidentiality; communications confidentiality; Confidentiality of management and monitoring
Architectural confidentiality	Mutual impact of confidentiality controls on other key system characteristics	Architectural confidentiality evaluation	Holistic security evaluation methodology; Domain-specific expertise
	Mitigating impact of both insider and outsider attacks on confidentiality	Enforcing principle of least privilege; Access control	Granular access control policies

Table B-4: Techniques and Processes for Enabling System Confidentiality

Availability, integrity, and confidentiality are generally referred to as core security objectives. Other security objectives are often derived from one or more of these requirements. An important example is access control. Due to the prominence of access control for <u>IIoT</u> systems, a list of techniques and processes associated with it is mentioned in Table B-5.

Objective: Access Control		Example Technique/Process	Example Requirements
Endpoint access control	Confinement and information flow protection within endpoint	Sandboxing (application); Fine-grained data-centric access control (middleware); Separation kernels (OS); Trusted computing environments (hardware)	Comprehensive and consistent security policies
	Network Access Control	Mutual authentication	Cryptographic identities
Communications access control	Cryptographic protection of communications and connectivity	Use of protocols at different layers; Forcible disconnection of unauthorized endpoints;	Correct and trusted implementation of cryptographic techniques; Network access control for endpoints
	Information flow control	Network segmentation; Gateways and filtering; Network firewalls; Unidirectional gateways	Comprehensive and consistent security policies; Trusted manufacturing of devices
Access control for management and monitoring operations			Access control for monitoring, logging and managing assets (e.g. endpoints, communication, data, workforce); Control procedures for managing and monitoring operations; Controlling access to data that is fed into analytics solutions; Separation of duties; Role-based access control (RBAC)
Architectural access control	Controlling access to data in its lifecycle		Access control within endpoints, communication, management and monitoring
	Mutual impact of access controls on other key system characteristics	Architectural access control evaluation	Holistic security evaluation methodology; Domain-specific expertise
	Mitigating impact of both insider and outsider attacks on access control	Enforcing principle of least privilege	Granular access control policies; permissions on users, groups and roles

Table B-5: Techniques and Processes for Enabling System Access Control

Annex C REVISION HISTORY

Revision	Date	Editor	Changes Made
V1.0	2016-09-26	Mellor, Buchheit et al.	Initial release
V2.0	2023-06-02	Buchheit, Caindec, Hirsch, Schrecker, Zarkout et al.	Updated release: integration of Security Maturity Model, rewrite of Security Configuration and Management chapter. Update of all external references, alignment with other IIC documents (especially vocabulary)

Annex D ACRONYMS

AES Advanced Encryption Standard
AIC Availability, Integrity, Confidentiality

AICPA American Institute of CPAs

AMQP Advanced Message Queuing Protocol

ANSSI Agence Nationale de la Sécurité des Systèmes d'Information

API Application Program Interface

ASIC Application-Specific Integrated Circuit

BIOS Basic Input/Output System

BSIMM Building Security in Maturity Model

C2M2 Cyber-Security Capability Maturity Model

CA Certificate Authority

CERT Computer Emergency Response Team
CIA Confidentiality, Integrity and Availability

CIP Critical Infrastructure Protection

COTS Commercial off the Shelf
CPU Central Processor Unit
CRC Cyclic Redundancy Check
CRL Certificate Revocation List

CRM Customer Relationship Management CWE Common Weakness Enumeration

DAR Data-at-rest

DDS Data Distribution Service

DIM Data-in-motion
DIU Data-in-use

DLP Data Loss Prevention
DSA Digital Signature Algorithm
DSS Data Security Standard

DTLS Datagram Transport Layer Security

EAAF Entity Authentication Assurance Framework

ECC Elliptic Curve Cryptography
EFF Electronic Frontier Foundation

ENISA European Union Agency for Network and Information Security

EU European Union

FDA Food and Drug Administration
FIPPS Fair Information Privacy Principles

FIPS Federal Information Processing Standard

FPGA Field-Programmable Gate Array FTC Federal Trade Commission

FTP File Transfer Protocol

GAPP Generally Accepted Privacy Principles
GDPR General Data Protection Regulation

HID Host Intrusion Detection

HIP Host Intrusion Protection

HIPAA Health Insurance Portability and Accountability Act

HITECH Health Information Technology for Economic and Clinical Health

HMAC Keyed-Hash Message Authentication Code

HROT Hardware Root of Trust
HSM Hardware Security Module

HTTPS Hypertext Transfer Protocol Secure

laaS Infrastructure as a Service

IACS Industrial Automation and Control System
ICCP Inter-Control Center Communications Protocol

ICS Industrial Control System
IDS Intrusion Detection System

IEC International Electrotechnical Commission
IEEE Institute of Electrical and Electronics Engineers

IETF Internet Engineering Task Force

IIC Industry Internet of Things Consortium

IIoT Industry Internet of Things

IIRA Industrial Internet of Things, Industrial Internet Reference Architecture
IISF Industrial Internet of Things, Industrial Internet Security Framework

IOT Internet of Things
IP Internet Protocol

IPS Intrusion Prevention System
IPsec Internet Protocol Security

ISA International Society of Automation

ISO International Organization for Standardization

IT Information Technology
KPI Key Performance Indicator

LAN Local Area Network
LOA Levels of Authentication
MAC Media Access Control
MCU Microcontroller Unit

MEMS Microelectromechanical System

mMTC massive Machine Type Communication MQTT Message Queuing Telemetry Transport

NAC Network Access Control
NAT Network Address Translation

NERC North American Electric Reliability Corporation
NIST National Institute of Standards and Technology

NPE Non-Person Entity
NPN Non-Public Network

OASIS Organization for the Advancement of Structured Information Standards

OCSP Online Certificate Status Protocol

OECD Organization for Economic Co-operation and Development

OEM Original Equipment Manufacturer

OMG Object Management Group

ONG Oil aNd Gas

OPC Open Platform Communications

OS Operating System

OSI Open Systems Interconnection

OT Operational Technology

OWASP Open Web Application Security Project

PaaS Platform as a Service PCI Payment Card Industry

PII Personally Identifiable Information

PIPEDA Personal Information Protection and Electronic Documents Act

PLC Programmable Logic Controller
PLMN Public LAN Mobile Network

PPTF Protection of Privacy and Transborder Flows of Personal Data

PUF Physical Unclonable Function

QoS Quality of Service QR Quick Response

RADIUS Remote Authentication Dial-In User Service

RAM Random Access Memory RFC Request for Comment

RFID Radio Frequency Identification
RMI Remote Method Invocation
RMM Resilience Management Model
RNG Random Number Generator

RoT Roots of Trust

RPC Remote Procedure Call

RSA Rivest Shamir Adleman (encryption algorithm)

RTU Remote Terminal Units

RX Receiver

SaaS Software as a Service

SAML Security Assertion Markup Language

SBOM Software Bill of Material

SCAP Security Content Automation Protocol

SLA Service Level Agreement SLC Short Lived Certificates

SMM IIC IoT Security Maturity Model
SMTP Simple Mail Transfer Protocol
SOAP Simple Object Access Protocol

SoC System on Chip SSD Solid State Disk

STRIDE Spoofing Identity, Tampering with Data, Repudiation, Information Disclosure,

Denial of Service, Elevation of Privilege

TCG Trusted Computing Group
TCP Transmission Control Protocol

TEE Trusted Execution Environment

TLS Transport Layer Security
TPM Trusted Platform Module

TX Transmission

UEFI Unified Extensible Firmware Interface

UI User Interface

UL UL LLC

US United States

USB Universal Serial Bus

VLAN Virtual Local Area Network VPN Virtual Private Network

W3C World Wide Web Consortium

WAN Wide Area Network

WASC Web Application Security Consortium

WLAN Wireless Local Area Network

XACML eXtensible Access Control Markup Language

XML eXtensible Markup Language

X-ray X-radiation

Annex E GLOSSARY

This document uses specific words and phrases which are defined in the Industry Internet of Things Consortium (IIC) 'Industry Internet of Things Vocabulary' 1.

¹ See [IIC-IIV2022]

Annex F REFERENCES

[AAMI-TIR2014] Association for the Advancement of Medical Instrumentation (AAMI)

Technical Information Report (TIR) 38:2014, retrieved 2022-11-21

https://www.aami.org/docs/default-source/uploadedfiles/subscribers/tir38-

1501.pdf

[AICPA-PMF] American Institute of CPAs (AICPA): Privacy Management Framework,

retrieved 2023-02-05

https://us.aicpa.org/interestareas/informationtechnology/privacy-

management-framework

[AMQP] Advanced Message Queuing Protocol (AMQP), retrieved 2023-01-29

https://www.amqp.org/

[Andr-Trusty] The Android Source Code: Trusty TEE, Android Open-Source Project,

retrieved 2023-01-29

https://source.android.com/security/trusty/

[ANSSI-CMKM] Agence nationale de la sécurité des systèmes d'information: Classification

Method and Key Measures, Cybersecurity for Industrial Control Systems,

2014, retrieved 2023-01-29

https://www.ssi.gouv.fr/uploads/2014/01/industrial security WG Classifica

tion_Method.pdf

[ARINC-653] ARINC653P0-3: 653P0-3 Avionics Application Software Standard Interface,

Part 0, Overview of ARINC 653, retrieved 2023-01-29

https://aviation-ia.sae-itc.com/standards/arinc653p0-3-653p0-3-avionics-

application-software-standard-interface-part-0-overview-arinc-653

From: http://store.aviation-ia.com/cf/store

[ARM-TrustZ] ARM Ltd: ARM Trustzone, retrieved 2023-01-29

https://community.arm.com/arm-community-blogs/b/architectures-and-processors-blog/posts/introducing-arms-dynamic-trustzone-technology

[ATT-CK] MITRE: ATT&CK: Adversarial Tactics, Techniques & Common Knowledge,

retrieved 2023-01-29 https://attack.mitre.org/

[AU-CCSC] Australian Government, Digital Transformation Agency: Secure Cloud

Strategy, retrieved 2023-01-29

https://www.dta.gov.au/our-projects/secure-cloud-strategy

[BaMcK-GPH] Baker McKenzie: Global Privacy Handbook, retrieved 2023-01-29

https://resourcehub.bakermckenzie.com/en/resources/data-privacy-security

[BIOS] BIOS Boot Specification V1.01, 1996, retrieved 2023-01-29

https://archive.org/details/specs-bbs101

[BSIMM] Building Security in Maturity Model (BSIMM), retrieved 2023-01-29

https://www.bsimm.com/download/

from

https://www.bsimm.com/

[CAPEC] CAPEC: Common Attack Pattern Enumeration and Classification: A

Community Resource for Identifying and Understanding Attacks, MITRE,

retrieved 2023-01-29 https://capec.mitre.org/

[CA-PIPEDA] Office of the Privacy Commissioner of Canada: The Personal Information

Protection and Electronic Documents Act (PIPEDA), retrieved 2023-01-29

https://www.priv.gc.ca/leg_c/leg_c_p_e.asp

[CCSS-AIOT] Cloud Standards Customer Council (CSCC): Cloud Customer Architecture for

IoT, retrieved 2023-01-29

https://online.fliphtml5.com/flqg/gghj

[CERT-RMM] CERT: CERT Resilience Management Model, Carnegie Mellon University,

Software Engineering Institute, Version 1.2, 2016-February, retrieved 2023-

01-29

https://resources.sei.cmu.edu/asset_files/Handbook/2016_002_001_514462.

pdf from:

https://resources.sei.cmu.edu/library/asset-view.cfm?assetid=508084

[CFR-236] Title 49 Code of Federal Regulations (CFR) Part 236, Subpart H, US

Department of Transportation, Federal Railroad Administration, retrieved

2023-01-29

https://www.govinfo.gov/content/pkg/CFR-2011-title49-vol4/pdf/CFR-2011-

title49-vol4-part236.pdf

[CIS-SoWi] Center or Internet Security: The SolarWinds Cyber-Attack: What You Need to

Know, March 15, 2021, retrieved 2023-02-06

https://www.cisecurity.org/solarwinds

[CISA-IS] Cybersecurity & Infrastructure Security Agency: Infrastructure Security,

retrieved 2023-01-29

https://www.cisa.gov/infrastructure-security

[CSA-CCM] Cloud Security Alliance (CSA): Cloud Controls Matrix, version 3.0.1,

08/03/2019, retrieved 2023-01-29

https://cloudsecurityalliance.org/artifacts/cloud-controls-matrix-v3-0-1/

[CSA-IOT] Cloud Security Alliance (CSA): Internet of Things Working Group, retrieved

2023-01-29

https://cloudsecurityalliance.org/group/internet-of-things/

[CSA-SCCSA] Cloud Security Alliance (CSA): SAFEcode/CSA: Practices for Secure

Development of Cloud Applications, December 5, 2013, retrieved 2023-01-29 https://downloads.cloudsecurityalliance.org/initiatives/collaborate/safecode

/SAFECode-CSA-Cloud-White-Paper.pdf

from:

https://cloudsecurityalliance.org/research/working-groups/security-

guidance/

[CSA-SGCA] Cloud Security Alliance (CSA): CSA Security Guidance Version 3, 11/14/2011,

retrieved 2023-01-29

https://cloudsecurityalliance.org/artifacts/security-guidance-for-critical-

areas-of-focus-in-cloud-computing-v3/

from

https://cloudsecurityalliance.org/download/safecode-csa-whitepaper/

[CVE] CVE: Common Vulnerabilities and Exposures (CVE), MITRE, retrieved 2023-

01-29

https://www.cve.org/About/Overview

[CWE] CWE: Common Weakness Enumeration: A Community-Developed Dictionary

of Software Weakness Types, MITRE, retrieved 2023-01-29

https://cwe.mitre.org/

[DNP] Distributed Network Protocol (DNP): DNP3, retrieved 2023-01-29

https://www.dnp.org/

[Docker] Docker Inc: Build, Ship, Run. An open platform for distributed applications for

developers and sysadmins, retrieved 2023-01-29

https://www.docker.com

[EFF-IPS] Electronic Frontier Foundation (EFF): International Privacy Standards,

retrieved 2023-01-29

https://www.eff.org/issues/international-privacy-standards

[ENER-C2M2] Office of Electricity Delivery & Energy Reliability: Cybersecurity Capability

Maturity Model (C2M2), version 21, June 2022, retrieved 2023-01-29

https://www.energy.gov/sites/default/files/2022-06/C2M2%20Version%202.1%20June%202022.pdf

from:

https://www.energy.gov/ceser/cybersecurity-capability-maturity-model-

c2m2

[ENISA-CCRA] European Union Agency for Network and Information Security (ENISA): Cloud

Computing Risk Assessment, 2009-November-20, retrieved 2023-01-29

https://www.enisa.europa.eu/publications/cloud-computing-risk-assessment

[ENISA-SFGC] European Union Agency for Network and Information Security (ENISA):

Security Framework for Governmental Clouds, 2015-February-26, retrieved

2023-01-29

https://www.enisa.europa.eu/publications/security-framework-for-

govenmental-clouds

[EPA-SRG] US Environmental Protection Agency: Emission Standards Reference Guide

for On-road and Nonroad Vehicles and Engines, retrieved 2023-01-29

https://www.epa.gov/emission-standards-reference-guide

[EU-2006/42] European Union: Directive 2006/42/EC of the European Parliament and of

the council of 17 May 2006 on machinery, and amending Directive 95/16/EC,

retrieved 2023-01-29

https://eur-lex.europa.eu/legal-

content/EN/TXT/PDF/?uri=CELEX:32006L0042&from=EN

[EU-2016/679] Regulation (EU) 2016/679 of the European Parliament and of the Council of

27 April 2016 on the protection of natural persons with regard to the processing of personal data and on the free movement of such data, and repealing Directive 95/46/EC (General Data Protection Regulation), retrieved

2023-01-29

https://eur-lex.europa.eu/legal-

content/EN/TXT/PDF/?uri=CELEX:32016R0679&qid=1473816357502&from=e

n from

https://eur-lex.europa.eu/eli/reg/2016/679/oj

[EU-5GOBS] European 5G Observatory: 5G private licenses spectrum in Europe, retrieved

2023-01-29

https://5gobservatory.eu/5g-private-licences-spectrum-in-europe/

[EU-CA-EPBD] European Union: Concerted Action Energy Performance of Buildings,

retrieved 2023-01-29 https://epbd-ca.eu/

[EU-CE] European Union: Your Europe, Business, Product Requirements, Labels and

Markings, CE marking, retrieved 2023-01-29

https://europa.eu/youreurope/business/product-requirements/labels-

markings/ce-marking/index_en.htm

[EU-GDPR] European Union General Data Protection Regulation (GDPR), retrieved 2023-

01-29

https://gdpr.eu/

[FDA-510K] U.S. Food and Drug Administration: Medical Devices, 510(k) Clearances, January 1, 2016, retrieved 2023-01-29 https://www.fda.gov/medical-devices/device-approvals-denials-andclearances/510k-clearances [FDA-CFR-21] U.S Food and Drug Administration: Medical Devices, Title 21, Part 806, Medical Devices: Reports of Corrections and Removals, Nov 29, 2022, retrieved 2023-01-29 https://www.accessdata.fda.gov/scripts/cdrh/cfdocs/cfcfr/CFRSearch.cfm?CF RPart=806&showFR=1 [FDA-CGMP] U.S. Food and Drug Administration: Current Good Manufacturing Practices (CGMPs) for Food and Dietary Supplements, January 31, 2020, retrieved 2023-01-29 https://www.fda.gov/food/guidance-regulation-food-and-dietarysupplements/current-good-manufacturing-practices-cgmps-food-anddietary-supplements [FedRAMP] Federal Risk and Authorization Management Program (FedRAMP), retrieved 2023-01-29 https://www.fedramp.gov/ [FIPS-140-2] Federal Information Processing Standards Publication: FIPS PUB 140-2, Security Requirements for Cryptographic Modules, May 25, 2001, retrieved 2023-01-29 https://nvlpubs.nist.gov/nistpubs/FIPS/NIST.FIPS.140-2.pdf https://csrc.nist.gov/publications/detail/fips/140/2/final [FTC-FIPPS] Federal Trade Commission's Fair Information Practice Principles (FIPPs), FTC, retrieved 2023-01-29 https://www.ftc.gov/reports/privacy-online-fair-information-practiceselectronic-marketplace-federal-trade-commission [Fuji-MAT] Fujitu Group Information Security Report: Mutual Authentication Technology between Devices in the IoT Era, Research and Development into Security Technology for Supporting a Safe Lifestyle, 2015, retrieved 2023-01-29 https://www.fujitsu.com/global/imagesgig5/security-2015_en.pdf [GloP-TEE] Global Platform made simple guide: Trusted Execution Environment (TEE) Guide (Media & Resource Center), May 15, 2018, retrieved 2023-01-29 https://globalplatform.org/wp-content/uploads/2018/05/Introduction-to-Trusted-Execution-Environment-15May2018.pdf from

execution-environments/

https://globalplatform.org/resource-publication/introduction-to-trusted-

[HHS-HIPAA] U.S. Department of Health & Human Services: Heath Information Privacy,

retrieved 2023-01-29 https://www.hhs.gov/hipaa

[HHS-HITECH] U.S. Department of Health & Human Services: Heath Information Privacy,

HITECH Act Enforcement Interim Final Rule, February 17, 2009, retrieved

2023-01-29

https://www.hhs.gov/hipaa/for-professionals/special-topics/hitech-act-

enforcement-interim-final-rule

[HIT-ISA-65-5] Hitachi Review Vol. 65 No. 5, International Standardization Activities for

Hitachi System Security Concept and Social Infrastructure Security Based on

It, 2016, retrieved 2023-01-29

https://www.hitachi.com/rev/pdf/2016/r2016_05_109.pdf

[IAPP] International Association of Privacy Professionals (IAPP), retrieved 2023-02-

06

https://iapp.org/

[IDC-IOT2015] IDC Research Inc: Explosive Internet of Things Spending to Reach \$1.7 Trillion

in 2020, According to IDC, Press Release, June 2, 2015, retrieved 2023-01-29 https://www.businesswire.com/news/home/20150602005329/en/Explosive-Internet-of-Things-Spending-to-Reach-1.7-Trillion-in-2020-According-to-IDC

[IDESG-IDEF] The Identity Ecosystem Steering Group (IDESG): Functional Model

Representation of the Identity Ecosystem, version 1.0, 2014, retrieved 2023-

01-29

https://www.idesq.org/portals/0/documents/core/IDEF-Functional-Model-

v1.0_MOD-2.pdf

from

https://www.idesq.org/The-ID-Ecosystem/Identity-Ecosystem-

Framework/IDEF-Core-Documents.html

[IEA-MEPS] International Energy Agency: Minimum Energy Performance Standards

(MEPS), 16 April 2021, retrieved 2023-01-29

https://www.iea.org/policies/333-minimum-energy-performance-standards-

meps

[IEC-61508] International Electrotechnical Commission: IEC 61508:2010 CMV,

commented version, functional safety of electrical/electronic/programmable

electronic safety-related systems, 2010, retrieved 2023-01-30

https://webstore.iec.ch/publication/22273

[IEC-61511]	International Electrotechnical Commission: IEC 61511:2016, Functional safety - Safety instrumented systems for the process industry sector - Part 1: Framework, definitions, system, hardware and application programming requirements, 2016, retrieved 2023-01-30 https://webstore.iec.ch/publication/24241
[IEC-61513]	International Electrotechnical Commission: IEC 61513:2011, Nuclear power plants - Instrumentation and control important to safety - General requirements for systems, 2011, retrieved 2023-01-30 https://webstore.iec.ch/publication/5532
[IEC-62279]	International Electrotechnical Commission: IEC 62279:2015, Railway applications - Communication, signalling and processing systems - Software for railway control and protection systems, 2015, retrieved 2023-01-30 https://webstore.iec.ch/publication/22781
[IEC-62351-7]	International Electrotechnical Commission: IEC TS 62351-7:2017, Power systems management and associated information exchange - Data and communications security - Part 7: Network and system management (NSM) data object models, 2017, retrieved 2023-01-30 https://webstore.iec.ch/publication/30593
[IEC-62443-11]	International Electrotechnical Commission: IEC TS 62443-1-1:2009, Industrial communication networks - Network and system security - Part 1-1: Terminology, concepts and models, 2009, retrieved 2023-01-30 https://webstore.iec.ch/publication/7029
[IEC-62443-21]	International Electrotechnical Commission: IEC 62443-2-1:2010, Industrial communication networks - Network and system security - Part 2-1: Establishing an industrial automation and control system security program, 2010, retrieved 2023-01-30 https://webstore.iec.ch/publication/7030
[IEC-62443-23]	International Electrotechnical Commission: IEC TR 62443-2-3:2015, Security for industrial automation and control systems - Part 2-3: Patch management in the IACS environment, 2015, retrieved 2023-01-30 https://webstore.iec.ch/publication/22811
[IEC-62443-24]	International Electrotechnical Commission: IEC 62443-2-4:2015, Security for industrial automation and control systems - Part 2-4: Security program requirements for IACS service providers, 2015, retrieved 2023-01-30 https://webstore.iec.ch/publication/22810

[IEC-62443-31] International Electrotechnical Commission: IEC TR 62443-3-1:2009, Industrial communication networks - Network and system security - Part 3-1: Security technologies for industrial automation and control systems, 2009, retrieved 2023-01-30 https://webstore.iec.ch/publication/7031 [IEC-62443-33] International Electrotechnical Commission: IEC 62443-3-3:2013, Industrial communication networks - Network and system security - Part 3-3: System security requirements and security levels, 2013, retrieved 2023-01-30 https://webstore.iec.ch/publication/7033 [IECEE] IEC System for Conformity Assessment Schemes for Electrotechnical Equipment and Components, retrieved 2023-01-30 http://www.iecee.org/ [IEC-FOTF] International Electrotechnical Commission Whitepaper: Factory of the Future, 2015-10-11, retrieved 2023-01-30 https://www.iec.ch/system/files/2019-09/content/media/files/iec_wp_factory_of_the_future_en_Ir.pdf from https://www.iec.ch/basecamp/factory-future [IEEE-1686] IEEE Standards Association: 1686-2013 - IEEE Standard for Intelligent Electronic Devices Cyber Security Capabilities, retrieved 2023-02-05 https://standards.ieee.org/findstds/standard/1686-2013.html [IEEE-802] IEEE Standards Association: IEEE 802 - Keeping the World Connected: What is IEEE 802, retrieved 2023-02-05 https://standards.ieee.org/featured/ieee-802 IEEE Standards Association: C37.240-2014 - IEEE Standard Cybersecurity [IEEE-C37-240] Requirements for Substation Automation, Protection, and Control Systems, retrieved 2023-02-05 https://standards.ieee.org/ieee/C37.240/5029/ [IETF-RFC2119] Internet Engineering Task Force (IETF), Bradner, S.: RFC 2119, Key words for use in RFCs to Indicate Requirement Levels, 1997, retrieved 2023-02-05 https://www.ietf.org/rfc/rfc2119.txt [IETF-RFC2818] Internet Engineering Task Force (IETF), Rescorla E: RFC 2818, HTTP Over TLS, 2000-May, retrieved 2023-02-05 https://www.ietf.org/rfc/rfc2818.txt [IETF-RFC5246] Internet Engineering Task Force (IETF), Dierks T., Rescorla E.: RFC 5246, The Transport Layer Security (TLS) Protocol, 2008, retrieved 2023-02-05 https://www.rfc-editor.org/rfc/rfc5246

[IETF-RFC5480]	Internet Engineering Task Force (IETF), Turner S., Brown D., Yiu K., Housley R., Polk T.: RFC 5480, Elliptic Curve Cryptography Subject Public Key Information, 2009-Mar, retrieved 2023-02-05 https://www.rfc-editor.org/rfc/rfc5480
[IETF-RFC6090]	Internet Engineering Task Force (IETF), McGrew D, Igoe K., Salter M: RFC 6090, Fundamental Elliptic Curve Cryptography Algorithms, 2011-Feb, retrieved 2023-02-05 https://www.rfc-editor.org/rfc/rfc6090
[IETF-RFC6347]	Internet Engineering Task Force (IETF), Rescorla E, Modadugu N: RFC 6347, Datagram Transport Layer Security Version 1.2, 2012-Jan, retrieved 2023-02-05 https://www.rfc-editor.org/rfc/rfc6347
[IETF-RFC7027]	Internet Engineering Task Force (IETF), Merkle J., Lochter M.: RFC 7027, Elliptic Curve Cryptography (ECC) Brainpool Curves for Transport Layer Security (TLS), 2013-Oct, retrieved 2023-02-05 https://www.rfc-editor.org/rfc/rfc7027
[IETF-RFC7230]	Internet Engineering Task Force (IETF), Fielding E., Reschke E: RFC 7230, Elliptic Curve Hypertext Transfer Protocol (HTTP/1.1): Message Syntax and Routing, 2014-Jun, retrieved 2023-02-05 https://www.rfc-editor.org/rfc/rfc7230
[IIC-DPBP2019]	Industry IoT Consortium (IIC): Data Protection Best Practices. An Industrial Internet Consortium White Paper, Version 1.0, 2019-07-15, retrieved 2023-02-06 https://www.iiconsortium.org/pdf/Data_Protection_Best_Practices_Whitepaper_2019-07-22.pdf
[IIC-IIAIF2022]	Industry IoT Consortium (IIC): Industrial IoT Artificial Intelligence Framework, 2022 February 22, retrieved 2023-06-02 https://www.iiconsortium.org/pdf/Industrial-AI-Framework-Final-2022-02-21.pdf
[IIC-IICF2022]	Industry IoT Consortium (IIC): The Industrial Internet of Things Connectivity Framework (IICF), 2022 June 08, retrieved 2023-02-05 https://www.iiconsortium.org/iicf/
[IIC-IIRA2022]	Industry IoT Consortium (IIC): The Industrial Internet Reference Architecture, version 1.10, 2022 November 07, retrieved 2023-02-05 https://www.iiconsortium.org/iira
[IIC-IIV2022]	Industry IoT Consortium (IIC): Industry Internet of Things Vocabulary, version 3.00, 2022 Mar 22, retrieved 2023-02-05 https://www.iiconsortium.org/vocab/

- [IIC-JOIOTA2020] Industry IoT Consortium (IIC), Journal of Innovation: Why are OTA Updates
 Needed for Intelligent Transport Systems? 2020 March, retrieved 2023-06-02
 https://www.iiconsortium.org/news-pdf/joi-articles/2020-March-Jol-WhyAre-OTA-Updates-Needed-for-ITS.pdf
- [IIC-SMMD2020] Industry IoT Consortium (IIC): IoT Security Maturity Model: Description and Intended Use, version 1.2, 2020-05-05, retrieved 2023-02-05 https://www.iiconsortium.org/pdf/SMM_Description_and_Intended_Use_V1.2.pdf
- [IIC-SMMP2020] Industry IoT Consortium (IIC): IoT Security Maturity Model: Practitioner's Guide, version 1.2, 2020-05-05, retrieved 2023-02-05 https://www.iiconsortium.org/pdf/IoT_SMM_Practitioner_Guide_2020-05-05.pdf
- [IIC-TWFF2021] Industry IoT Consortium (IIC): The Industrial Internet of Things
 Trustworthiness Framework Foundations, version 1.0, 2021-07-15, retrieved
 2023-02-05
 https://www.iiconsortium.org/pdf/Trustworthiness_Framework_Foundations
 .pdf
- [IIC-TBOTA2021] Industry IoT Consortium (IIC): The IIC's Automotive and Over-The-Air Update Testbed, 2021 September 13, retrieved 2023-06-02 https://www.iiconsortium.org/pdf/2021-09-13-IIC-OTA-Testbed-final-IIC-Version.pdf
- [IMO-MARPOL] International Maritime Organization: International Convention for the Prevention of Pollution from Ships (MARPOL), retrieved 2023-02-05 https://www.imo.org/en/about/Conventions/Pages/International-Convention-for-the-Prevention-of-Pollution-from-Ships-(MARPOL).aspx
- [Ind4.0-SecId] Industrie 4.0, Working Paper, Technical Overview: Secure Identities, April 2016, retrieved 2023-02-05

 https://www.plattformi40.de/IP/Redaktion/EN/Downloads/Publikation/secure-identities.pdf
- [Intel-AMT] Intel Corp: Getting Started with Intel Active Management Technology (AMT), retrieved 2023-02-05

 https://software.intel.com/en-us/articles/getting-started-with-intel-active-management-technology-amt

[Intel-SGX] Intel Corp: Intel Software Guard Extensions (Intel SGX), retrieved 2023-02-05 https://www.intel.com/content/www/us/en/developer/tools/softwareguard-extensions/overview.html [ISA-99] International Society of Automation (ISA): ISA99, Industrial Automation and Control Systems Security, retrieved 2023-02-05 https://www.isa.org/standards-and-publications/isa-standards/isastandards-committees/isa99 [ISACA-COBIT] ISACA: Control Objectives for Information and Related Technologies (COBIT), COBIT 2019: Effective IT Governance at Your Fingertips, retrieved 2023-02-05 https://www.isaca.org/resources/cobit [ISO-13849] International Organization for Standardization: ISO/IEC 13849-1:2015, Safety of machinery — Safety-related parts of control systems — Part 1: General principles for design, 2015, retrieved 2023-02-05 https://www.iso.org/standard/69883.html [ISO-15408] International Organization for Standardization: ISO/IEC 15408-1:2022, Information technology—Security techniques—Evaluation criteria for IT security—Part 1: Introduction and general model, 2022, retrieved 2023-02-05 https://www.iso.org/standard/72891.html [ISO-19770] International Organization for Standardization: ISO/IEC 19770-5:2015: Information Technology-IT asset management, part 5: Overview and vocabulary, retrieved 2023-02-05 https://www.iso.org/standard/68291.html [ISO-20008] International Organization for Standardization: ISO/IEC 20008-1: 2013 Information technology—Security techniques—Anonymous digital signatures, Part 1: General, retrieved 2023-02-05 and ISO/IEC 20008-2: 2013 Information technology—Security techniques— Anonymous digital signatures, Part 2: Mechanisms Using A Group Public Key, 2013, retrieved 2023-02-05 https://www.iso.org/standard/57018.html https://www.iso.org/standard/56916.html [ISO-20009] International Organization for Standardization: ISO/IEC 20009-2: Information technology—Security techniques—Anonymous entity authentication, part 1: General and part 2: Mechanisms based on signatures using a group public key, 2013, retrieved 2023-02-05

https://www.iso.org/standard/56913.html

[ISO-20243]	International Organization for Standardization: ISO/IEC 20243-1:2018: Information Technology—Open Trusted Technology Provider TM Standard (O-TTPS)—Mitigating maliciously tainted and counterfeit products — Part 1: Requirements and recommendations, 2018-02, retrieved 2023-02-05 https://www.iso.org/standard/74399.html
[ISO-24760-1]	International Organization for Standardization: ISO/IEC 24760-1:2019: Information Technology—Security techniques—A framework for identity management, 2019-05, retrieved 2023-02-05 https://www.iso.org/standard/77582.html
[ISO-26262-1]	International Organization for Standardization: ISO 26262-1:2018: Road vehicles—Functional safety—Part 1: Vocabulary, 2018-12, retrieved 2023-02-05 https://www.iso.org/standard/68383.html
[ISO-27000]	International Organization for Standardization: ISO 27000:2018: Information technology—Security technique—Information security management systems—Overview and vocabulary, 2018-12, retrieved 2023-02-05 https://www.iso.org/standard/73906.html
[ISO-27001]	International Organization for Standardization: ISO 27001:2022: Information technology—Security technique—Information security management systems—Requirements, 2022-10, retrieved 2023-02-05 https://www.iso.org/standard/82875.html
[ISO-27017]	International Organization for Standardization: ISO/IEC 27017:2015: Information technology—Security technique—Code of practice for information security controls based on ISO/IEC 27002 for cloud services, 2015, retrieved 2023-02-05 https://www.iso.org/standard/43757.html
[ISO-27018]	International Organization for Standardization: ISO/IEC 27018:2019: Information technology—Security technique—Code of practice for protection of personally identifiable information (PII) in public clouds acting as PII processors, 2019-01, retrieved 2023-02-05 https://www.iso.org/standard/76559.html
[ISO-27031]	International Organization for Standardization: ISO/IEC 27031:2011: Information technology—Security technique—Guidelines for information and communication technology readiness for business continuity, 2011-03 https://www.iso.org/standard/44374.html
[ISO-27036-1]	International Organization for Standardization: ISO/IEC 27036-1:2021: Cybersecurity—Supplier relationships—Part 1: Overview and concepts, 2021-09, retrieved 2023-02-05 https://www.iso.org/standard/82905.html

[ISO-27036-4] International Organization for Standardization: ISO/IEC 27036-4: Information technology—Security technique—Information security for supplier relationships—Part 4: Guidelines for security of cloud services, 2016-10, retrieved 2023-02-05 https://www.iso.org/standard/59689.html [ISO-29100] International Organization for Standardization: ISO/IEC 29100:2011: Information technology—Security technique—Privacy framework, 2011-12, retrieved 2023-02-05 https://www.iso.org/standard/45123.html [ISO-29101] International Organization for Standardization: ISO/IEC 29101:2018: Information technology—Security technique—Privacy architecture framework, 2018-11, retrieved 2023-02-05 https://www.iso.org/standard/75293.html [ISO-29115] International Organization for Standardization: ISO/IEC 29115:2013: Information technology—Security techniques—Entity authentication assurance framework, 2013-94, retrieved 2023-02-05 https://www.iso.org/standard/45138.html [ISO-29134] International Organization for Standardization: ISO/IEC 29134:2017: Information technology—Security technique—Privacy impact assessment— Guidelines, 2017-06, retrieved 2023-02-05 https://www.iso.org/standard/62289.html [ISO-29190] International Organization for Standardization: ISO/IEC 29190:2015: Information technology—Security technique—Privacy capability assessment model, 2015-05, retrieved 2023-02-05 https://www.iso.org/standard/45269.html [LinuxC-LXC] Linux Containers: What's LXC, retrieved 2023-02-05 https://linuxcontainers.org/lxc/ [McDer1999] McDermott, John and Fox, Chris: Using Abuse Case Models for Security Requirements Analysis, Department of Computer Science, James Madison University, Harrisonburg, Virginia 222807, 1999, retrieved 2023-02-05 https://www.acsac.org/1999/papers/wed-b-1030-john.pdf [MitmAtt] Wikipedia: Man-in-the-middle attack, retrieved 2023-02-06 https://en.wikipedia.org/wiki/Man-in-the-middle_attack

[MISRA-C] The Motor Industry Software Reliability Association (MISRA): Guidelines for

the Use of the C Language in Critical Systems, ISBN 978-1-906400-10-1

(paperback), ISBN 978-1-906400-11-8 (PDF), March 2013, retrieved 2023-02-

05

https://www.misra.org.uk/

and

https://electrovolt.ir/wp-content/uploads/2022/09/MISRA-C_2012_-Guidelines-for-the-Use-of-the-C-Language-in-Critical-Systems-Motor-

Industry-Research-Association-2013-2013.pdf

[MIT-Kerb] Massachusetts Institute of Technology (MIT): Kerberos: The Network

Authentication Protocol. MIT, 2022-Nov-15, retrieved 2023-02-05

http://web.mit.edu/kerberos/

[MIT-PUF] Massachusetts Institute of Technology (MIT): Physical Unclonable Functions

and Applications, retrieved 2023-02-05

https://people.csail.mit.edu/rudolph/Teaching/Lectures/Security/Lecture-

Security-PUFs-2.pdf

[Mitre ATT&CK] The Mitre Corporation, Miller, John F.: Supply Chain Attack Framework and

Attack Patterns, December 2013, retrieved 2023-02-05

https://www.mitre.org/sites/default/files/publications/supply-chain-attack-

framework-14-0228.pdf

[MMTC2016] Carsten Bockelmann et al: Massive Machine-type Communications in 5G:

Physical and MAC-layer solutions, June 2016, IEEE Communications

Magazine, retrieved 2023-02-06

https://www.researchgate.net/publication/305881263 Massive Machine-

type Communications in 5G Physical and MAC-layer solutions

[Modbus] Modbus Organization: Modbus Protocol, V1.1b3, retrieved 2023-02-05

https://modbus.org/specs.php

[MQTT] MQ Telemetry Transport (MQTT), retrieved 2023-02-05

https://mqtt.org/

[MS-STRIDE] Microsoft: Commerce Server 2002, The STRIDE Threat Model, 2022-08-25,

retrieved 2023-02-05

https://learn.microsoft.com/en-us/azure/security/develop/threat-modeling-

tool-threats

[MS-STRIDE-IOT] Security architecture for IoT solutions, 2023-02-03, retrieved 2023-02-05

https://learn.microsoft.com/en-us/azure/iot-fundamentals/iot-security-

architecture

[NASA-CR2015]	National Aeronautics and Space Administration (NASA), Current Practices in Constructing and Evaluating Assurance Cases With Applications to Aviation – NASA/CR_2015-218678, retrieved 2023-02-05 https://ntrs.nasa.gov/citations/20150002819
[NEMA-CPSP]	National Electrical Manufacturers Association (NEMA): Supply Chain Best Practices (NEMA CPSP 1-2021), May 07, 2021, retrieved 2023-02-05 https://www.nema.org/Standards/view/Supply-Chain-Best-Practices
[NERC-CIP]	North American Electric Reliability Corporation (NERC): Reliability Standards, retrieved 2023-02-05 https://www.nerc.com/pa/Stand/Pages/ReliabilityStandards.aspx
[NERC-CIP-002]	North American Electric Reliability Corporation (NERC): CIP Standard CIP-002-3, December 16, 2009, retrieved 2023-02-05 https://www.nerc.com/pa/Stand/Reliability%20Standards/CIP-002-3.pdf
[NIST-500-291]	National Institute of Standards and Technology (NIST): NIST Cloud Computing Standards Roadmap, Special Publication 500-291, version 2, July 2013, retrieved 2023-02-05https://www.nist.gov/system/files/documents/itl/cloud/NIST_SP-500-291_Version-2_2013_June18_FINAL.pdf
[NIST-500-292]	National Institute of Standards and Technology (NIST): NIST Cloud Computing Standards Roadmap, Special Publication 500-292, January 2014, retrieved 2023-02-05 (not available as PDF download but as book ISBN-13-978-1495323461)
[NIST-500-293]	National Institute of Standards and Technology (NIST): US Government Cloud Computing Technology Roadmap, Volume I, release 1.0 (Draft), Special Publication 500-293, October 2014, retrieved 2023-02-05 https://nvlpubs.nist.gov/nistpubs/specialpublications/nist.sp.500-293.pdf
[NIST-7608]	National Institute of Standards and Technology (NIST) Interagency Report 7608, Software Assurance Using Structure Assurance Case Models, May 2009, retrieved 2023-02-05 https://nvlpubs.nist.gov/nistpubs/Legacy/IR/nistir7608.pdf
[NIST-800-32]	National Institute of Standards and Technology (NIST) Computer Security Resource Center, SP 800-32, Introduction to Public Key Technology and the Federal PKI Infrastructure, Feb 2001 (withdrawn on September 13, 2021), retrieved 2023-02-05 https://csrc.nist.gov/publications/detail/sp/800-32/archive/2001-02-26
[NIST-800-53]	National Institute of Standards and Technology (NIST): Special Publication 800-53, Security and Privacy Controls for Federal Information Systems and Organizations, Revision 5, September 2020, retrieved 2023-02-05 https://csrc.nist.gov/publications/detail/sp/800-53/rev-5/final

[NIST-800-57]	National Institute of Standards and Technology (NIST): Recommendation for Key Management, Part 1: General, Revision 5, May 2020, retrieved 2023-02-05 https://csrc.nist.gov/publications/detail/sp/800-57-part-1/rev-5/final
	Tittps://csrc.mst.gov/publications/aetail/sp/800-57-part-1/rev-5/jinar
[NIST-800-63]	National Institute of Standards and Technology (NIST): Digital Identity Guidelines, SP 800-63 suite (Draft), retrieved 2023-02-06 https://pages.nist.gov/800-63-3/
[NIST-800-82]	National Institute of Standards and Technology (NIST): Guide to Industrial Control Systems (ICS) Security, Special Publication 800-82, Revision 2, May 2015, retrieved 2023-02-05
	https://csrc.nist.gov/publications/detail/sp/800-82/rev-2/final
[NIST-800-144]	National Institute of Standards and Technology (NIST): Guidelines on Security and Privacy in Public Cloud Computing, Special Publication 800-144, December 2011, retrieved 2023-02-05 https://nvlpubs.nist.gov/nistpubs/Legacy/SP/nistspecialpublication800-144.pdf
[NIST-800-146]	National Institute of Standards and Technology (NIST): Cloud Computing Synopsis and Recommendations, Special Publication 800-146, May 2012, retrieved 2023-02-05 https://csrc.nist.gov/publications/detail/sp/800-146/final
[NIST-800-147]	National Institute of Standards and Technology (NIST): BIOS Protection Guidelines, April 2011, retrieved 2023-01-29 https://nvlpubs.nist.gov/nistpubs/Legacy/SP/nistspecialpublication800-147.pdf
[NIST-800-160]	National Institute of Standards and Technology (NIST): Engineering Trustworthy Secure Systems, Special Publication 800-160, Volume 1, Revision 1, November 2022, retrieved 2023-02-05 https://csrc.nist.gov/publications/detail/sp/800-160/vol-1-rev-1/final and Developing Cyber-Resilient Systems: A Systems Security Engineering Approach, Special Publication 800-160, Volume 2, Revision 1, December 2021, retrieved 2023-02-05 https://csrc.nist.gov/publications/detail/sp/800-160/vol-2-rev-1/final
	11. 12. 12. 12. 11. 12. 13. 13. 13. 14. 14. 14. 14. 14. 14. 14. 14. 14. 14
[NIST-800-161]	National Institute of Standards and Technology (NIST): Cybersecurity Supply Chain Risk Management Practices for Systems and Organizations, Special Publication 800-161, Revision 1, May 2022, retrieved 2023-02-05 https://csrc.nist.gov/publications/detail/sp/800-161/rev-1/final

[NIST-800-183] National Institute of Standards and Technology (NIST): Networks of 'Things', Special Publication 800-183, July 2016, retrieved 2023-02-05 https://csrc.nist.gov/publications/detail/sp/800-183/final [NIST-800-207] National Institute of Standards and Technology (NIST), computer Security Resource Center: Zero Trust Architecture (SP 800-207), August 2020, retrieved 2023-02-06 https://csrc.nist.gov/publications/detail/sp/800-207/final [NIST-CPS] National Institute of Standards and Technology (NIST): Framework for Cyber-Physical Systems, Volume 1, Ovrview, Special Publication 1500-201, June 26, 2017, retrieved 2023-02-05 https://s3.amazonaws.com/nist-sgcps/cpspwg/files/pwgglobal/-CPS_PWG_Framework_for_Cyber_Physical_Systems_Release_1_0Final.pdf https://www.nist.gov/publications/framework-cyber-physical-systemsvolume-1-overview [NIST-FFAQ] National Institute of Standards and Technology (NIST): Cybersecurity Framework, Questions and Answers, retrieved 2023-02-05 https://www.nist.gov/cyberframework/frequently-askedquestions/framework-basics [NIST-FICIC] National Institute of Standards and Technology (NIST): Framework for Improving Critical Infrastructure Cybersecurity, Version 1.1, April 16, 2018, retrieved 2023-02-05 https://nvlpubs.nist.gov/nistpubs/CSWP/NIST.CSWP.04162018.pdf fromhttps://www.nist.gov/publications/framework-improving-criticalinfrastructure-cybersecurity-version-11 [NIST-KEYM] National Institute of Standards and Technology (NIST): Key Management Guidelines, Computer Security Resource Center, August 19, 2022, retrieved 2023-02-05 https://csrc.nist.gov/projects/key-management/key-management-quidelines [NISTIR-7628] National Institute of Standards and Technology (NIST): Guidelines for Smart Grid Cybersecurity, NISTIR 7628, Revision 1, Volume 1 - Smart Grid Cybersecurity Strategy, Architecture, and High-Level Requirements, September 2014, retrieved 2023-02-05 https://nvlpubs.nist.gov/nistpubs/ir/2014/NIST.IR.7628r1.pdf https://csrc.nist.gov/publications/detail/nistir/7628/rev-1/final[NISTIR-8062] National Institute of Standards and Technology (NIST): An Introduction to Privacy Engineering and Risk Management in Federal Systems, NISTIR 8062, January 2017, retrieved 2023-02-05

https://csrc.nist.gov/publications/detail/nistir/8062/final

[NIST-SCAP] National Institute of Standards and Technology (NIST): Security Content

Automation Protocol (SCAP), version 1.3, February 2018, retrieved 2023-02-

05

https://csrc.nist.gov/Projects/Security-Content-Automation-Protocol/SCAP-

Releases/scap-1-3

[OASIS] Advanced Open Standards for the Information Society, retrieved 2023-02-05

https://www.oasis-open.org/

[OECD-PPTF] Organisation for Economic Co-operation and Development (OECD):

Guidelines on the Protection of Privacy and Transborder Flows of Personal

Data, OECD 2013, retrieved 2023-02-05

https://www.oecd.org/sti/ieconomy/2013-oecd-privacy-guidelines.pdf

from

https://www.oecd.org/digital/privacy/

[OMG-DDS] Object Management Group: What is DDS? The Proven Data Connectivity

Standard for the Internet of Things, retrieved 2023-02-05

https://www.dds-foundation.org/what-is-dds-3/

and

https://www.omg.org/omg-dds-portal/

[OPC-classic] OPC Foundation: OPC Classic, retrieved 2023-02-05

https://opcfoundation.org/about/opc-technologies/opc-classic/

[OPC-NET] OPC Foundation: OPC .NET 3.0 (formerly known as OPC Express Interface

(Xi)), retrieved 2023-02-05

https://www.opcconnect.com/xi.php

[OPC-UA] OPC Foundation: OPC Unified Architecture, retrieved 2023-02-05

https://opcfoundation.org/about/opc-technologies/opc-ua/

[OWASP] Open Web Application Security Project (OWASP): The free and open software

security community, retrieved 2023-02-05

https://owasp.org/

[OWASP-IOT] Open Web Application Security Project (OWASP): The free and open software

security community, Internet of Things Project, retrieved 2023-02-05

https://owasp.org/www-project-internet-of-things/

[PCI-DSS] PCI Security Standards Council, retrieved 2023-02-05

https://www.pcisecuritystandards.org/about_us/

[PI-pbus] PROFIBUS and PROFINET International (PI): PROFIBUS, retrieved 2023-02-05

https://www.profibus.com/technology/profibus/

[PI-pnet] PROFIBUS and PROFINET International (PI): PROFINET - the leading Industrial

Ethernet Standard, retrieved 2023-02-05

https://www.profibus.com/technology/profinet

[PKCS-11] Wikipedia: PKCS 11, retrieved 2023-02-06 https://en.wikipedia.org/wiki/PKCS_11

[RTCA-DO-178B] Radio Technical Commission for Aeronautics (RTCA, Inc.): DO-178B Software Considerations in Airborne Systems and Equipment Certification, 1992,

retrieved 2023-02-05

https://my.rtca.org/productdetails?id=a1B36000001IcmtEAC

[RTCA-DO-178C] Radio Technical Commission for Aeronautics (RTCA, Inc.): DO-178C Software

Considerations in Airborne Systems and Equipment Certification, 2011,

retrieved 2023-02-05

https://my.rtca.org/productdetails?id=a1B36000001IcmrEAC

[Ruan2014] Ruan, Xiaoyu: Platform Embedded Security Technology Revealed:

Safeguarding the Future of Computing with Intel Embedded Security and Management Engine, 1st Edition, 2014, ISBN 978-1-430265719, retrieved

2023-02-05

https://link.springer.com/book/10.1007/978-1-4302-6572-6

[SAE] SAE (originally Society of Automotive Engineers), retrieved 2023-02-05

https://www.sae.org/

[Saltzer1974] Saltzer, Jerome H and Schroeder, Michael D.: The Protection of Information

in Computer Systems. Manuscript received October 11, 1974; revised April 17. 1975. Fourth ACM Symposium on Operating System Principles (October 1973). Revised version in Communications of the ACM 17, 7 (July 1974),

retrieved 2023-02-05

https://www.cs.virginia.edu/~evans/cs551/saltzer/

[SANS-SSCS] SANS Institute: The State of ICS/OT Cybersecurity in 2022 and Beyond,

October 27, 2022, retrieved 2023-02-05

https://www.sans.org/white-papers/state-ics-ot-cybersecurity-2022-beyond/

[SarOxl] Sarbanes-Oxley Act, U.S. Securities and Exchange Commission, 2002,

retrieved 2023-02-05

https://www.sec.gov/about/laws.shtml#sox2002

[Schneider1998] Schneider, Fred B. (Editor), Committee on Information Systems:

Trustworthiness: Trust in Cyberspace, National Academic Press, Washington

D.C., 1999, retrieved 2023-02-05

https://nap.nationalacademies.org/catalog/6161/trust-in-cyberspace

[SidChnAtt] Wikipedia: Side-Channel Attack, retrieved 2023-02-05

https://en.wikipedia.org/wiki/Side-channel attack

[SGIP-CoS] Green Building Elements: Your Guide to the Smart Grid Interoperability Panel

(SGIP), retrieved 2023-02-05

https://greenbuildingelements.com/smart-grid-interoperability-panel/

[SNL2005] Framework for SCADA Security Policy, Sandia National Laboratories, 2005,

retrieved 2023-02-05

https://www.energy.gov/sites/prod/files/Framework%20for%20SCADA%20S

ecurity%20Policy.pdf

[SolWin] Wikipedia: SolarWinds, retrieved 2023-02-06

https://en.wikipedia.org/wiki/SolarWinds

[TCG] Trusted Computing Group (TCG), retrieved 2023-02-05

https://trustedcomputinggroup.org/

[TCG-AG-ICS] Trusted Computing Group (TCG): Architects Guide: ICS Security Using TNC

Technology, October 2013, retrieved 2023-02-05

https://www.trustedcomputinggroup.org/wp-content/uploads/ICS-Security-

Using-TNC-Technology-Architects-Guide.pdf

from

https://trustedcomputinggroup.org/resource/architects-guide-ics-security-

using-tnc-technology/

[TCG-AG-IoT] Trusted Computing Group (TCG): Architects Guide: IoT Security, July 2015,

retrieved 2023-02-05

https://www.trustedcomputinggroup.org/wp-

content/uploads/IOT_Security_Architects_Guide_TCG.pdf

from

https://trustedcomputinggroup.org/resource/architects-guide-iot-security/

[TCG-GS-IoT] Trusted Computing Group (TCG): Guidance for Securing IoT Using TCG

Technology, Reference Document September 14. 2015, retrieved 2023-02-05

https://www.trustedcomputinggroup.org/wp-

content/uploads/TCG Guidance for Securing IoT 1 0r21.pdf

from

https://trustedcomputinggroup.org/resource/quidance-for-securing-iot-

using-tcg-technology-reference-document/

[TCG-Spec] Trusted Computing Group (TCG): TCG Specification. Architecture Overview,

Revision 1.4, 2nd August 2007, retrieved 2023-02-05

https://www.trustedcomputinggroup.org/wp-

content/uploads/TCG_1_4_Architecture_Overview.pdf

[TCG-TPM] Trusted Computing Group (TCG): Trusted Platform Module (TPM) Family

"2.0", Level 00, Revision 01.59 – November 2019, retrieved 2023-02-05 https://trustedcomputinggroup.org/work-groups/trusted-platform-module/

[TCG-TPM-Spec] Trusted Computing Group (TCG): TPM 2.0 Library, Specification, Family "2.0",

Level 00, Revision 01.59 – November 2019, retrieved 2023-02-05

https://trustedcomputinggroup.org/resource/tpm-library-specification/

[UEFI] Unified Extensible Firmware Interface Forum (UEFI), specifications, retrieved

2023-02-05

https://uefi.org/specifications/

[UEFI-ScBt] Understanding UEFI Secure Boot Chain, Jiewen Yao, Intel Corporation,

Vincent J. Zimmer, Intel Corporation, version 1.0, June 2019, retrieved 2023-

01-23

https://edk2-docs.gitbook.io/understanding-the-uefi-secure-boot-chain/

[US-EU-Prv-Sh] United States, Department of Commerce, International Trade Administration:

The EU-U.S. and Swiss-U.S. Privacy Shield Frameworks, retrieved 2023-02-05 https://www.privacyshield.gov/servlet/servlet.FileDownload?file=015t00000

00QJdg

[UWAT-QC] University of Waterloo: Quantum computing 101, retrieved 2023-02-05

https://uwaterloo.ca/institute-for-quantum-computing/quantum-computing-

101

[WASC] Web Application Security Consortium (WASC), retrieved 2023-02-05

http://www.webappsec.org

[WEC-CFS] World Economic Forum: Future Series: Cybersecurity, emerging technology

and systemic risk, 16 November 2020, retrieved 2023-02-06

https://www.weforum.org/reports/future-series-cybersecurity-emerging-

technology-and-systemic-risk/

[XMPP] Extensible Messaging and Presence Protocol (XMPP), retrieved 2023-02-05

https://xmpp.org/

AUTHORS AND LEGAL NOTICE

Copyright © 2016-2023 Industry IoT Consortium®, a program of Object Management Group, Inc. ("OMG®"). All other trademarks in this document are the properties of their respective owners.

All copying, distribution and use are subject to the limited License, Permission, Disclaimer and other terms stated in the Industry IoT Consortium Use of Information – Terms, Conditions & Notices, as posted at https://www.iiconsortium.org/legal/index.htm#use_info. If you do not accept these Terms, you are not permitted to use the document.

ACKNOWLEDGEMENTS

This updated document is a work product of the Industry IoT Consortium Security Working Group (SWG), chaired by Keao Caindec (Farallon Technology Group) in collaboration with the prior IIC SWG co-chairs Sven Schrecker (Amazon Web Services), Hamed Soroush (Real-Time Innovations) and Jesus Molina (Waterfall Security Solutions), Technology Working Group co-chaired by Shi-Wan Lin (Thingswise), Wael Diab (Futurewei) and Daniel Young (Toshiba).

Authors: The following persons have written substantial portions of material content in this document: Keao Caindec (Farallon Technology Group), Marcellus Buchheit (Wibu-Systems), Bassam Zarkout (IGnPower), Sven Schrecker (Amazon Web Services), Frederick Hirsch (Upham Security), Isaac Dungana (Red Alert Labs), Robert Martin (MITRE), Mitch Tseng (Tseng Info)

The following persons, in historical order, contributed substantial written content to the **former version** of this document: Jesus Molina (Fujitsu), Hamed Soroush (Real-Time Innovations), JP LeBlanc (Lynx Software Technologies), Andrew Ginter (Waterfall Security Solutions), Harsha Banavara (Schneider Electric), Shrinath Eswarahally (Infineon Technologies), Kaveri Raman (AT&T), Andrew King (University of Pennsylvania), Qinqing (Christine) Zhang (Johns Hopkins University), Peter MacKay (GE Wurldtech), Brian Witten (Symantec)

Contributors: The following persons have contributed valuable ideas and feedback that significantly improve the content and quality of this document: Slava Zolotnikov (Kaspersky), Brad Miller (GE), Michael Jochem (Bosch), Jeff Caldwell (Belden), Timothy Hahn (IBM), Anish Karmarkar (Oracle), David Welsh (Microsoft), David Meltzer (Belden), Jason Garbis (EMC), Kambiz Esmaily (Toshiba), Lancen LaChance (GlobalSign), Marc Blackmer (Cisco), Geoffrey Cooper (Intel), Omer Schneider (CyberX), Rajeev Shorey (TCS), Rob Lembree (Intel), Shi-wan Lin (Thingswise), Steve Hanna (Infineon Technologies), Yoshiaki Adachi (Hitachi), Suresh K. Damodaran (MITRE), Isaac Dangana (Red Alert Labs), Tom Rutt (Fujitsu), Robert Swanson (Intel), David Wheeler (Intel), Arjmand Samuel (Microsoft) and Michael Mossbarger (ENT Technologies).

Technical Editors: Chuck Buyers (IIC CTO) and Stephen Mellor (IIC CTO emeritus) oversaw the process of organizing the contributions of the above authors and contributors into an integrated document.

INDEX

	Integrity
A	and security19
Assurance18	ITsee Information technology
in privacy22	
in safety20	K
in security19	Key system characteristics
Attack-tree analysis38	and IT/OT convergence24, 26
attestation	and ongoing attention38
definition76	and permeation of trust45
Availability	and trustworthiness22
and security19	assurance18
	definition18
В	
Brownfield27, 51	M
and communication96, 105	Microelectromechanical system140
and endpoints73, 74, 89	The selection of the se
and future140	0
and monitoring110, 112	_
definition26	Operational technology16, 24, 51
	and component builders50
С	OT see Operational technology
Confidentiality	p
and security19	•
and security	Physical unclonable function142
F	Privacy
	definition22
Fault-tree analysis	
Federal Trade Commission22	R
FTCsee Federal Trade Commission	Reliability
	definition21
G	Risk
Greenfield51, 111, 146	definition18
and communication105	managing30
and future140	
and monitoring110, 112	S
definition27	Safety
	definition20
I	Security
Industrial Internet	definition19
Reference Architecture11	
Industry Internet of Things	Т
Reference Architecture8	The Industrial Internet of Things
Vocabulary14, 167	Connectivity Framework (IICF)94
Industry IoT Consortium11	Trustworthiness
Information technology10, 24, 51	and component builders48
and component builders50	and component builders48

and functional view	64	definition	23
and IT/OT convergence	16	management considerations	40
and key system characteristics	18	of endpoints	69
and operational user	47		
and permeation of trust	42	of technical components	49
and system lifecycle	44, 45	·	